

blinkit

India's Last Minute app

Outlet Location Type

All

Outlet Size

All

Item Type

All

\$1M

TOTAL SALES



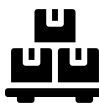
\$141

AVG SALES



8523

NO OF ITEMS



3.9

AVG OF RATINGS



Total Sales

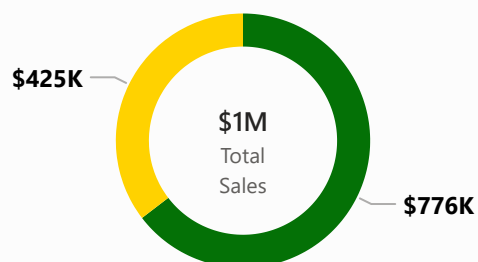
Avg Sales

No of items

Avg of rating

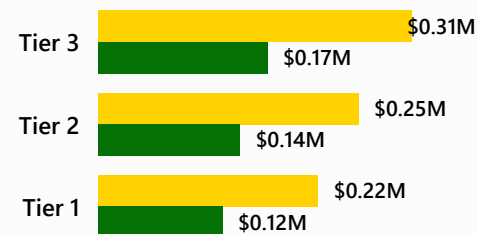
FAT CONTENT

Low Fat Regular

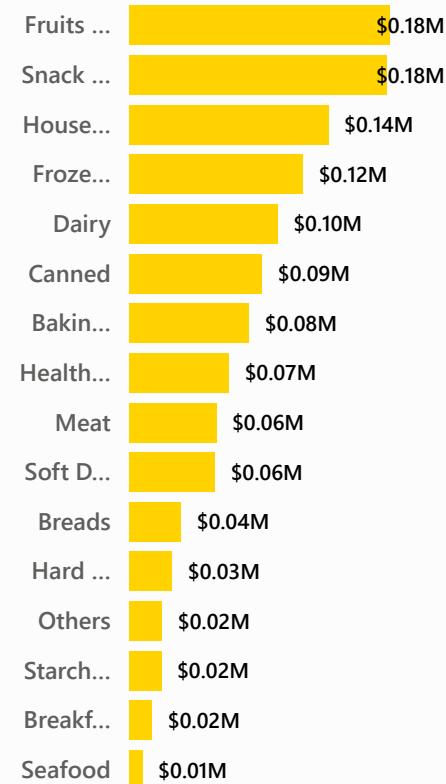


FAT CONTENT BY OUTLET

Low Fat Regular

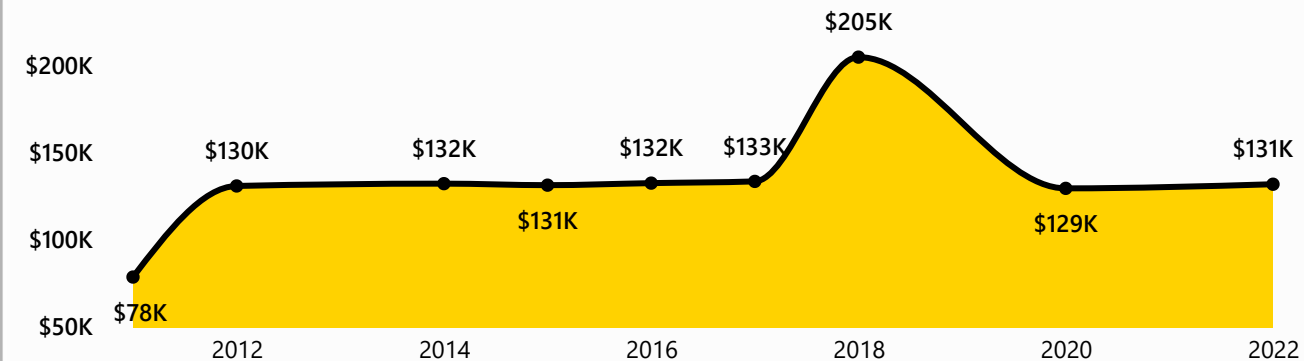


ITEM TYPE



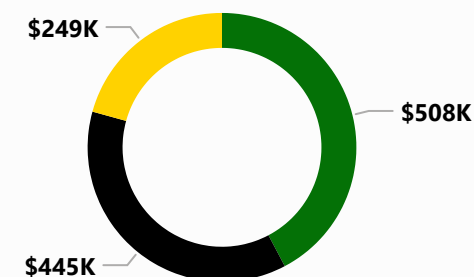
OUTLET ESTABLISHMENT

\$250K

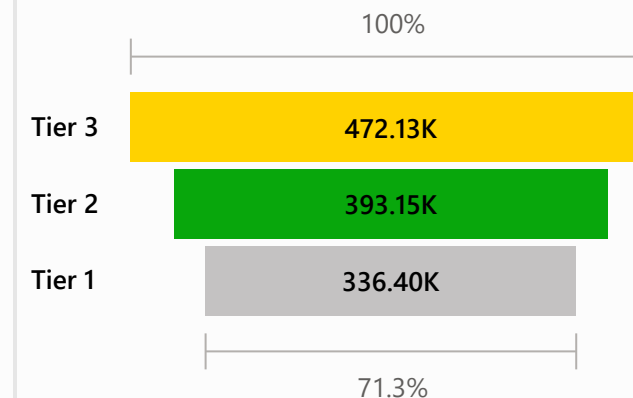


OUTLET SIZE

Medium Small High



OUTLET LOCATION



OUTLET TYPE

Outlet Type	Total Sales	No of items	Avg Sales	Avg of rating	Item Visibility
Supermarket Type1	\$788K	5577	\$141	4	338.65
Grocery Store	\$152K	1083	\$140	4	113.57
Supermarket Type2	\$131K	928	\$142	4	56.62
Supermarket Type3	\$131K	935	\$140	4	54.80