

9648

Total Transaction

899.90M

Sum of Total Sales

4.08K

Sum of Operating Mar...

332.13M

Sum of Operating Profit

436.25K

Sum of Price per Unit

45.22

Average of Price per Unit

Product

Men's
Apparel

Men's
Athletic
Footwear

Men's
Street
Footwear

Year

2020

2021

Region

Midwest

Northeast

South

Southeast

Quarter

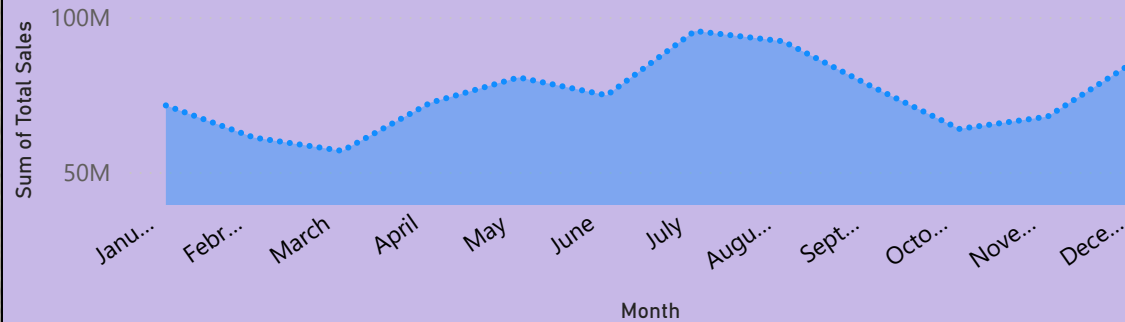
Qtr
1

Qtr
3

Qtr
2

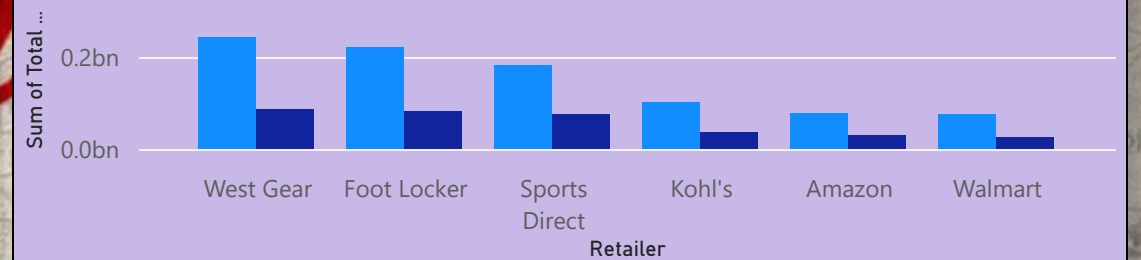
Qtr
4

Sum of Total Sales by Month

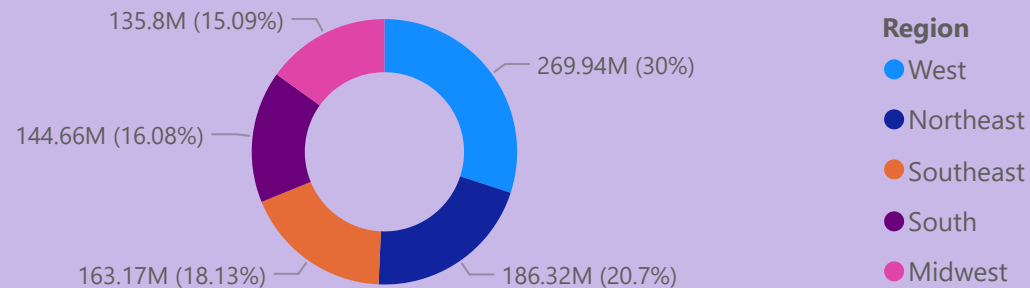


Sum of Total Sales and Sum of Operating Profit by Retailer

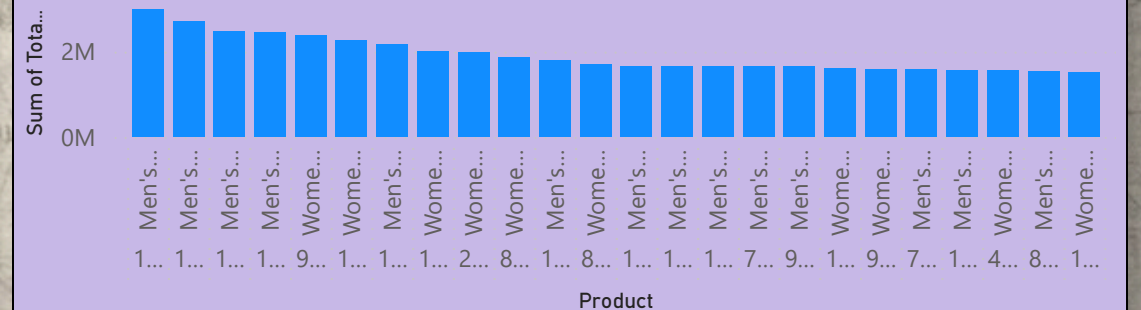
Sum of Total Sales Sum of Operating Profit



Sum of Total Sales by Region



Sum of Total Sales by Operating Profit and Product



Sum of Operating Profit by Product

