

# Sustainable Food Impact and Health Trends in India

## Gender

- ☐ Female
- ☐ Male
- ☐ Non-Binary

## Region

- ☐ Central
- ☐ East
- ☐ North
- ☐ South
- ☐ West

## Diet\_Ty...

- ☐ Non-Veget...
- ☐ Vegan
- ☐ Vegetarian

## Spice\_L...

- ☐ High
- ☐ Low
- ☐ Medium

29.28

Average of BMI

2.36K

Average of Daily\_Calorie\_Intake

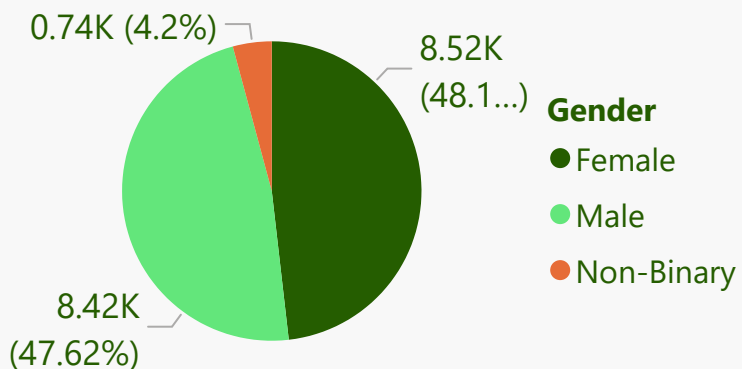
50.71

Average of Health\_Score

17.69K

Count of Person\_ID

### Gender Distribution of Respondents

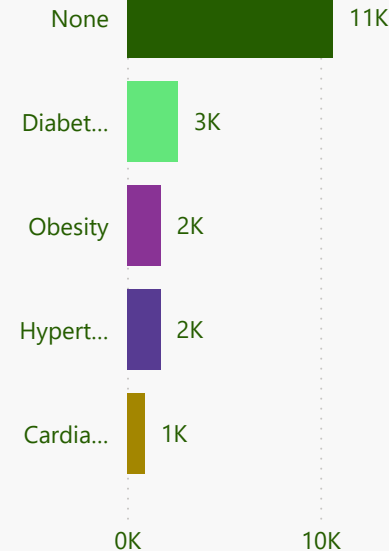


### Calorie Intake vs Health Score

Health\_Impact ● Negative ● Neutral ● Positive

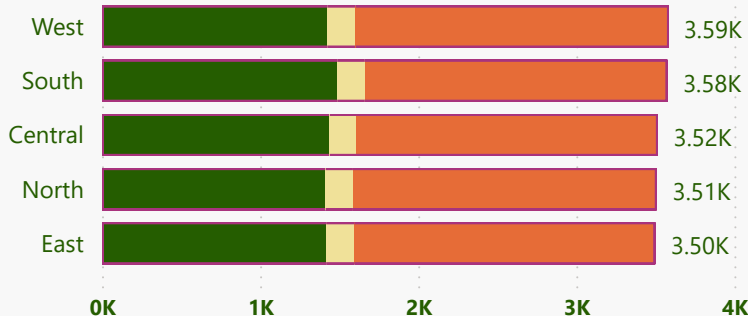


### Prevalence of Common Diseases



### Diet Preference by Region

Diet\_Type ● Non-Vegetarian ● Vegan ● Vegetarian



### Cuisine Preference Among Respondents

Primary\_Cuisine

