

984.87M

Revenue

2M

Sales Qty

year

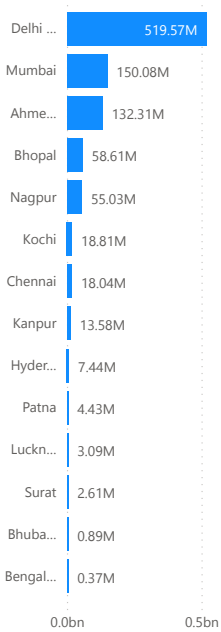
2017	2018	2019	2020
------	------	------	------

cy\_date

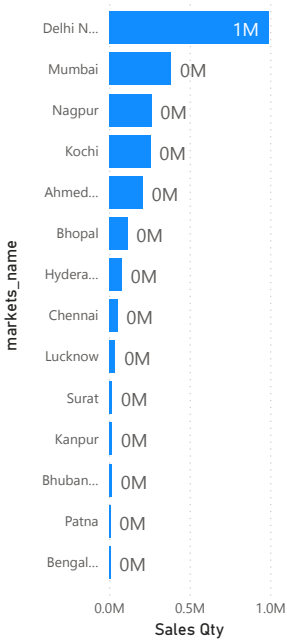
Jun 17	Jul 17	Aug 17	Sep 17	Oct 17	Nov 17	Dec 17	Jan 18	Feb 18	Mar 18
--------	--------	--------	--------	--------	--------	--------	--------	--------	--------



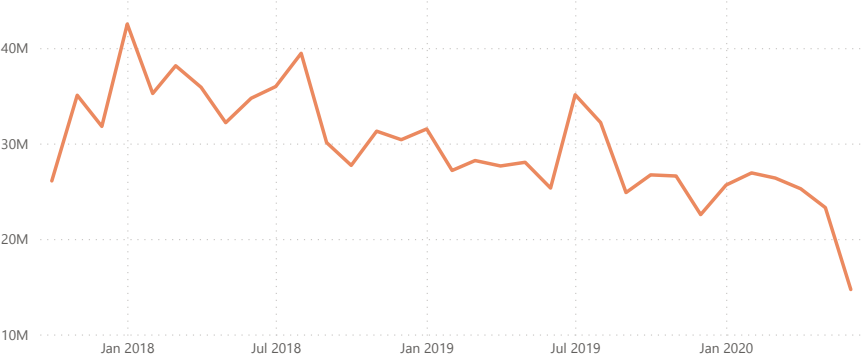
Revenue by Region



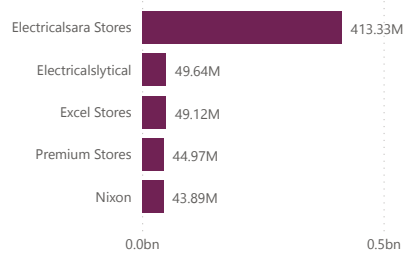
Sales Qty by Region



Revenue Trend



Top 5 Customers



Top 5 Products

