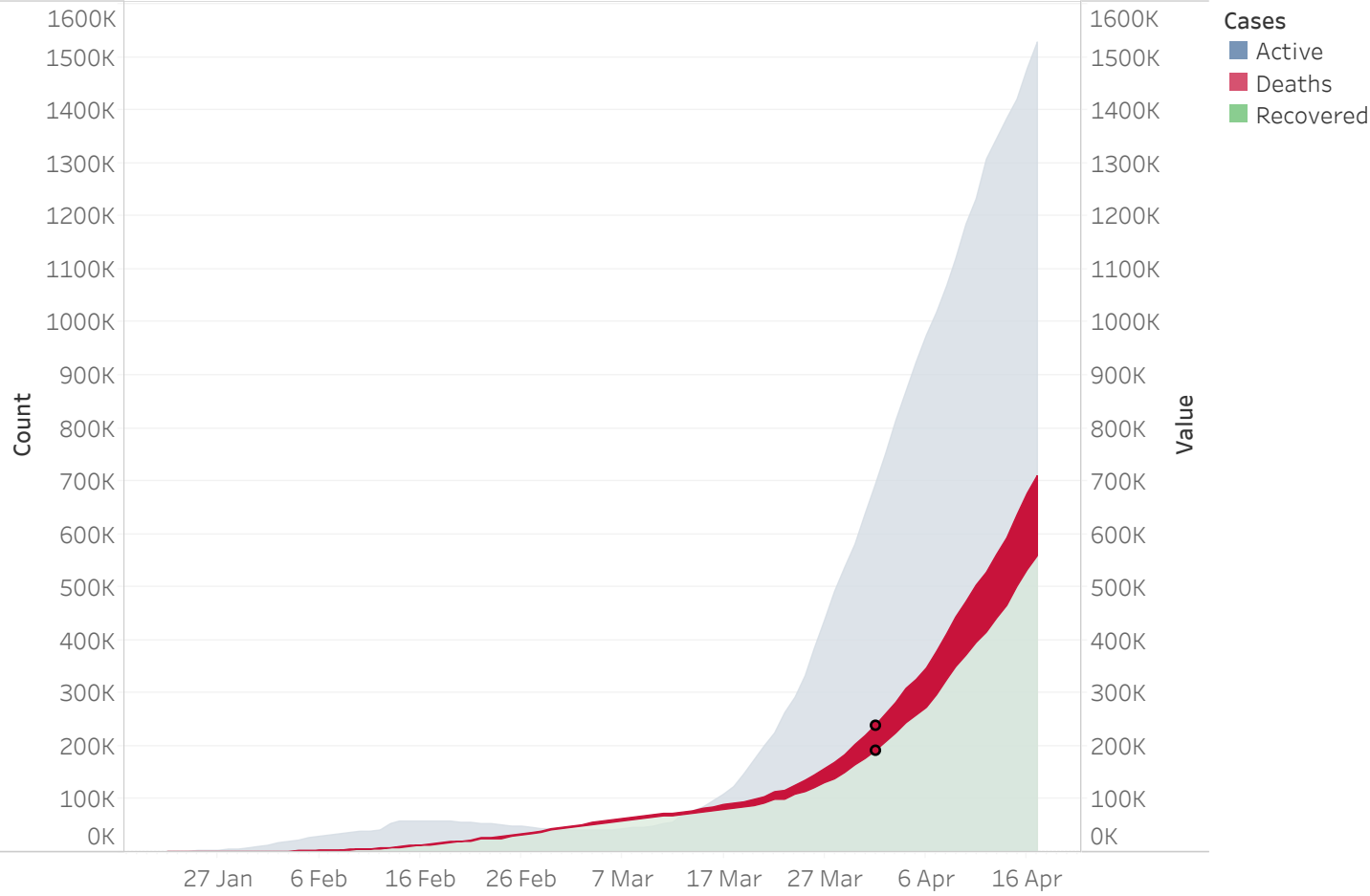


of Active Cases

1,528,501

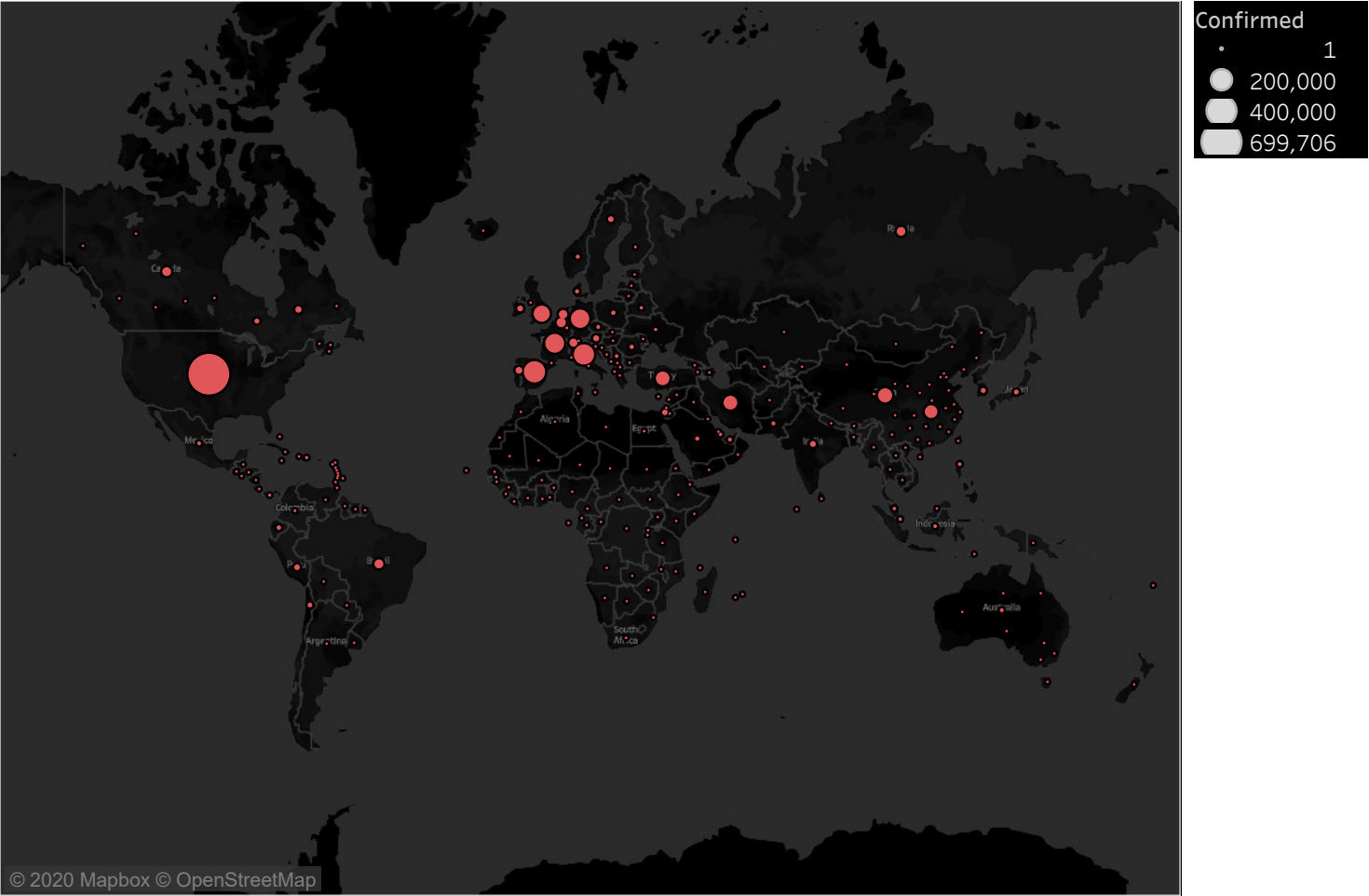
Sum of
Active. The
data is
filtered on
Date
(MDY),
which
keeps 17
April 2020.

Cases over time



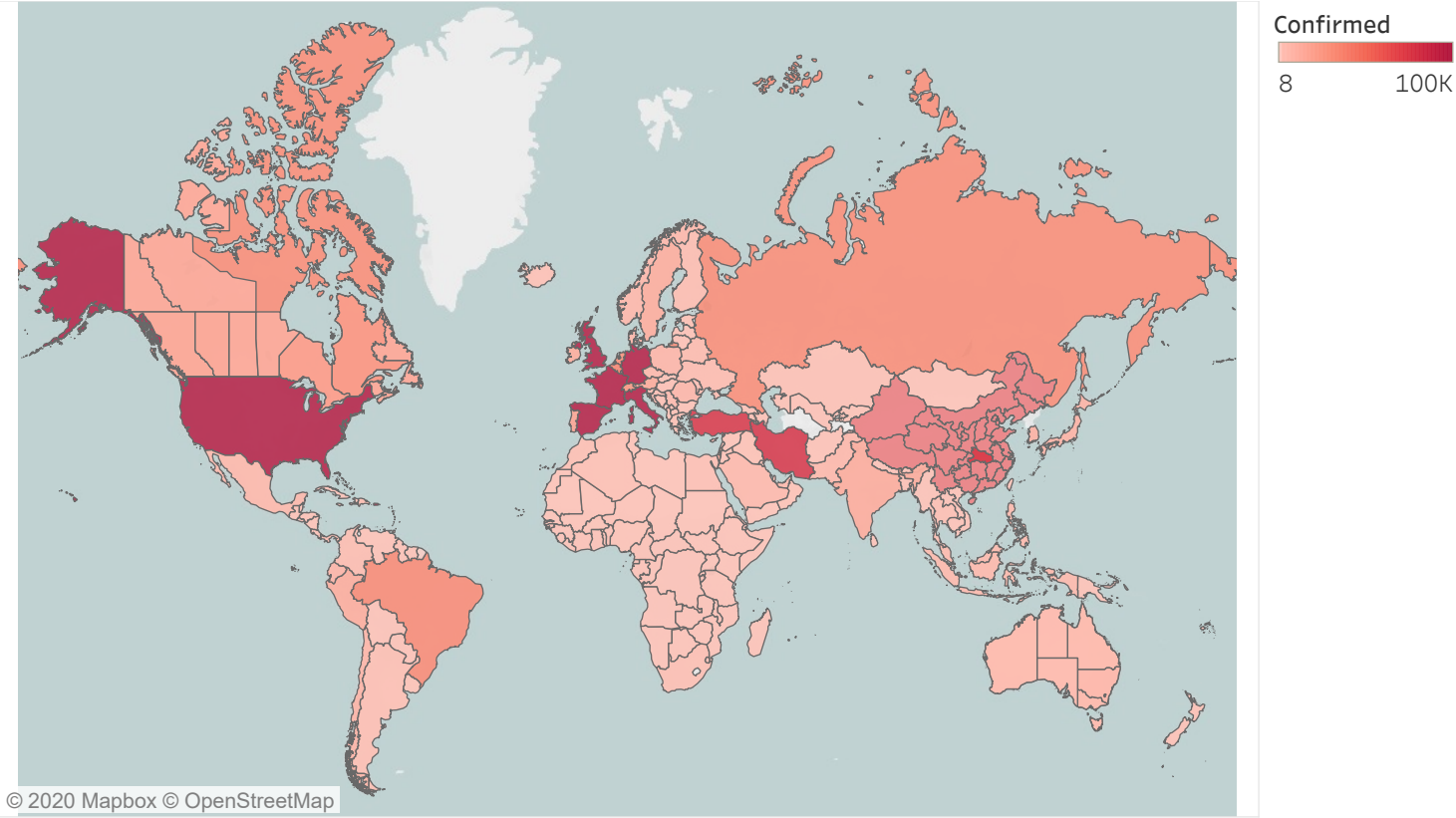
The plots of Active, Active, Deaths and Recovered for Date Day. Colour shows details about Active, Deaths and Recovered.

Spread across the World



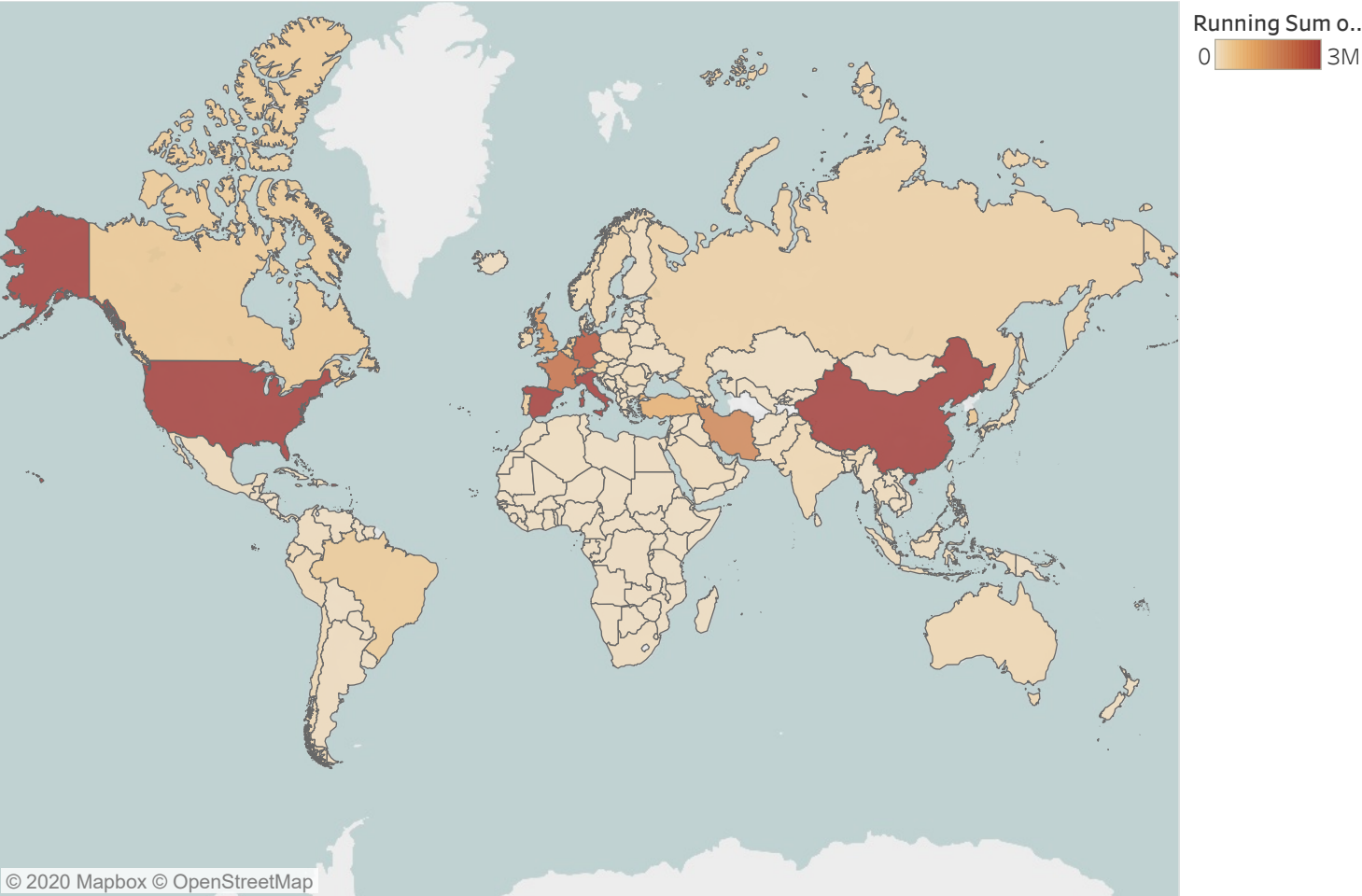
Map based on Longitude (generated) and Longitude (generated) and Latitude (generated). Size shows sum of Confirmed. Details are shown for Country/Region. For pane Longitude (generated) (2): Details are shown for Country/Region and Province/State. The data is filtered on Date (MDY), which keeps 17 April 2020.

Spread across the World



As on April 17, 2020

Spread over Time - 17 April 2020



Map based on Longitude (generated) and Latitude (generated). Colour shows Running Sum of Confirmed. Details are shown for Country/Region.

Calculations

Day of ..	Active	Confirmed	Deaths	Recovered	New Cases	Deaths/100 C..	Deaths/100 R..	Recovered/10..
22 Jan..	510	555	17	28		3.06	60.71	5.05
23 Jan..	606	654	18	30	99	2.75	60.00	4.59
24 Jan..	879	941	26	36	287	2.76	72.22	3.83
25 Jan..	1,353	1,434	42	39	493	2.93	107.69	2.72
26 Jan..	2,010	2,118	56	52	684	2.64	107.69	2.46
27 Jan..	2,784	2,927	82	61	809	2.80	134.43	2.08
28 Jan..	5,340	5,578	131	107	2,651	2.35	122.43	1.92
29 Jan..	5,907	6,166	133	126	588	2.16	105.56	2.04
30 Jan..	7,920	8,234	171	143	2,068	2.08	119.58	1.74
31 Jan..	9,492	9,927	213	222	1,693	2.15	95.95	2.24
1 Febru..	11,495	12,038	259	284	2,111	2.15	91.20	2.36
2 Febru..	15,953	16,787	362	472	4,749	2.16	76.69	2.81
3 Febru..	18,832	19,881	426	623	3,094	2.14	68.38	3.13
4 Febru..	22,548	23,892	492	852	4,011	2.06	57.75	3.57
5 Febru..	25,947	27,635	564	1,124	3,743	2.04	50.18	4.07
6 Febru..	28,673	30,794	634	1,487	3,159	2.06	42.64	4.83
7 Febru..	31,600	34,330	719	2,011	3,536	2.09	35.75	5.86
8 Febru..	33,637	37,059	806	2,616	2,729	2.17	30.81	7.06
9 Febru..	35,936	40,086	906	3,244	3,027	2.26	27.93	8.09
10 Febr..	37,668	42,627	1,013	3,946	2,541	2.38	25.67	9.26
11 Febr..	38,871	44,667	1,113	4,683	2,040	2.49	23.77	10.48
12 Febr..	40,287	46,554	1,118	5,149	1,887	2.40	21.71	11.06
13 Febr..	52,528	60,193	1,371	6,294	13,639	2.28	21.78	10.46
14 Febr..	57,087	66,667	1,523	8,057	6,474	2.28	18.90	12.09
15 Febr..	57,685	68,745	1,666	9,394	2,078	2.42	17.73	13.66
16 Febr..	58,235	70,869	1,770	10,864	2,124	2.50	16.29	15.33
17 Febr..	58,354	72,804	1,868	12,582	1,935	2.57	14.85	17.28
18 Febr..	58,236	74,594	2,007	14,351	1,790	2.69	13.99	19.24
19 Febr..	56,777	75,018	2,122	16,119	424	2.83	13.16	21.49
20 Febr..	55,143	75,563	2,245	18,175	545	2.97	12.35	24.05
21 Febr..	55,050	76,185	2,249	18,886	622	2.95	11.91	24.79
22 Febr..	52,600	77,938	2,456	22,882	1,753	3.15	10.73	29.36
23 Febr..	52,410	78,267	2,466	23,391	329	3.15	10.54	29.89
24 Febr..	51,020	78,870	2,626	25,224	603	3.33	10.41	31.98
25 Febr..	49,108	79,715	2,705	27,902	845	3.39	9.69	35.00
26 Febr..	47,546	80,683	2,766	30,371	968	3.43	9.11	37.64
27 Febr..	45,970	82,041	2,810	33,261	1,358	3.43	8.45	40.54

Active, Confirmed, Deaths, Recovered, New Cases, Deaths/100 Cases, Deaths/100 Recovered and Recovered/100 Cases broken down by Date Day.

Calculations

Day of ..	Active	Confirmed	Deaths	Recovered	New Cases	Deaths/100 C..	Deaths/100 R..	Recovered/10..
28 Febr..	43,846	83,407	2,866	36,695	1,366	3.44	7.81	44.00
29 Febr..	42,605	85,306	2,935	39,766	1,899	3.44	7.38	46.62
1 Marc..	41,974	87,664	2,990	42,700	2,358	3.41	7.00	48.71
2 Marc..	40,936	89,601	3,079	45,586	1,937	3.44	6.75	50.88
3 Marc..	40,768	92,134	3,154	48,212	2,533	3.42	6.54	52.33
4 Marc..	40,012	94,414	3,248	51,154	2,280	3.44	6.35	54.18
5 Marc..	40,058	97,180	3,342	53,780	2,766	3.44	6.21	55.34
6 Marc..	41,822	101,095	3,454	55,819	3,915	3.42	6.19	55.21
7 Marc..	43,279	105,141	3,552	58,310	4,046	3.38	6.09	55.46
8 Marc..	44,673	109,115	3,796	60,646	3,974	3.48	6.26	55.58
9 Marc..	46,456	112,884	3,982	62,446	3,769	3.53	6.38	55.32
10 Mar..	49,302	117,914	4,256	64,356	5,030	3.61	6.61	54.58
11 Mar..	53,891	125,169	4,608	66,670	7,255	3.68	6.91	53.26
12 Mar..	54,942	127,646	4,713	67,991	2,477	3.69	6.93	53.27
13 Mar..	69,182	144,497	5,397	69,918	16,851	3.74	7.72	48.39
14 Mar..	77,290	155,393	5,812	72,291	10,896	3.74	8.04	46.52
15 Mar..	84,612	166,746	6,433	75,701	11,353	3.86	8.50	45.40
16 Mar..	95,993	180,866	7,119	77,754	14,120	3.94	9.16	42.99
17 Mar..	107,984	196,388	7,898	80,506	15,522	4.02	9.81	40.99
18 Mar..	122,396	214,100	8,726	82,978	17,712	4.08	10.52	38.76
19 Mar..	147,348	241,849	9,860	84,641	27,749	4.08	11.65	35.00
20 Mar..	173,108	271,486	11,292	87,086	29,637	4.16	12.97	32.08
21 Mar..	199,463	303,785	12,965	91,357	32,299	4.27	14.19	30.07
22 Mar..	224,022	336,228	14,642	97,564	32,443	4.35	15.01	29.02
23 Mar..	262,994	377,506	16,496	98,016	41,278	4.37	16.83	25.96
24 Mar..	291,137	417,316	18,614	107,565	39,810	4.46	17.30	25.78
25 Mar..	332,741	466,928	21,170	113,017	49,612	4.53	18.73	24.20
26 Mar..	383,538	528,866	23,959	121,369	61,938	4.53	19.74	22.95
27 Mar..	435,317	592,566	27,187	130,062	63,700	4.59	20.90	21.95
28 Mar..	490,973	659,966	30,641	138,352	67,400	4.64	22.15	20.96
29 Mar..	537,486	719,413	33,914	148,013	59,447	4.71	22.91	20.57
30 Mar..	580,594	781,662	37,571	163,497	62,249	4.81	22.98	20.92
31 Mar..	638,825	856,760	42,096	175,839	75,098	4.91	23.94	20.52
1 April ..	693,455	931,871	47,166	191,250	75,111	5.06	24.66	20.52
2 April ..	751,852	1,012,730	52,969	207,909	80,859	5.23	25.48	20.53
3 April ..	813,406	1,095,181	58,773	223,002	82,451	5.37	26.36	20.36
4 April ..	867,779	1,175,324	64,592	242,953	80,143	5.50	26.59	20.67

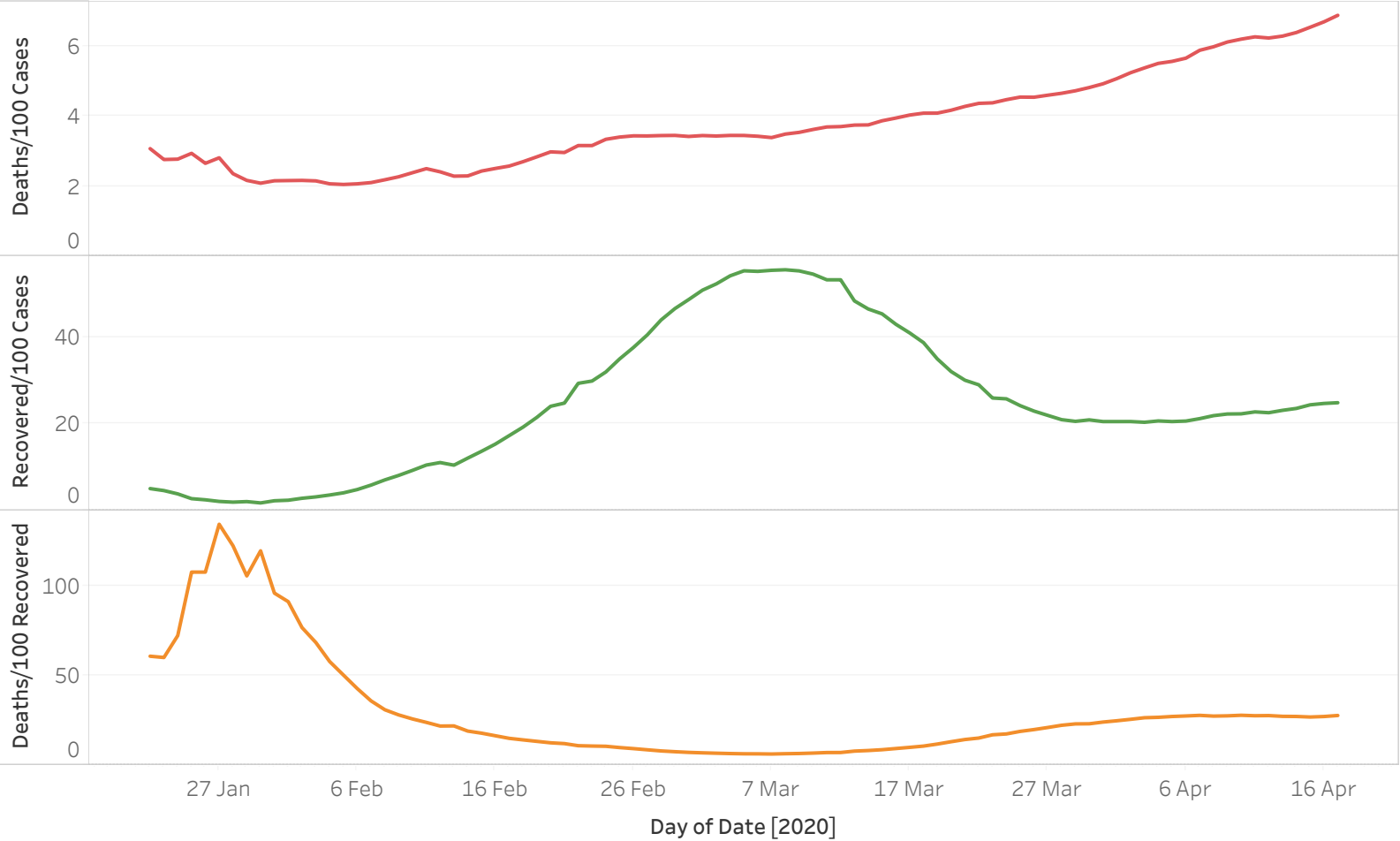
Active, Confirmed, Deaths, Recovered, New Cases, Deaths/100 Cases, Deaths/100 Recovered and Recovered/100 Cases broken down by Date Day.

Calculations

Day of ..	Active	Confirmed	Deaths	Recovered	New Cases	Deaths/100 C..	Deaths/100 R..	Recovered/10..
5 April ..	923,280	1,249,018	69,360	256,378	73,694	5.55	27.05	20.53
6 April ..	973,557	1,320,745	74,551	272,637	71,727	5.64	27.34	20.64
7 April ..	1,016,967	1,394,458	81,851	295,640	73,713	5.87	27.69	21.20
8 April ..	1,067,259	1,479,466	88,324	323,883	85,008	5.97	27.27	21.89
9 April ..	1,119,569	1,563,199	95,441	348,189	83,733	6.11	27.41	22.27
10 Apri..	1,184,664	1,656,790	102,511	369,615	93,591	6.19	27.73	22.31
11 Apri..	1,231,532	1,734,914	108,488	394,894	78,124	6.25	27.47	22.76
12 Apri..	1,305,937	1,833,985	114,076	413,972	99,071	6.22	27.56	22.57
13 Apri..	1,344,363	1,904,102	119,469	440,270	70,117	6.27	27.14	23.12
14 Apri..	1,384,081	1,975,455	125,970	465,404	71,353	6.38	27.07	23.56
15 Apri..	1,419,749	2,055,318	134,163	501,406	79,863	6.53	26.76	24.40
16 Apri..	1,476,366	2,151,910	143,787	531,757	96,592	6.68	27.04	24.71
17 Apri..	1,528,501	2,239,454	153,807	557,146	87,544	6.87	27.61	24.88

Active, Confirmed, Deaths, Recovered, New Cases, Deaths/100 Cases, Deaths/100 Recovered and Recovered/100 Cases broken down by Date Day.

Trends in Deaths



The trends of Deaths/100 Cases, Recovered/100 Cases and Deaths/100 Recovered for Date Day.

New Cases Trend



The trend of New Cases for Date Day.

Calculations_2

Countr..	Confirmed	Deaths	Recovered	Active	Deaths/100 Cases	Deaths/100 Rec..	Recovered/100 ..	Population (202..	Cases/Million
Afghan..	906	30	99	777	3.31	30.30	10.93	38,728,504	23.39
Albania	539	26	283	230	4.82	9.19	52.50	2,878,471	187.25
Algeria	2,418	364	846	1,208	15.05	43.03	34.99	43,672,620	55.37
Andorra	696	35	191	470	5.03	18.32	27.44	77,238	9,011.11
Angola	19	2	5	12	10.53	40.00	26.32	32,627,944	0.58
Antigu..	23	3	3	17	13.04	100.00	13.04	97,751	235.29
Argent..	2,669	123	666	1,880	4.61	18.47	24.95	45,104,437	59.17
Armenia	1,201	19	402	780	1.58	4.73	33.47	2,962,046	405.46
Austral..	6,522	66	3,808	2,648	1.01	1.73	58.39	203,474,528	32.05
Austria	14,595	431	9,704	4,460	2.95	4.44	66.49	8,995,181	1,622.54
Azerba..	1,340	15	528	797	1.12	2.84	39.40	10,119,058	132.42
Baham..	54	9	6	39	16.67	150.00	11.11	392,416	137.61
Bahrain	1,740	7	725	1,008	0.40	0.97	41.67	1,687,654	1,031.02
Bangla..	1,838	75	58	1,705	4.08	129.31	3.16	164,327,299	11.18
Barbad..	75	5	15	55	6.67	33.33	20.00	287,299	261.05
Belarus	4,779	42	342	4,395	0.88	12.28	7.16	9,449,991	505.71
Belgium	36,138	5,163	7,961	23,014	14.29	64.85	22.03	11,578,652	3,121.09
Belize	18	2	0	16	11.11		0.00	396,001	45.45
Benin	35	1	18	16	2.86	5.56	51.43	12,050,124	2.90
Bhutan	5	0	2	3	0.00	0.00	40.00	769,728	6.50
Bolivia	465	31	26	408	6.67	119.23	5.59	11,637,548	39.96
Bosnia ..	1,214	46	320	848	3.79	14.38	26.36	3,285,139	369.54
Botsw..	15	1	0	14	6.67		0.00	2,340,869	6.41
Brazil	33,682	2,141	14,026	17,515	6.36	15.26	41.64	212,228,418	158.71
Brunei	136	1	112	23	0.74	0.89	82.35	436,555	311.53
Bulgaria	846	41	141	664	4.85	29.08	16.67	6,959,479	121.56
Burkin..	557	35	294	228	6.28	11.90	52.78	20,770,940	26.82
Burma	88	4	5	79	4.55	80.00	5.68		
Burundi	5	1	0	4	20.00		0.00	11,808,515	0.42
Cabo V..	56	1	1	54	1.79	100.00	1.79	554,651	100.96
Cambo..	122	0	98	24	0.00	0.00	80.33	16,667,391	7.32
Camer..	996	22	164	810	2.21	13.41	16.47	26,394,308	37.74
Canada	32,801	1,355	0	31,446	4.13		0.00	452,032,212	72.56
Central..	12	0	4	8	0.00	0.00	33.33	4,810,878	2.49
Chad	27	0	5	22	0.00	0.00	18.52	16,316,681	1.65
Chile	9,252	116	3,621	5,515	1.25	3.20	39.14	19,080,117	484.90

Active, Cases/Million, Confirmed, Deaths, Deaths/100 Cases, Deaths/100 Recovered, Population (2020), Recovered and Recovered/100 Cases broken down by Country/Region. The data is filtered on Date (MDY), which keeps 17 April 2020.

Calculations_2

Countr..	Confirmed	Deaths	Recovered	Active	Deaths/100 Cases	Deaths/100 Rec..	Recovered/100 ..	Population (202..	Cases/Million
China	83,760	4,636	77,552	1,572	5.53	5.98	92.59	47,457,839,418	1.76
Colomb..	3,439	153	634	2,652	4.45	24.13	18.44	50,762,992	67.75
Congo (..	143	6	11	126	4.20	54.55	7.69		
Congo (..	287	23	25	239	8.01	92.00	8.71		
Costa ..	649	4	88	557	0.62	4.55	13.56	5,083,875	127.66
Cote d'..	688	6	193	489	0.87	3.11	28.05		
Croatia	1,814	36	600	1,178	1.98	6.00	33.08	4,110,626	441.30
Cuba	923	31	192	700	3.36	16.15	20.80	11,328,101	81.48
Cyprus	750	12	77	661	1.60	15.58	10.27	1,205,433	622.18
Czechia	6,549	173	1,174	5,202	2.64	14.74	17.93		
Denma..	7,268	336	3,571	3,361	4.62	9.41	49.13	17,363,325	418.58
Djibouti	732	2	76	654	0.27	2.63	10.38	984,792	743.30
Domini..	16	0	8	8	0.00	0.00	50.00	71,947	222.39
Domini..	4,126	200	268	3,658	4.85	74.63	6.50	10,823,900	381.19
Ecuador	8,450	421	838	7,191	4.98	50.24	9.92	17,583,132	480.57
Egypt	2,844	205	646	1,993	7.21	31.73	22.71	101,898,587	27.91
El Salv..	177	7	38	132	3.95	18.42	21.47	6,479,074	27.32
Equato..	79	0	4	75	0.00	0.00	5.06	1,392,190	56.75
Eritrea	35	0	0	35	0.00		0.00	3,535,481	9.90
Estonia	1,459	38	145	1,276	2.60	26.21	9.94	1,326,343	1,100.02
Eswatini	16	1	8	7	6.25	12.50	50.00	1,157,510	13.82
Ethiopia	96	3	15	78	3.13	20.00	15.63	114,310,670	0.84
Fiji	17	0	0	17	0.00		0.00	895,021	18.99
Finland	3,489	82	1,700	1,707	2.35	4.82	48.72	5,538,861	629.91
France	149,130	18,703	35,006	95,421	12.54	53.43	23.47	717,664,937	207.80
Gabon	108	1	7	100	0.93	14.29	6.48	2,213,729	48.79
Gambia	9	1	2	6	11.11	50.00	22.22	2,400,966	3.75
Georgia	370	3	79	288	0.81	3.80	21.35	3,990,806	92.71
Germa..	141,397	4,352	83,114	53,931	3.08	5.24	58.78	83,725,843	1,688.81
Ghana	641	8	83	550	1.25	9.64	12.95	30,925,720	20.73
Greece	2,224	108	269	1,847	4.86	40.15	12.10	10,433,868	213.15
Grenada	14	0	6	8	0.00	0.00	42.86	112,410	124.54
Guate..	214	7	21	186	3.27	33.33	9.81	17,840,807	11.99
Guinea	477	3	59	415	0.63	5.08	12.37	13,050,617	36.55
Guinea..	43	0	0	43	0.00		0.00	1,957,368	21.97
Guyana	63	6	9	48	9.52	66.67	14.29	785,725	80.18

Active, Cases/Million, Confirmed, Deaths, Deaths/100 Cases, Deaths/100 Recovered, Population (2020), Recovered and Recovered/100 Cases broken down by Country/Region. The data is filtered on Date (MDY), which keeps 17 April 2020.

Calculations_2

Countr..	Confirmed	Deaths	Recovered	Active	Deaths/100 Cases	Deaths/100 Rec..	Recovered/100 ..	Population (202..	Cases/Million
Haiti	43	3	0	40	6.98		0.00	11,371,676	3.78
Holy See	8	0	2	6	0.00	0.00	25.00	801	9,987.52
Hondur..	442	41	10	391	9.28	410.00	2.26	9,869,307	44.79
Hungary	1,763	156	207	1,400	8.85	75.36	11.74	9,665,593	182.40
Iceland	1,754	9	1,224	521	0.51	0.74	69.78	340,759	5,147.33
India	14,352	486	2,041	11,825	3.39	23.81	14.22	1,377,011,281	10.42
Indone..	5,923	520	607	4,796	8.78	85.67	10.25	272,884,327	21.71
Iran	79,494	4,958	54,064	20,472	6.24	9.17	68.01	83,753,963	949.14
Iraq	1,482	81	906	495	5.47	8.94	61.13	40,016,794	37.03
Ireland	13,980	530	77	13,373	3.79	688.31	0.55	4,925,576	2,838.25
Israel	12,982	151	3,126	9,705	1.16	4.83	24.08	8,625,224	1,505.12
Italy	172,434	22,745	42,727	106,962	13.19	53.23	24.78	60,480,876	2,851.05
Jamaica	143	5	25	113	3.50	20.00	17.48	2,958,356	48.34
Japan	9,787	190	935	8,662	1.94	20.32	9.55	126,559,084	77.33
Jordan	407	7	265	135	1.72	2.64	65.11	10,180,783	39.98
Kazakh..	1,546	17	347	1,182	1.10	4.90	22.45	18,726,887	82.56
Kenya	246	11	53	182	4.47	20.75	21.54	53,501,654	4.60
Kosovo	480	12	84	384	2.50	14.29	17.50		
Kuwait	1,658	5	258	1,395	0.30	1.94	15.56	4,256,459	389.53
Kyrgyz..	489	5	114	370	1.02	4.39	23.31	6,500,038	75.23
Laos	19	0	2	17	0.00	0.00	10.53	7,251,987	2.62
Latvia	682	5	88	589	0.73	5.68	12.90	1,890,558	360.74
Lebanon	668	21	86	561	3.14	24.42	12.87	6,831,944	97.78
Liberia	76	7	7	62	9.21	100.00	9.21	5,030,515	15.11
Libya	49	1	11	37	2.04	9.09	22.45	6,850,478	7.15
Liechte..	79	1	55	23	1.27	1.82	69.62	38,104	2,073.27
Lithua..	1,149	33	210	906	2.87	15.71	18.28	2,730,171	420.85
Luxem..	3,480	72	579	2,829	2.07	12.44	16.64	623,694	5,579.66
Madag..	117	0	33	84	0.00	0.00	28.21	27,527,398	4.25
Malawi	17	2	3	12	11.76	66.67	17.65	19,016,296	0.89
Malays..	5,251	86	2,967	2,198	1.64	2.90	56.50	32,273,812	162.70
Maldiv..	28	0	16	12	0.00	0.00	57.14	538,401	52.01
Mali	171	13	34	124	7.60	38.24	19.88	20,115,681	8.50
Malta	422	3	91	328	0.71	3.30	21.56	441,288	956.29
Maurit..	7	1	2	4	14.29	50.00	28.57	4,621,525	1.51
Mauriti..	324	9	108	207	2.78	8.33	33.33	1,271,312	254.85

Active, Cases/Million, Confirmed, Deaths, Deaths/100 Cases, Deaths/100 Recovered, Population (2020), Recovered and Recovered/100 Cases broken down by Country/Region. The data is filtered on Date (MDY), which keeps 17 April 2020.

Calculations_2

Countr..	Confirmed	Deaths	Recovered	Active	Deaths/100 Cases	Deaths/100 Rec..	Recovered/100 ..	Population (202..	Cases/Million
Mexico	6,297	486	2,125	3,686	7.72	22.87	33.75	128,633,396	48.95
Moldova	2,264	56	276	1,932	2.47	20.29	12.19	4,035,968	560.96
Monaco	94	3	20	71	3.19	15.00	21.28	39,181	2,399.12
Mongol..	31	0	5	26	0.00	0.00	16.13	3,266,454	9.49
Monte..	303	5	55	243	1.65	9.09	18.15	628,049	482.45
Morocco	2,564	135	281	2,148	5.27	48.04	10.96	36,813,543	69.65
Mozam..	34	0	0	34	0.00		0.00	31,052,951	1.09
Namibia	16	0	4	12	0.00	0.00	25.00	2,530,535	6.32
Nepal	30	0	2	28	0.00	0.00	6.67	29,018,745	1.03
Nether..	30,616	3,471	315	26,830	11.34	1,101.90	1.03	68,506,684	446.91
New Ze..	1,409	11	816	582	0.78	1.35	57.91	4,813,630	292.71
Nicara..	9	1	4	4	11.11	25.00	44.44	6,607,074	1.36
Niger	627	18	110	499	2.87	16.36	17.54	23,999,611	26.13
Nigeria	493	17	159	317	3.45	10.69	32.25	204,968,096	2.41
North ..	1,117	49	139	929	4.39	35.25	12.44	2,083,392	536.14
Norway	6,937	161	32	6,744	2.32	503.13	0.46	5,411,938	1,281.80
Oman	1,069	6	176	887	0.56	3.41	16.46	5,076,797	210.57
Pakistan	7,025	135	1,765	5,125	1.92	7.65	25.12	219,922,471	31.94
Panama	4,016	109	98	3,809	2.71	111.22	2.44	4,299,553	934.05
Papua ..	7	0	0	7	0.00		0.00	8,908,748	0.79
Paragu..	199	8	30	161	4.02	26.67	15.08	7,113,088	27.98
Peru	13,489	300	6,541	6,648	2.22	4.59	48.49	32,869,455	410.38
Philipp..	5,878	387	487	5,004	6.58	79.47	8.29	109,256,431	53.80
Poland	8,379	332	866	7,181	3.96	38.34	10.34	37,855,501	221.34
Portugal	19,022	657	519	17,846	3.45	126.59	2.73	10,203,056	1,864.34
Qatar	4,663	7	464	4,192	0.15	1.51	9.95	2,870,123	1,624.67
Romania	8,067	411	1,508	6,148	5.09	27.25	18.69	19,264,824	418.74
Russia	32,008	273	2,590	29,145	0.85	10.54	8.09	145,920,988	219.35
Rwanda	143	0	65	78	0.00	0.00	45.45	12,878,599	11.10
Saint K..	14	0	0	14	0.00		0.00		
Saint L..	15	0	11	4	0.00	0.00	73.33	183,444	81.77
Saint V..	12	0	1	11	0.00	0.00	8.33		
San Ma..	435	39	57	339	8.97	68.42	13.10	33,916	12,825.80
Sao To..	4	0	0	4	0.00		0.00		
Saudi A..	7,142	87	1,049	6,006	1.22	8.29	14.69	34,692,483	205.87
Senegal	342	2	198	142	0.58	1.01	57.89	16,642,341	20.55

Active, Cases/Million, Confirmed, Deaths, Deaths/100 Cases, Deaths/100 Recovered, Population (2020), Recovered and Recovered/100 Cases broken down by Country/Region. The data is filtered on Date (MDY), which keeps 17 April 2020.

Calculations_2

Countr..	Confirmed	Deaths	Recovered	Active	Deaths/100 Cases	Deaths/100 Rec..	Recovered/100 ..	Population (202..	Cases/Million
Serbia	5,690	110	534	5,046	1.93	20.60	9.38	8,744,863	650.67
Seyche..	11	0	5	6	0.00	0.00	45.45	98,214	112.00
Sierra ..	26	0	0	26	0.00		0.00	7,940,215	3.27
Singap..	5,050	11	708	4,331	0.22	1.55	14.02	5,840,243	864.69
Slovakia	1,049	9	175	865	0.86	5.14	16.68	5,459,072	192.16
Slovenia	1,304	66	174	1,064	5.06	37.93	13.34	2,078,877	627.26
Somalia	116	6	2	108	5.17	300.00	1.72	15,790,723	7.35
South ..	2,783	50	903	1,830	1.80	5.54	32.45	59,142,545	47.06
South ..	10,635	230	7,829	2,576	2.16	2.94	73.62	51,259,674	207.47
South ..	4	0	0	4	0.00		0.00	11,164,632	0.36
Spain	190,839	20,002	74,797	96,040	10.48	26.74	39.19	46,750,879	4,082.04
Sri Lan..	244	7	77	160	2.87	9.09	31.56	21,393,728	11.41
Sudan	33	6	4	23	18.18	150.00	12.12	43,615,385	0.76
Surina..	10	1	6	3	10.00	16.67	60.00	585,475	17.08
Sweden	13,216	1,400	550	11,266	10.59	254.55	4.16	10,085,501	1,310.40
Switze..	27,078	1,327	16,400	9,351	4.90	8.09	60.57	8,640,750	3,133.76
Syria	38	2	0	36	5.26		0.00	17,403,304	2.18
Taiwan*	395	6	166	223	1.52	3.61	42.03		
Tanzan..	147	5	11	131	3.40	45.45	7.48	59,340,310	2.48
Thailand	2,700	47	1,689	964	1.74	2.78	62.56	69,762,062	38.70
Timor-..	18	0	0	18	0.00		0.00	1,312,772	13.71
Togo	83	5	48	30	6.02	10.42	57.83	8,234,390	10.08
Trinida..	114	8	20	86	7.02	40.00	17.54	1,398,505	81.52
Tunisia	864	37	43	784	4.28	86.05	4.98	11,791,293	73.27
Turkey	78,546	1,769	8,631	68,146	2.25	20.50	10.99	84,138,381	933.53
Uganda	56	0	20	36	0.00	0.00	35.71	45,403,841	1.23
Ukraine	4,662	125	246	4,291	2.68	50.81	5.28	43,789,407	106.46
United ..	6,302	37	1,188	5,077	0.59	3.11	18.85	9,863,887	638.90
United ..	109,769	14,607	394	94,768	13.31	3,707.36	0.36	745,890,904	147.16
Uruguay	502	9	286	207	1.79	3.15	56.97	3,471,117	144.62
US	699,706	36,773	58,545	604,388	5.26	62.81	8.37		
Uzbeki..	1,405	4	156	1,245	0.28	2.56	11.10	33,360,904	42.12
Venezu..	204	9	111	84	4.41	8.11	54.41	28,453,143	7.17
Vietnam	268	0	198	70	0.00	0.00	73.88	97,145,784	2.76
West B..	402	2	69	331	0.50	2.90	17.16		
Wester..	6	0	0	6	0.00		0.00	593,973	10.10

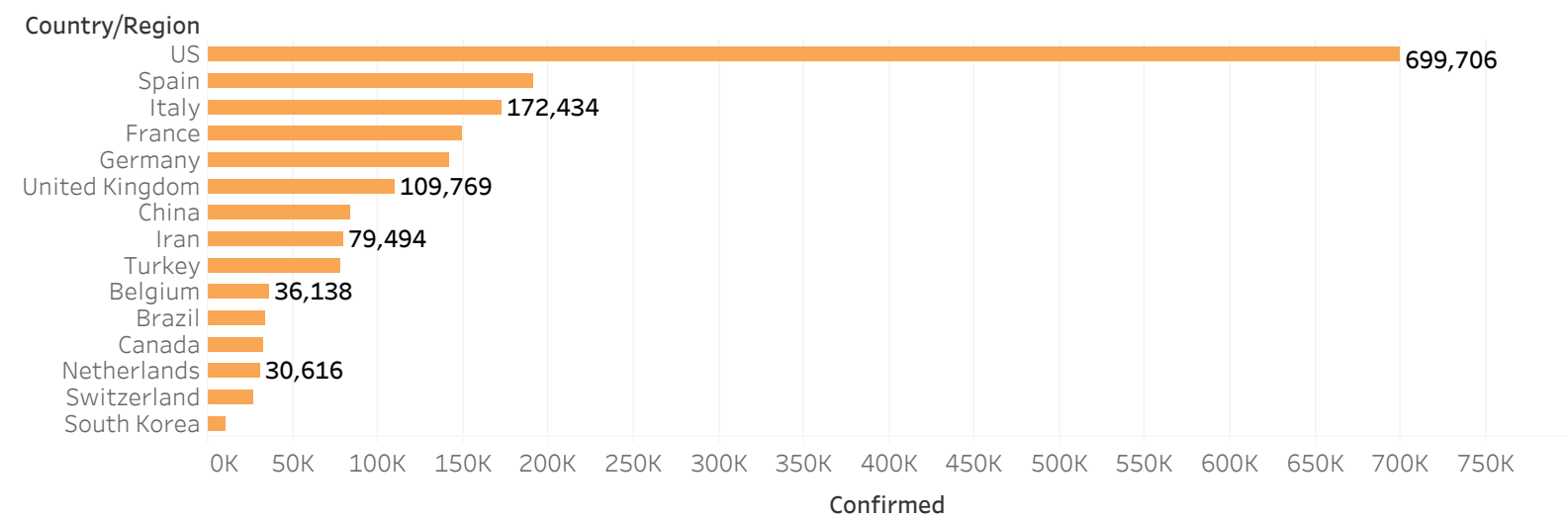
Active, Cases/Million, Confirmed, Deaths, Deaths/100 Cases, Deaths/100 Recovered, Population (2020), Recovered and Recovered/100 Cases broken down by Country/Region. The data is filtered on Date (MDY), which keeps 17 April 2020.

Calculations_2

Countr..	Confirmed	Deaths	Recovered	Active	Deaths/100 Cases	Deaths/100 Rec..	Recovered/100 ..	Population (202..	Cases/Million
Yemen	1	0	0	1	0.00		0.00	29,676,420	0.03
Zambia	52	2	30	20	3.85	6.67	57.69	18,264,906	2.85
Zimbab..	24	3	2	19	12.50	150.00	8.33	14,814,609	1.62

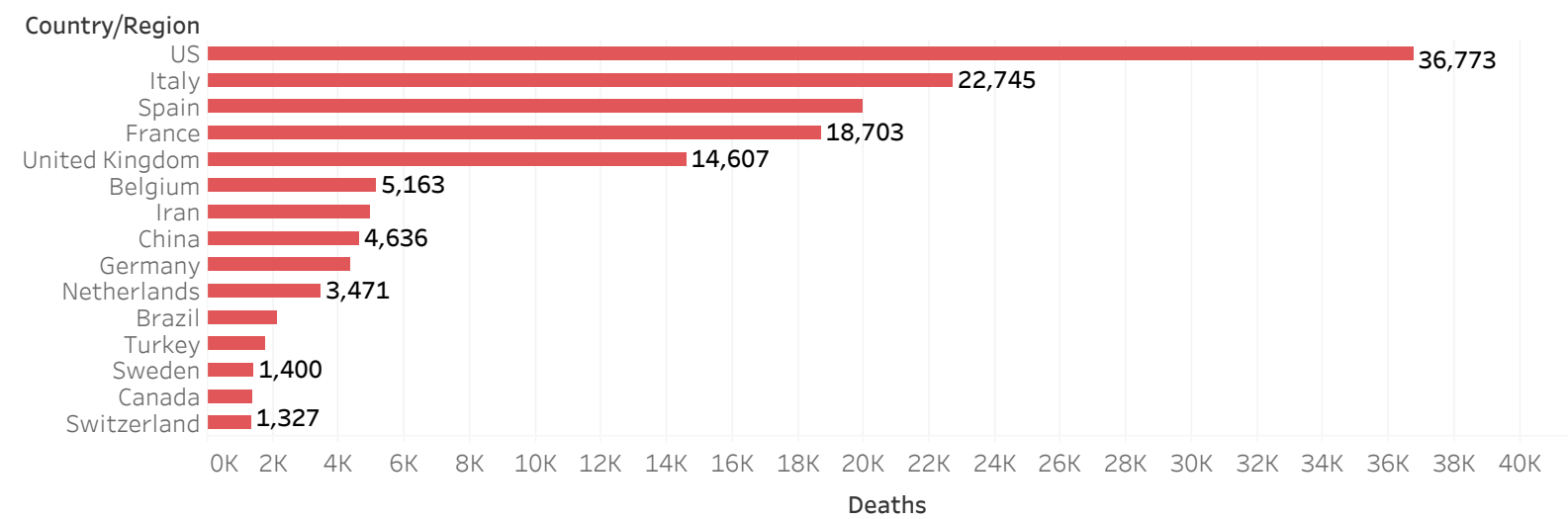
Active, Cases/Million, Confirmed, Deaths, Deaths/100 Cases, Deaths/100 Recovered, Population (2020), Recovered and Recovered/100 Cases broken down by Country/Region. The data is filtered on Date (MDY), which keeps 17 April 2020.

Most Confirmed Cases



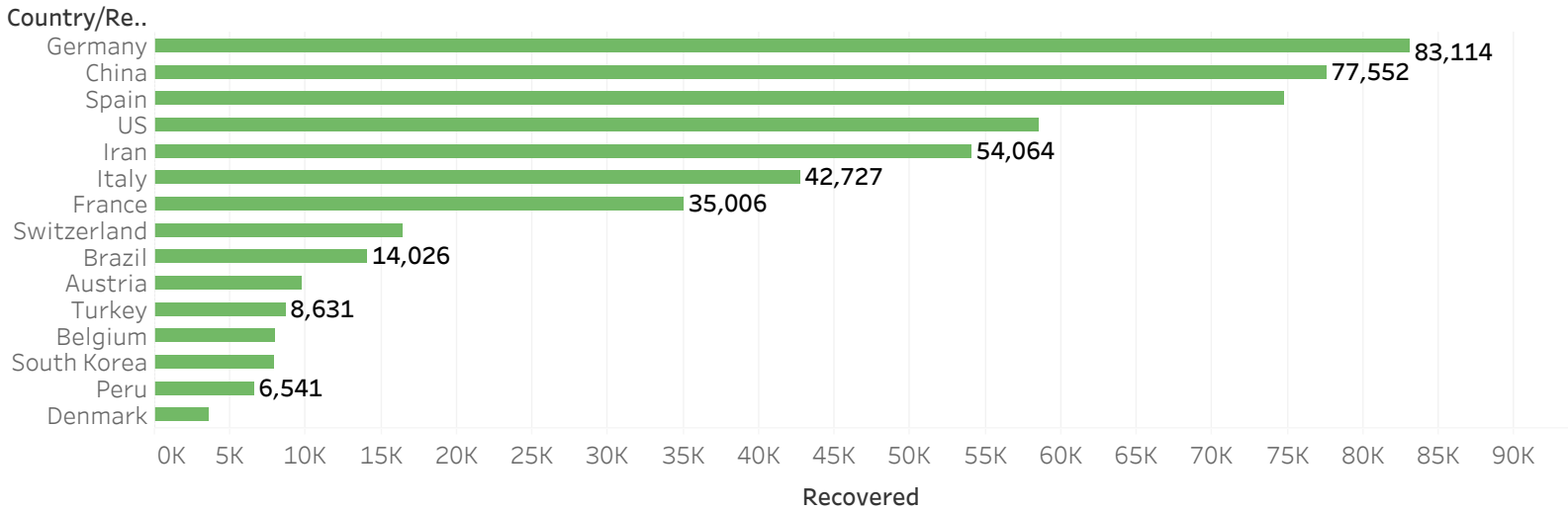
Sum of Confirmed for each Country/Region. The data is filtered on Date (MDY), which keeps 17 April 2020. The view is filtered on Country/Region, which keeps 15 of 185 members.

Countries with most Deaths



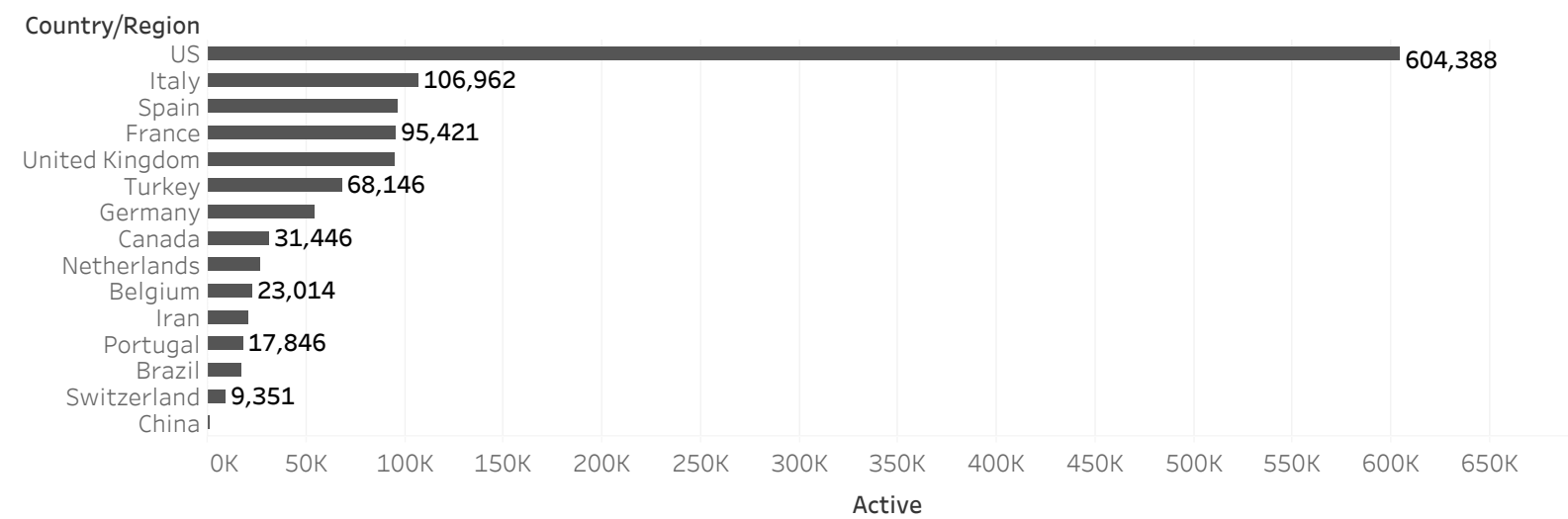
Sum of Deaths for each Country/Region. The data is filtered on Date (MDY), which keeps 17 April 2020. The view is filtered on Country/Region, which keeps 15 of 185 members.

Countries with most number of Recovered Cases



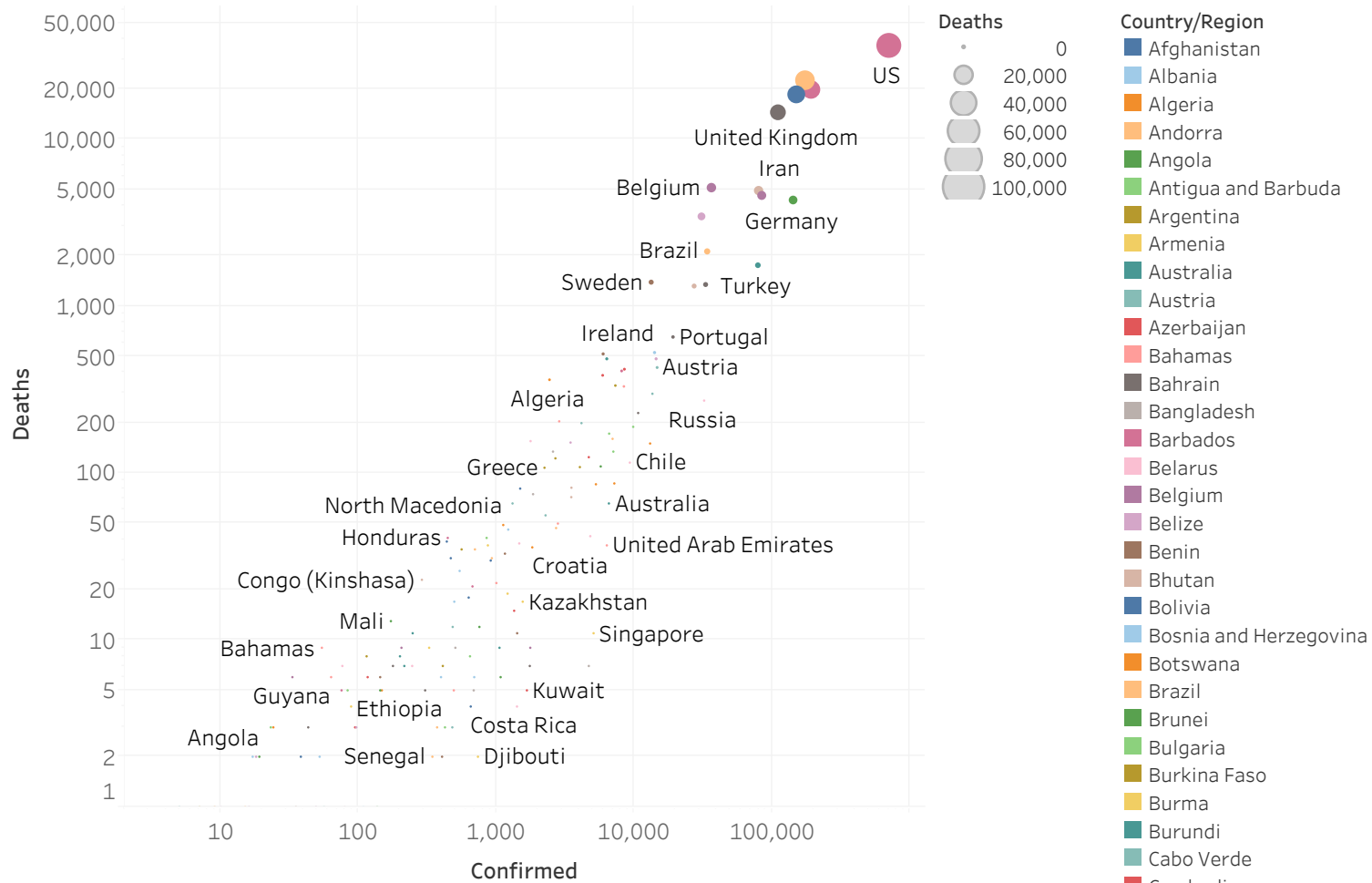
Sum of Recovered for each Country/Region. The data is filtered on Date (MDY), which keeps 17 April 2020. The view is filtered on Country/Region, which keeps 15 of 185 members.

Countries with most number of Active Cases



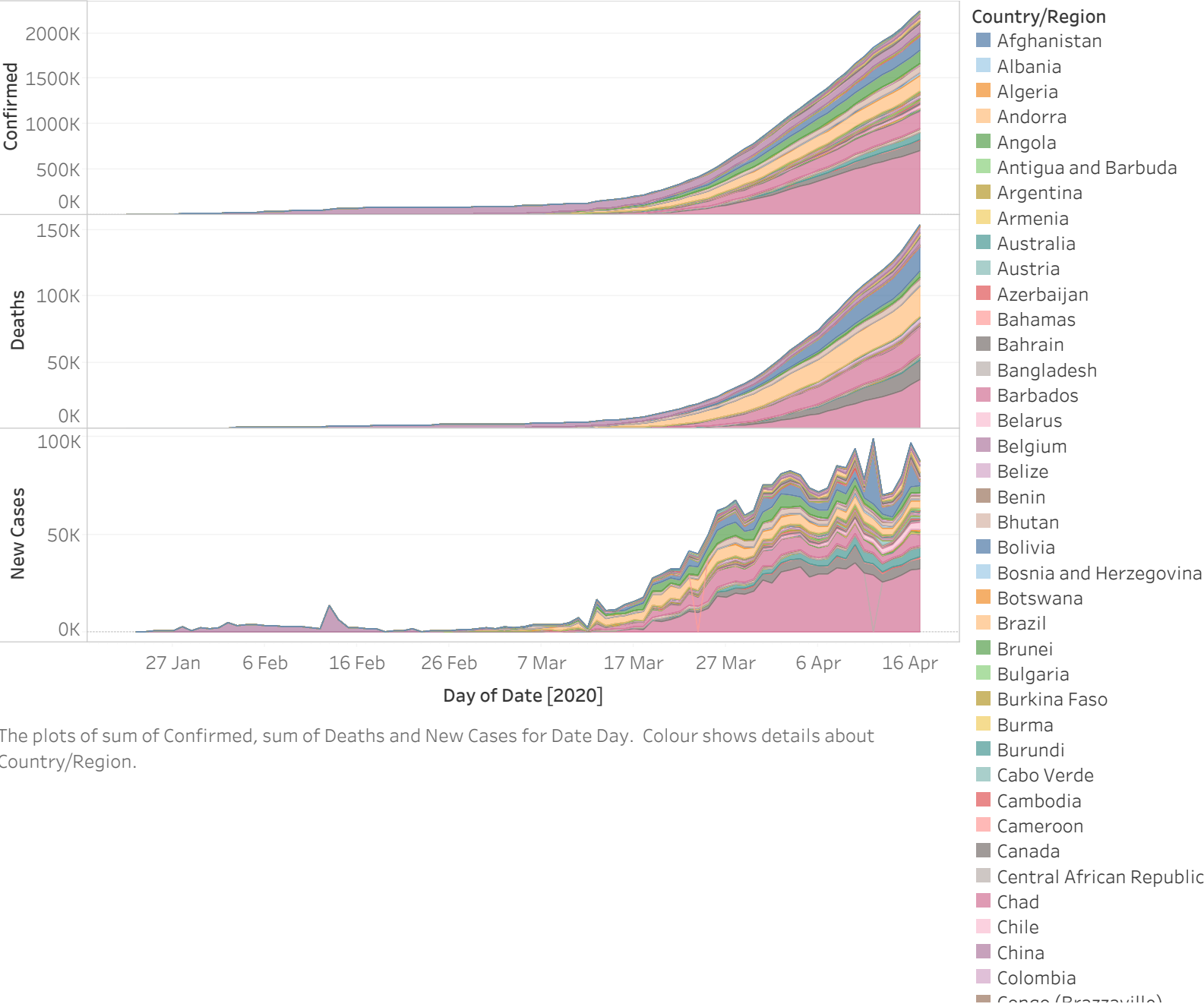
Sum of Active for each Country/Region. The data is filtered on Date (MDY), which keeps 17 April 2020. The view is filtered on Country/Region, which keeps 15 of 185 members.

Deaths vs Confirmed Cases in Countries



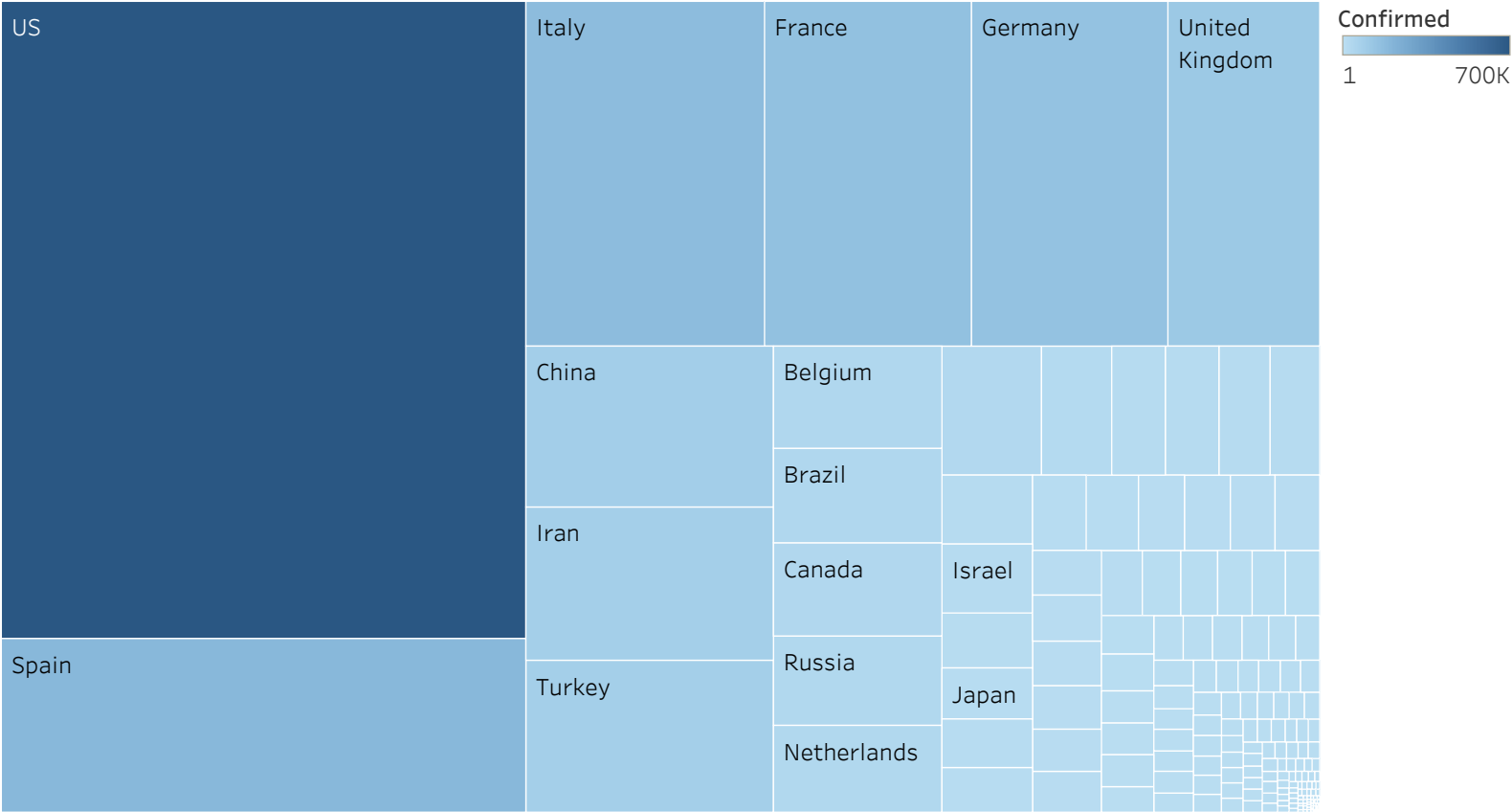
Sum of Confirmed vs. sum of Deaths. Colour shows details about Country/Region. Size shows sum of Deaths. The marks are labelled by Country/Region. The data is filtered on Date (MDY), which keeps 17 April 2020.

Confirmed, Deaths and New Cases Trends



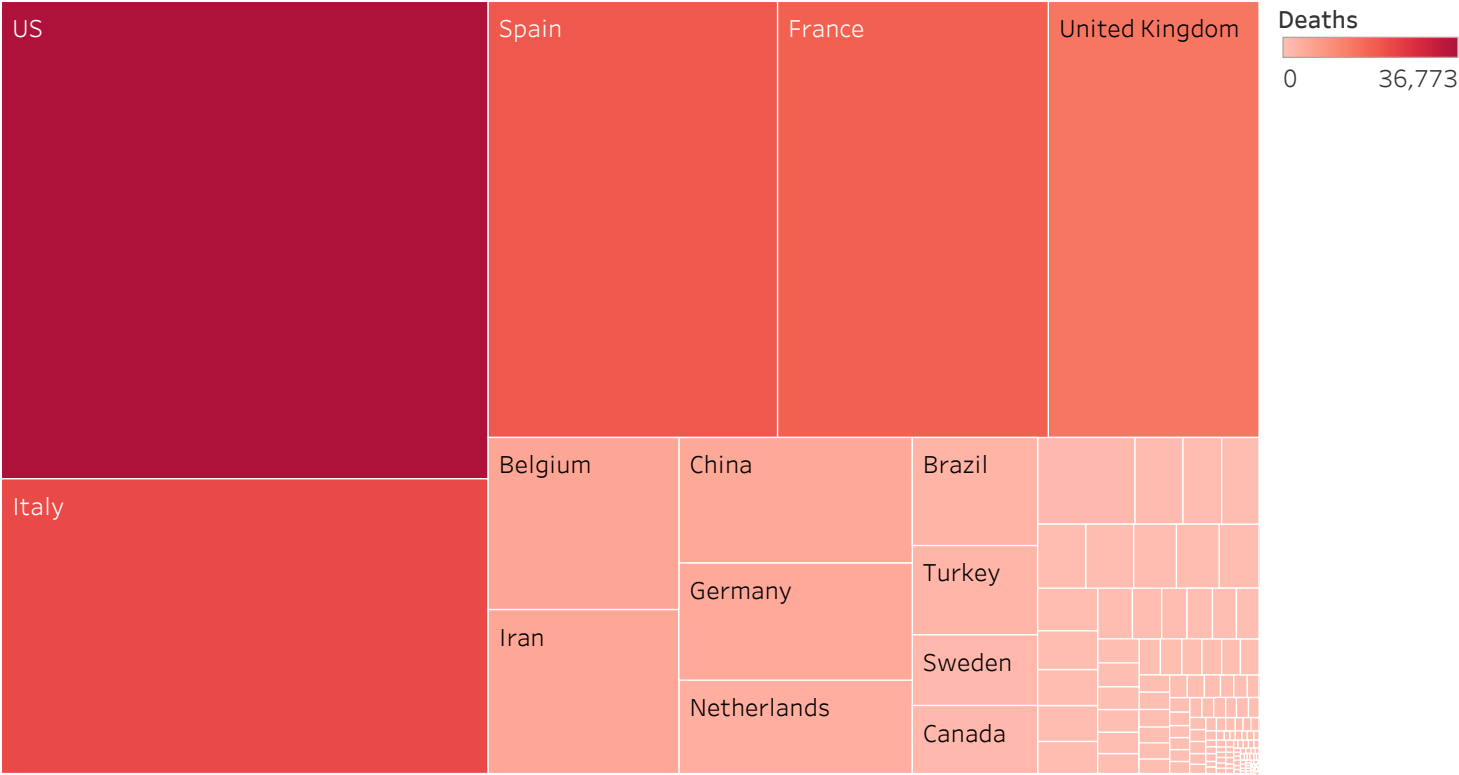
The plots of sum of Confirmed, sum of Deaths and New Cases for Date Day. Colour shows details about Country/Region.

Contribution to the Total Number of Confirmed Cases



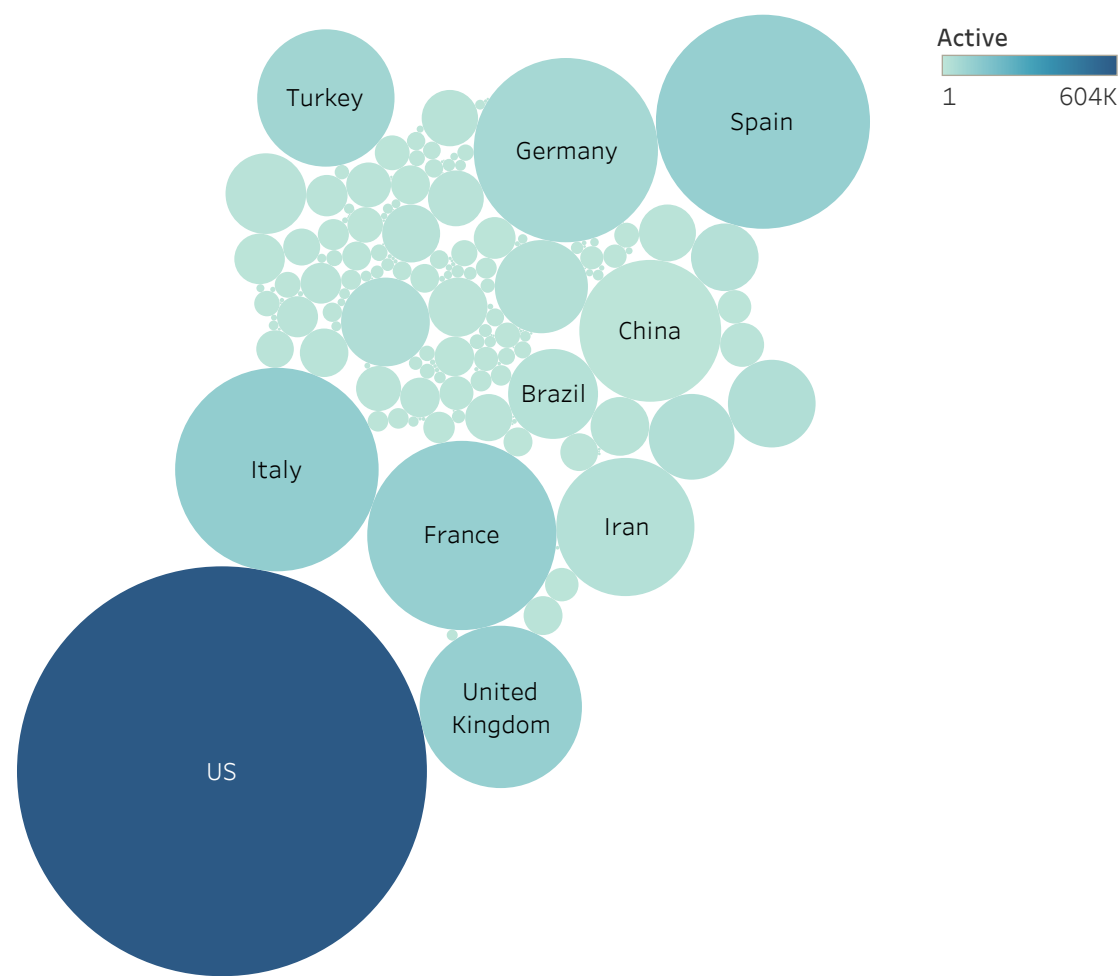
Country/Region. Colour shows sum of Confirmed. Size shows sum of Confirmed. The marks are labelled by Country/Region. The data is filtered on Date (MDY), which keeps 17 April 2020.

Contribution to the Total Number of Deaths Worldwide



Country/Region. Colour shows sum of Deaths. Size shows sum of Deaths. The marks are labelled by Country/Region. The data is filtered on Date (MDY), which keeps 17 April 2020.

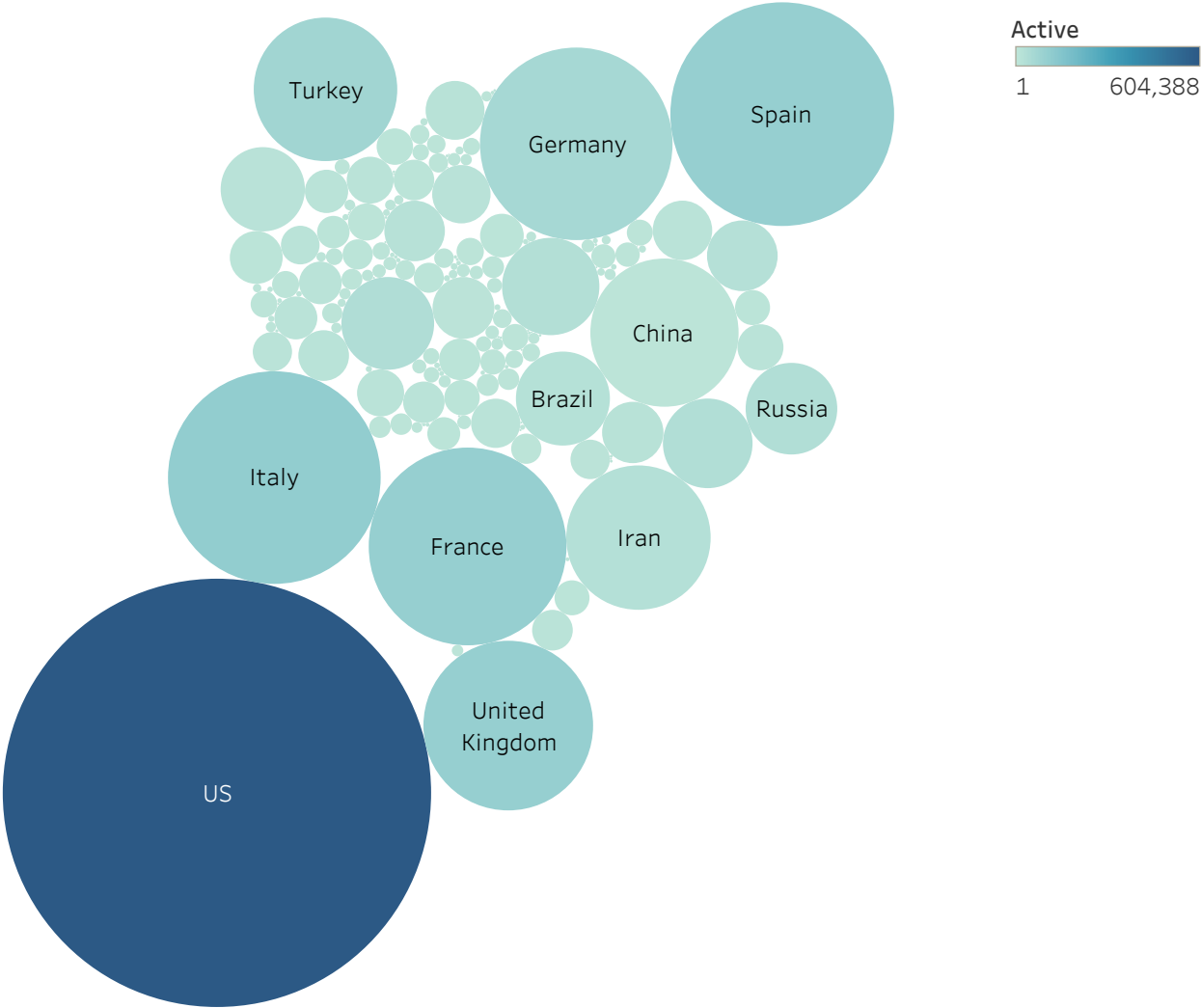
Overview



Country/Region. Colour shows sum of Active. Size shows sum of Confirmed. The marks are labelled by Country/Region. The data is filtered on Date (MDY), which keeps 17 April 2020.

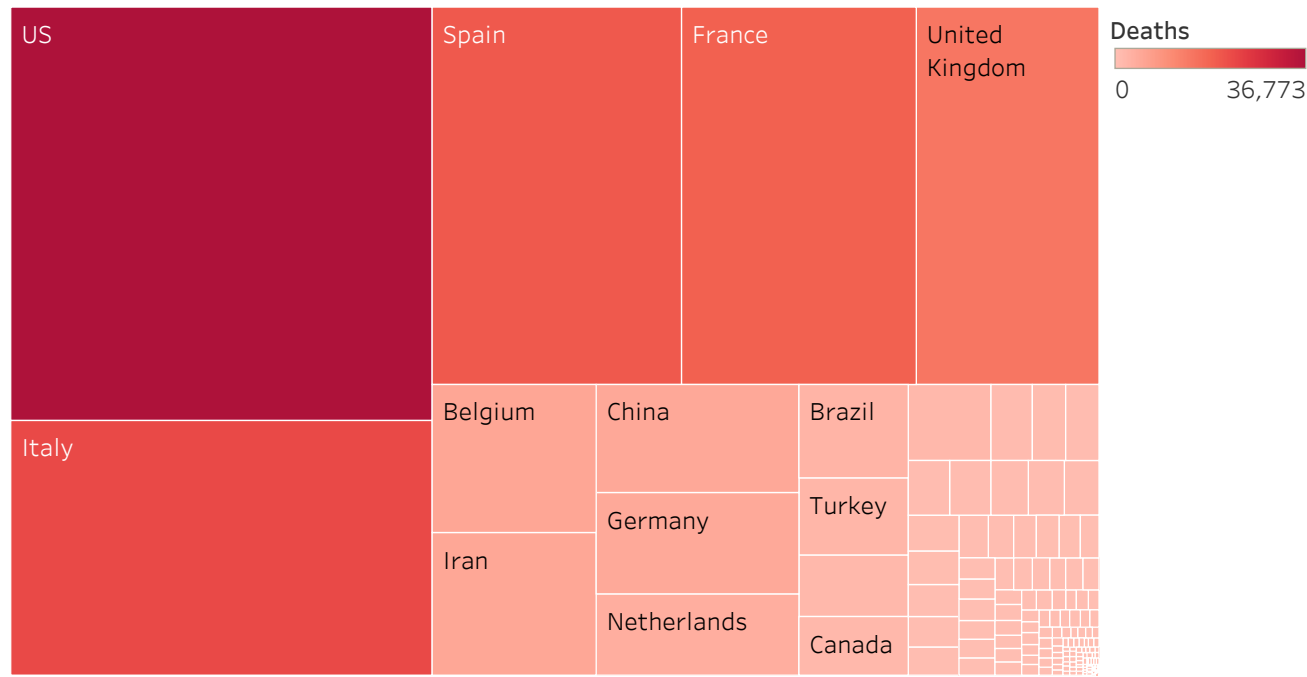
Coronavirus

Overview	Deaths by Country	Worldwide Distribution	Deaths vs Confirmed Ca..
----------	-------------------	------------------------	--------------------------



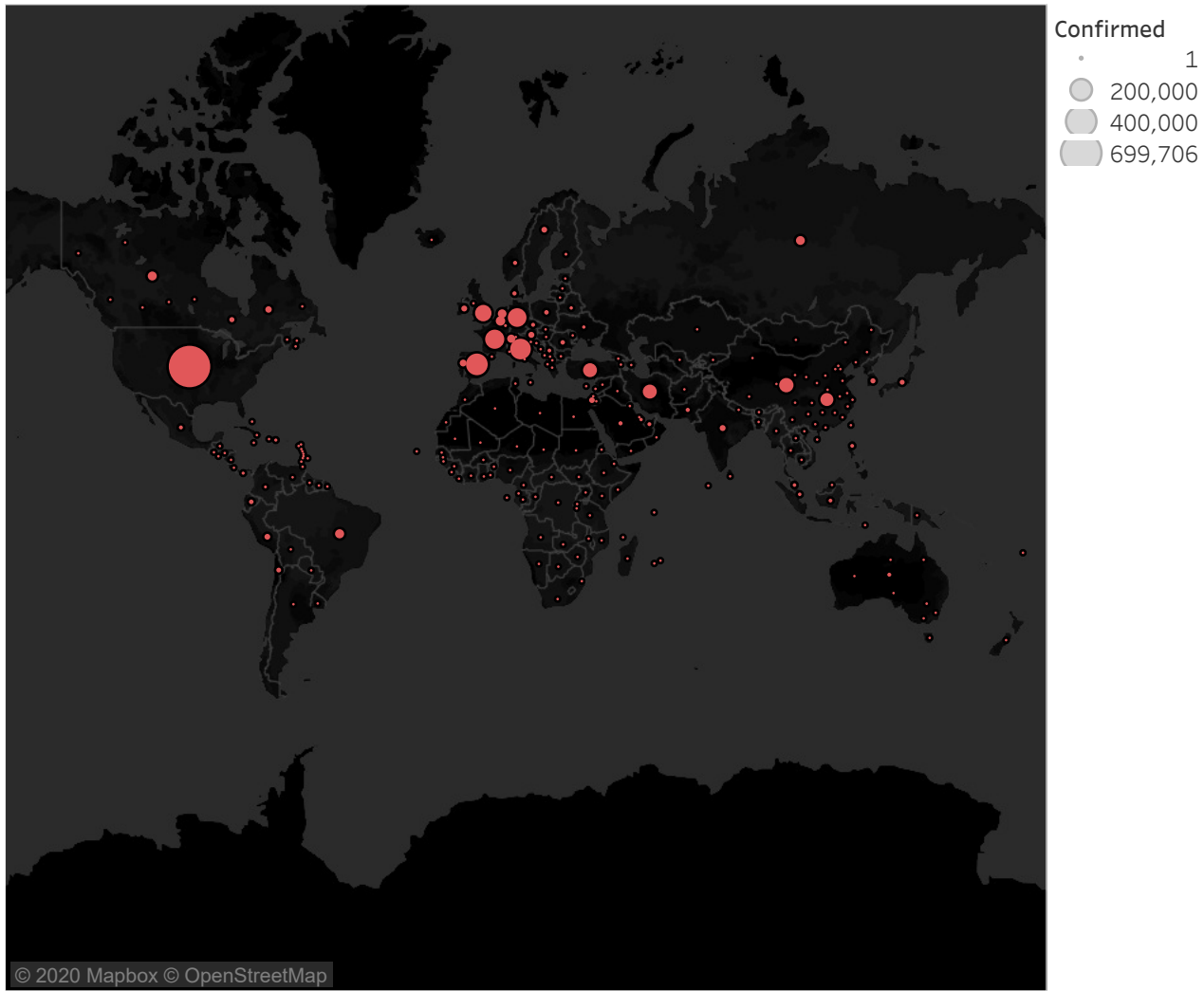
Coronavirus

Overview	Deaths by Country	Worldwide Distribution	Deaths vs Confirmed Ca..
----------	-------------------	------------------------	--------------------------



Coronavirus

Overview	Deaths by Country	Worldwide Distribution	Deaths vs Confirmed Ca..
----------	-------------------	------------------------	--------------------------



Coronavirus

Overview	Deaths by Country	Worldwide Distribution	Deaths vs Confirmed Ca..
----------	-------------------	------------------------	--------------------------

