

FILTER BY CITY

All

FILTER BY ROOM

All

May23

Jun23

Jul23

W

19

W

20

W

21

W

22

W

23

W

24

W

25

W

26

W

27

W

28

W

29

W

30

W

31

REVENUE

1.69bn



0.00

DSRN

2.53K



0.00

Realisation%

70.14%

RevPAR

7.34K



0.00

ADR

12.70K



0.00

Occupancy%

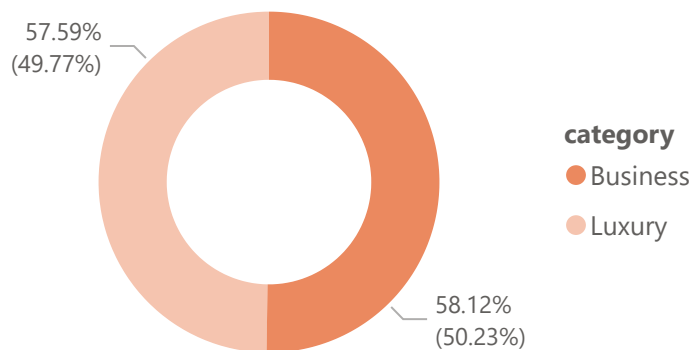
57.79%

Summary based on Week-type

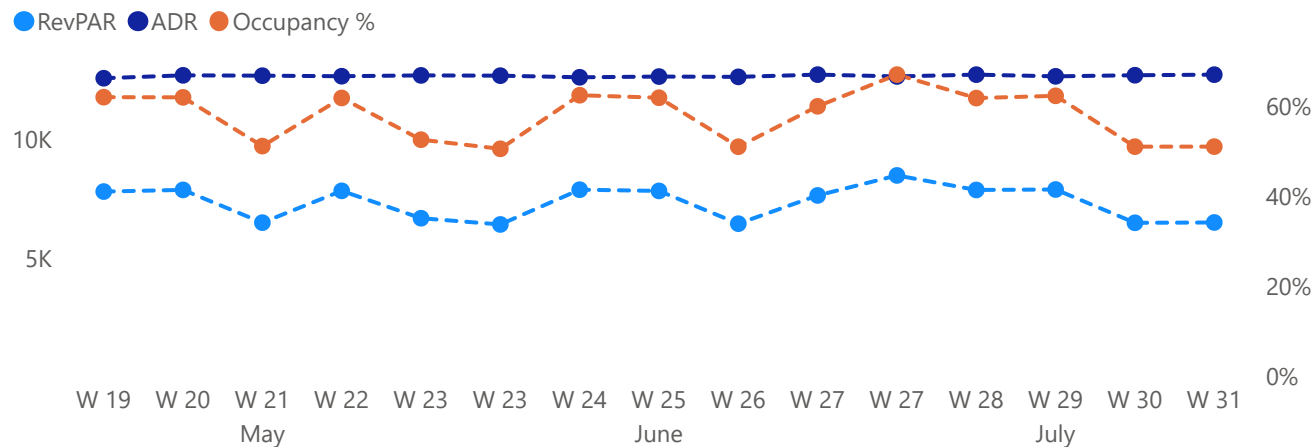
Day_type RevPAR Occupancy % ADR Realisation %

Weekday	7,082.53	55.85%	12,682.41	69.94%
Weekend	7,971.63	62.64%	12,725.49	70.59%
Total	7,336.56	57.79%	12,695.75	70.14%

Occupancy % by category



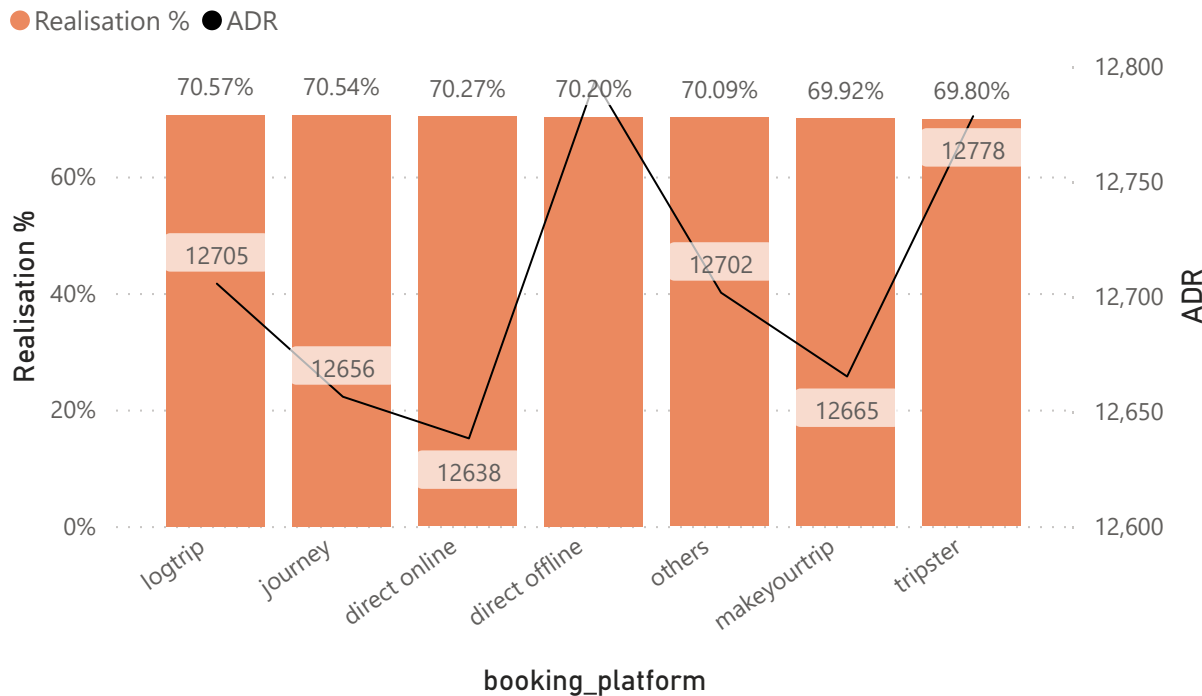
RevPAR, ADR and Occupancy % by Month and Week



Property By Key Metrics

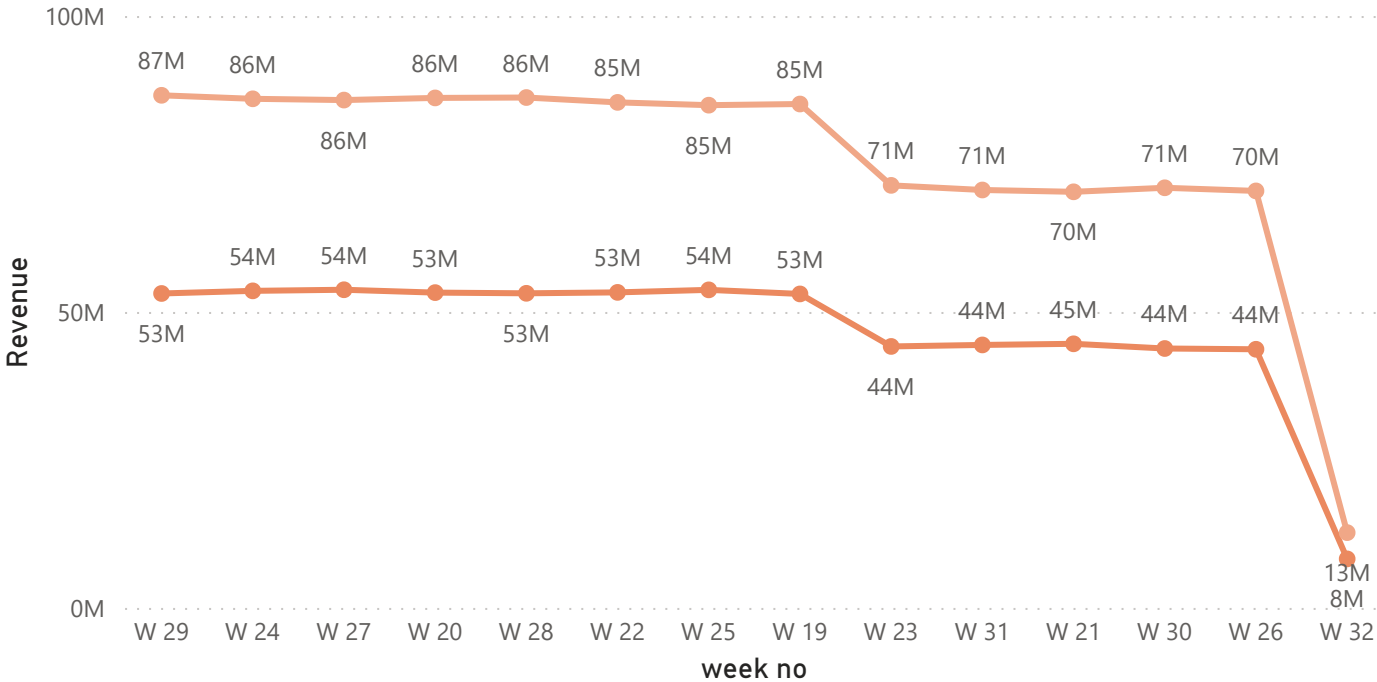
property_id	property_...	city	Revenue	RevPAR	Occupancy %	ADR	DSRN	DURN	DBRN	Realisation %	Cancellation %	Average Rating
16563	Atliq Pala...	Delhi	88M	8,269	66.25%	12,480	117	54	78	70.02%	25.19%	4.27
17561	Atliq Blu	Mumbai	73M	9,447	66.19%	14,271	85	39	56	70.14%	24.41%	4.30
17563	Atliq Pala...	Mumbai	100M	10,592	66.13%	16,016	104	49	69	70.67%	24.38%	4.29
17559	Atliq Exot...	Mumbai	93M	10,107	66.09%	15,293	101	47	67	70.81%	24.04%	4.32
18560	Atliq City	Hyderabad	60M	6,068	66.07%	9,185	109	51	72	70.91%	24.13%	4.26
16559	Atliq Exot...	Mumbai	117M	10,629	65.85%	16,141	121	56	80	70.39%	24.63%	4.32
16558	Atliq Gra...	Delhi	36M	7,525	65.81%	11,436	52	24	34	70.01%	25.08%	4.25
18562	Atliq Bay	Hyderabad	68M	6,216	65.81%	9,446	121	56	80	70.20%	24.68%	4.31
16561	Atliq Blu	Delhi	57M	8,612	65.66%	13,115	73	33	48	69.85%	25.56%	4.28
19562	Atliq Bay	Bangalore	81M	9,312	65.66%	14,183	96	44	63	70.47%	24.29%	4.28
19560	Atliq City	Bangalore	81M	8,965	65.53%	13,680	99	45	65	69.00%	26.46%	4.28
18561	Atliq Blu	Hyderabad	55M	5,679	65.46%	8,676	107	49	70	70.36%	24.27%	4.25
19559	Atliq Exot...	Bangalore	59M	6,851	53.73%	12,751	95	36	51	70.76%	24.54%	3.04
16560	Atliq City	Delhi	54M	6,281	53.61%	11,714	95	36	51	71.20%	24.03%	3.01
17558	Atliq Gra...	Mumbai	74M	7,953	53.60%	14,839	102	38	55	69.91%	25.67%	3.05
19563	Atliq Pala...	Bangalore	68M	6,768	53.42%	12,670	110	41	59	69.50%	25.36%	3.02
Total			1,688M	7,337	57.79%	12,696	2,528	1,025	1,461	70.14%	24.84%	3.62

Realisation % and ADR by platform



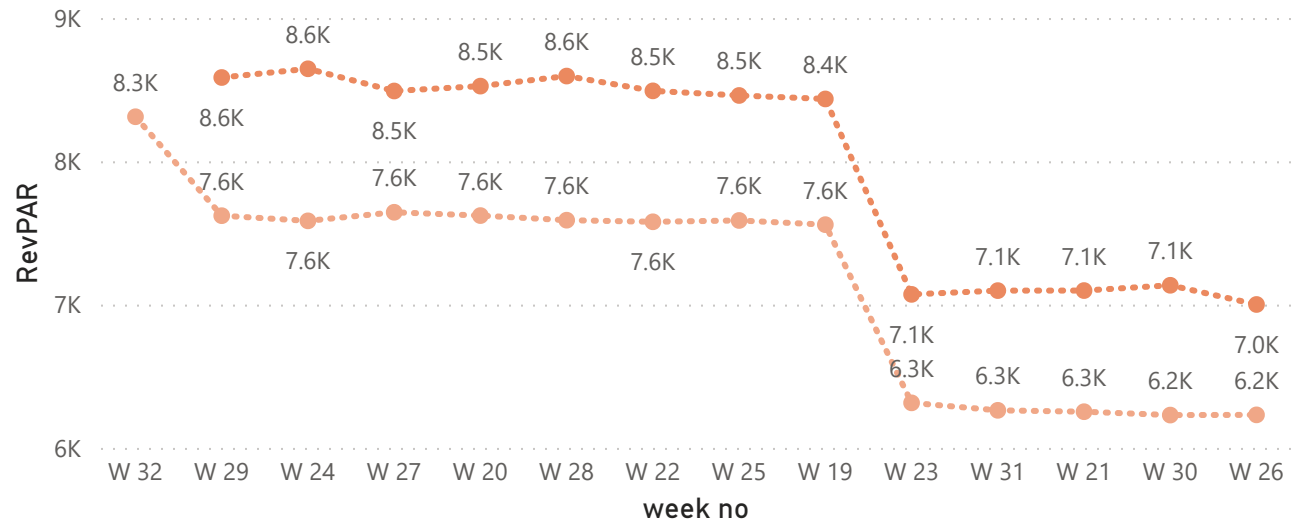
Revenue by week no and category

category ● Business ● Luxury

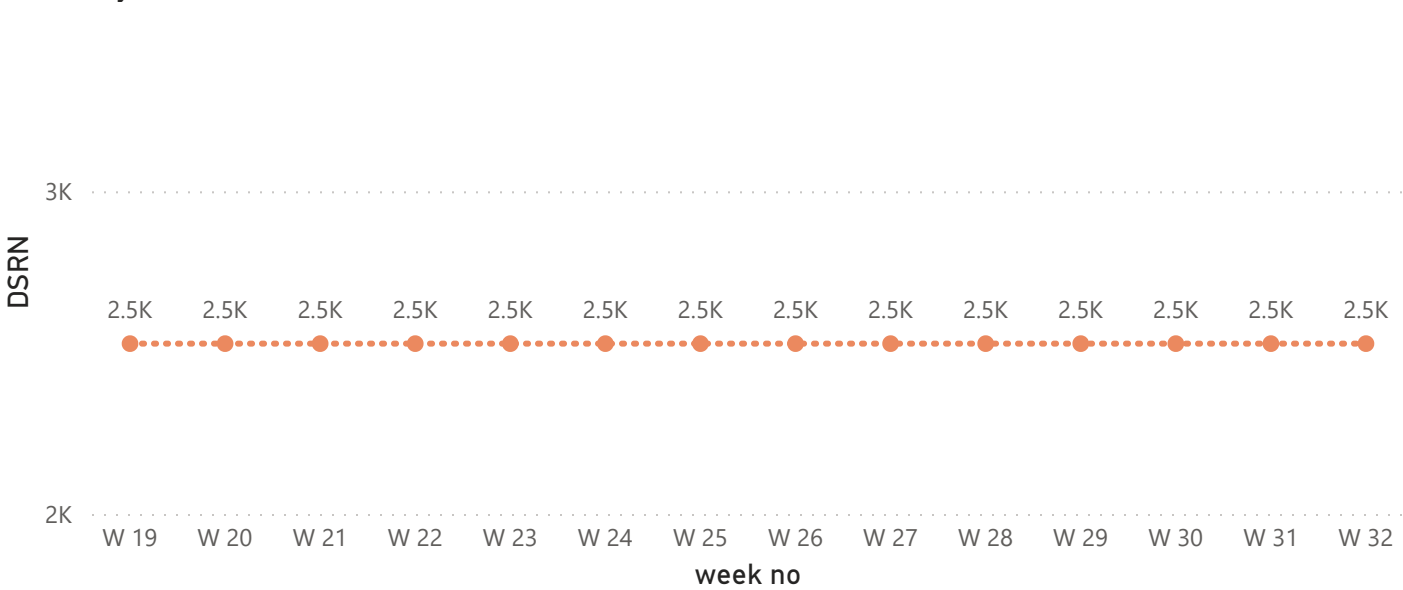


RevPAR by week no and day_type

day_type ● Weekday ● Weekend



DSRN by week no



ADR by week no

