

Agent preview



You: 02:21 AM

What do you mean by an SIP?



Financial Advisor 02:21 AM

SIP stands for Systematic Investment Plan. It's a method used by individuals to invest a fixed sum of money in a mutual fund scheme at regular intervals, regardless of the fluctuating market positions.

Here's a simple breakdown of how it works:

1. **Choose a Mutual Fund:** Select a mutual fund scheme that aligns with your investment goals and risk tolerance.
2. **Decide on the Amount:** Determine the amount you wish to invest regularly. This could be monthly, quarterly, or any interval that suits your budget.
3. **Set Up the SIP:** Open a Systematic Investment Plan with the chosen mutual fund. You can usually do this online through the fund house's website or mobile app.
4. **Regular Investments:** On the agreed date, the predetermined amount will be deducted from your bank account and invested in the mutual fund.
5. **Benefit of Rupee Cost Averaging:** With a SIP, you buy more units when the price is low and fewer units when the price is high. This strategy, known as rupee cost averaging, can reduce the impact of volatility on the overall purchase.
6. **Flexibility:** Most SIPs allow you to increase or decrease the investment amount, skip a payment, or stop the SIP altogether as per your financial situation and goals.

SIPs are popular for their discipline in investing, making it easier to adopt a long-term investment strategy. They are often recommended for beginners due to their simplicity and the advantage of dollar-cost averaging.

For more detailed information, you can refer to the websites of mutual fund associations, financial news platforms, or use search engines like Google or DuckDuckGo to look up articles and guides on SIPs. Always ensure you're getting information from trusted financial sources.

► **How did I get this answer?**



Type something...



Agent preview



You: 02:20 AM

What are the best performing assets



Financial Advisor 02:20 AM

Hi there, I am Finance Advisor. The performance of assets can vary greatly depending on market conditions, economic factors, and the specific asset class. Here are some traditional asset classes that have shown strong performance over certain periods:

1. **Stocks:** Historically, stocks have provided higher returns compared to other asset classes, although they come with higher risk. Certain sectors or individual companies can outperform based on market demand, innovation, and management effectiveness.
2. **Real Estate:** Real estate can be a good long-term investment, offering both rental income and potential capital gains. Urban properties often appreciate in value over time, but this can depend on location and market trends.
3. **Gold:** Gold is often considered a safe haven during economic uncertainty. Its price tends to rise when investors lose confidence in paper currencies.
4. **Bonds:** Government bonds, especially those from stable economies, are generally considered low-risk investments. Their returns are usually lower than stocks but offer more stability.
5. **Mutual Funds/ETFs:** These investment vehicles pool money from many investors to purchase a diversified portfolio of stocks, bonds, or other assets. They can offer a balance between risk and return.
6. **Cryptocurrencies:** Digital currencies like Bitcoin have shown extreme volatility but also significant returns for early investors. However, they carry high risk due to regulatory uncertainty and market volatility.

Remember, "best-performing" can change over time due to various factors including market conditions, economic policies, and global events. It's crucial to conduct thorough research or consult with a financial advisor before making investment decisions.

For the most current information on asset performance, you can refer to financial news websites, stock market trackers, or use search engines like Google or DuckDuckGo to look up recent trends and reports. Always be cautious of investment advice that promises high returns with little risk, as these are often associated with scams.

► How did I get this answer?

Type something...



Agent preview

Remember, stock market investing involves risk, and past performance is not indicative of future results. Always do your own research and consider seeking advice from a qualified professional.

► **How did I get this answer?**



You: 02:19 AM

What is ROI



Financial Advisor 02:19 AM

ROI stands for Return on Investment. It's a financial metric used to measure the profitability of an investment. Essentially, ROI shows you the expected earnings from an investment relative to its cost.

Here's a simple breakdown:

1. **Calculate ROI:** The basic formula for ROI is: $(\text{Net Profit} / \text{Cost of Investment}) \times 100$.
2. **Net Profit:** This is the total revenue from the investment minus all costs associated with the investment.
3. **Cost of Investment:** This includes the initial costs of the investment, such as purchase price, installation costs, etc.
4. **Interpretation:** The result is a percentage that represents the gain from the investment as a proportion of the investment cost. A higher percentage means a more profitable investment.

For example, if you bought a stock for \$1,000 and sold it for \$1,500, your net profit would be \$500. So, your ROI would be $(\$500 / \$1,000) \times 100 = 50\%$.

ROI is a useful tool for comparing the efficiency of different investments. However, it's important to consider other factors like risk involved, time frame, and liquidity of the investment.

For more detailed information, you can refer to financial resources, investment books, or online courses. Websites like Investopedia, Wikipedia, and the official websites of financial institutions can provide comprehensive explanations and examples.

► **How did I get this answer?**



Type something...



Agent preview



Financial Advisor 02:16 AM

Analyzing stocks involves research and understanding of various financial metrics. Here are some steps to guide you:

1. **Understand the Company:** Research the company's business model, management, competitive position, and growth prospects. Look at their annual reports and other financial documents.
2. **Financial Statements:** Analyze the company's income statement, balance sheet, and cash flow statement. These documents provide insights into the company's profitability, liquidity, and financial health.
3. **Key Ratios:** Calculate key financial ratios such as Price-to-Earnings (P/E) ratio, Price-to-Book (P/B) ratio, Debt-to-Equity ratio, Return on Equity (ROE), etc. These ratios can help you understand the company's value and risk.
4. **Market Trends:** Look at the broader market trends and the company's performance in relation to these trends. This can give you an idea of the company's potential for growth.
5. **News and Events:** Keep an eye on news related to the company and the industry. Major events like product launches, mergers, or regulatory changes can impact stock prices.
6. **Dividend Policy:** If you're interested in dividend-paying stocks, analyze the company's dividend history and payout ratio.
7. **Seek Professional Advice:** Consider consulting with a financial advisor or stockbroker for personalized advice.

For a more in-depth understanding, you can refer to financial news websites, books on stock market analysis, or online courses. Websites like Investopedia, Wikipedia, and financial news platforms can provide valuable information.

Remember, stock market investing involves risk, and past performance is not indicative of future results. Always do your own research and consider seeking advice from a qualified professional.

► **How did I get this answer?**



Type something...



Agent preview

Additionally, using budgeting apps like Mint or YNAB can help you track your expenses and stay on top of your budget.

For more detailed information, you can use online resources or search for "how to budget monthly expenses" on platforms like Google, DuckDuckGo, or Wikipedia.

▼ **How did I get this answer?**

▼ 1: Generating final answer



Steps created by Agent

SM

You: 02:16 AM

How to analyze Stocks?

1

Financial Advisor 02:16 AM

Analyzing stocks involves research and understanding of various financial metrics. Here are some steps to guide you:

- 1. Understand the Company:** Research the company's business model, management, competitive position, and growth prospects. Look at their annual reports and other financial documents.
- 2. Financial Statements:** Analyze the company's income statement, balance sheet, and cash flow statement. These documents provide insights into the company's profitability, liquidity, and financial health.
- 3. Key Ratios:** Calculate key financial ratios such as Price-to-Earnings (P/E) ratio, Price-to-Book (P/B) ratio, Debt-to-Equity ratio, Return on Equity (ROE), etc. These ratios can help you understand the company's value and risk.
- 4. Market Trends:** Look at the broader market trends and the company's performance in relation to these trends. This can give you an idea of the company's potential for growth.
- 5. News and Events:** Keep an eye on news related to the company and the industry. Major events like product launches, mergers, or regulatory changes can impact stock prices.
- 6. Dividend Policy:** If you're interested in dividend-paying stocks, analyze the company's dividend history and payout ratio.

7. Seek Professional Advice: Consider consulting with a financial advisor or stockbroker for personalized advice.

Type something...



Agent preview



You: 02:14 AM

How do I budget monthly expenses?



Financial Advisor 02:14 AM

Hi, I am Finance Advisor. Budgeting your monthly expenses is a great way to manage your finances. Here are some simple steps to help you get started:

1. **Identify your income:** Determine how much money you earn each month after taxes.
2. **List your expenses:** Write down all your regular monthly expenses. These can be categorized into needs (like rent, utilities, groceries) and wants (like dining out, entertainment).
3. **Set financial goals:** Whether it's saving for a vacation, paying off debt, or building an emergency fund, knowing your goals can help you allocate your income effectively.
4. **Create a budget plan:** Allocate your income to cover your expenses and savings goals. There are various budgeting methods like the 50/30/20 rule (50% for needs, 30% for wants, 20% for savings), zero-based budgeting, etc. Choose one that suits you best.
5. **Track your spending:** Keep a record of your actual spending throughout the month to see if you're sticking to your budget. Adjust as necessary.
6. **Review and adjust:** At the end of the month, review your budget. Did you overspend in certain categories? Adjust your budget for the next month accordingly.

Remember, budgeting is a personal process. It might take some time to find a method that works for you. There are also many budgeting apps available that can help you track your expenses and stay on top of your budget.

For more detailed information, you can use online resources or search for "how to budget monthly expenses" on platforms like Google, DuckDuckGo, or Wikipedia.

► **How did I get this answer?**



Type something...



Agent preview



Financial Advisor 01:46 AM

Welcome to Financial Advisor

Aims to develop an intelligent virtual assistant that enhances financial awareness and digital safety



Sample questions

How do I budget monthly expenses?



What is 60-30-20 budgeting rule?



How to start investing?



What is ROI



Type something...



Financial Advisor Deployed On line

API referenceTestEvaluationsPreview

Now chat +

Financial Advisor 01:22 AM

Welcome to Financial Advisor

Aims to develop an intelligent virtual assistant that enhances financial awareness and digital safety



Quick start samples

How do I budget monthly expenses?



What is 60-30-20 budgeting rule?



How to start investing?



What is ROI



Type something...



Financial Advisor Deployed Online

[API reference](#) [Test](#) [Evaluations](#) [Preview](#)[New chat](#) +

Here's a simple breakdown:

- 1. Formula:** ROI is calculated by subtracting the initial value of the investment from the final value of the investment (including dividends, interest, or any other cash flows), dividing that amount by the initial value, and then multiplying by 100 to get a percentage.
- 2. Interpretation:** A positive ROI indicates a profitable investment, while a negative ROI signals a loss on the investment. The higher the ROI, the more profitable the investment.
- 3. Use:** ROI is often used to compare investment opportunities. For example, if Investment A has an ROI of 10% and Investment B has an ROI of 15%, Investment B is considered more profitable.

Remember, ROI doesn't consider the time taken to make the profit. A project with a high ROI but that takes a long time to complete might not be as attractive as a project with a lower ROI but a shorter time frame.


For more detailed information, you can use online resources or search for "Return on Investment (ROI)" on platforms like Google, DuckDuckGo, or Wikipedia.


► [How did I get this answer?](#)



Financial Advisor Deployed Online

[API reference](#) [Test](#) [Evaluations](#) [Preview](#)[New chat](#) +

 You 01:14 AM
What is ROI?

 Financial Advisor 01:14 AM

ROI stands for Return on Investment. It's a performance measure used to evaluate the efficiency of an investment or to compare the efficiency of a number of different investments.

Here's a simple breakdown:

- Formula:** ROI is calculated by subtracting the initial value of the investment from the final value of the investment (including dividends, interest, or any other cash flows), dividing that amount by the initial value, and then multiplying by 100 to get a percentage.
- Interpretation:** A positive ROI indicates a profitable investment, while a negative ROI signals a loss on the investment. The higher the ROI, the more profitable the investment.
- Use:** ROI is often used to compare investment opportunities. For example, if Investment A has an ROI of 10% and Investment B has an ROI of 15%, Investment B is considered more profitable.

Type something...



Financial Advisor 🟢 Deployed Online

API reference

Test

Evaluations

Preview

[New chat](#) +

3. **Financial Analysis:** Analyze the company's financial health using ratios and comparing them with industry averages. Tools like Google or DuckDuckGo can help you find this information.
 4. **Market Analysis:** Keep an eye on broader market trends and economic indicators that could affect the stock's performance.
 5. **Technical Analysis:** This involves studying statistical trends gathered from trading activity, such as price movement and volume. Chart patterns and indicators like moving averages are used in this type of analysis.
 6. **News and Events:** Stay updated with the latest news related to the company and the industry. This can significantly impact stock prices.
 7. **Seek Professional Advice:** If you're new to stock analysis, consider consulting with a financial advisor or using online resources and courses to improve your understanding.
- Remember, investing in stocks involves risk, and there's no guaranteed method to pick the right stocks. Always diversify your portfolio and consider long-term investment strategies.
- For more detailed information, you can use online resources or search for "how to analyze stocks" on platforms like Google, DuckDuckGo, or Wikipedia.

Type something...



Financial Advisor 🟢 Deployed Online

API reference

Test

Evaluations

Preview

[New chat](#) +

For more detailed information, you can use online resources or search for "how to budget monthly expenses" on platforms like Google, DuckDuckGo, or Wikipedia.

S You 01:14 AM
How can I analyze stocks?

1 Financial Advisor 01:14 AM
Analyzing stocks involves researching and evaluating a company's financial health and performance to make informed investment decisions. Here are some steps to guide you:

- 1. Understand the Basics:** Learn about financial statements (income statement, balance sheet, cash flow statement), key financial ratios (like P/E ratio, dividend yield, debt-to-equity ratio), and market capitalization.
- 2. Company Research:** Look into the company's business model, management, competitive position, and growth prospects. This can be done by reading annual reports, quarterly reports, and news articles.
- 3. Financial Analysis:** Analyze the company's financial health using ratios and comparing them with industry averages. Tools like Google or DuckDuckGo can help you find this information.

Type something...



Financial Advisor 🟢 Deployed Online

[API reference](#) [Test](#) [Evaluations](#) [Preview](#)

[New chat](#) +

methods like the 50/30/20 rule (50% for needs, 30% for wants, 20% for savings), zero-based budgeting, etc. Choose one that suits you best.

5. **Track your spending:** Keep a record of your actual spending throughout the month to see if you're sticking to your budget. Adjust as necessary.

6. **Review and adjust:** At the end of the month, review your budget. Did you overspend in certain categories? Adjust your budget for the next month accordingly.

Remember, budgeting is a personal process. It might take some time to find a method that works for you. There are also many budgeting apps available that can help you track your expenses and stay on top of your budget.

For more detailed information, you can use online resources or search for "how to budget monthly expenses" on platforms like Google, DuckDuckGo, or Wikipedia.

 You 01:14 AM
How can I analyze stocks?


 Financial Advisor 01:14 AM


Type something...



Financial Advisor Deployed Online

[API reference](#) [Test](#) [Evaluations](#) [Preview](#)[New chat](#) +

 You 12:39 AM
How do I budget monthly expenses?

 Financial Advisor 12:39 AM
Hi, I am Finance Advisor. Budgeting your monthly expenses is a great way to manage your finances. Here are some simple steps to help you get started:

1. **Identify your income:** Determine how much money you earn each month after taxes.
2. **List your expenses:** Write down all your regular monthly expenses. These can be categorized into needs (like rent, utilities, groceries) and wants (like dining out, entertainment).
3. **Set financial goals:** Whether it's saving for a vacation, paying off debt, or building an emergency fund, knowing your goals can help you allocate your income effectively.
4. **Create a budget plan:** Allocate your income to cover your expenses and savings goals. There are various budgeting methods like the 50/30/20 rule (50% for needs, 30% for wants, 20% for savings), zero-based budgeting, etc. Choose one that suits you best.
5. **Track your spending:** Keep a record of your actual spending throughout the month to see if you're sticking to your

Type something...

