

# Shivom Hr Dashboard

Count of Emp\_id

1470

Count of Emp\_id

237

Count of Emp\_id

16.1%


Count of Emp\_id

6.5K

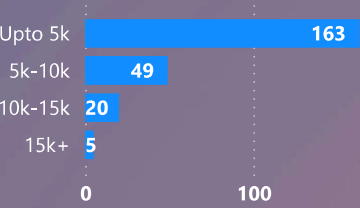
Count of Emp\_id

7.0

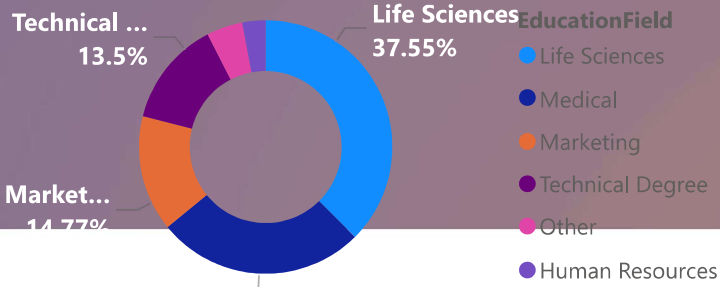
Sum of Attrition\_count by AgeGroup



Sum of Attrition\_count by SalarySlab



Sum of Attrition\_count by EducationField

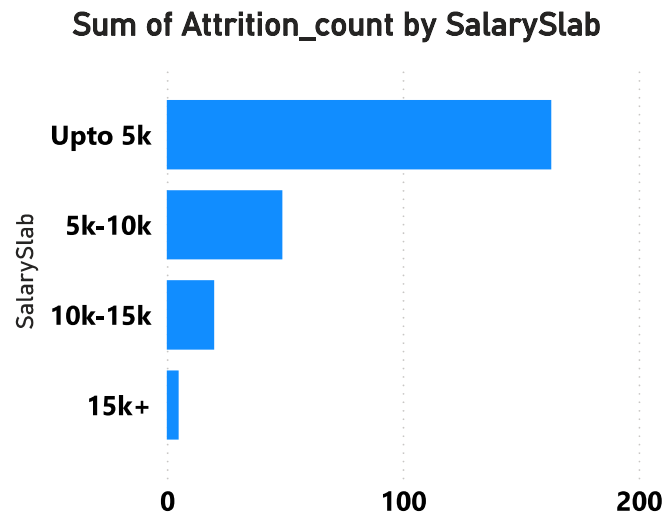
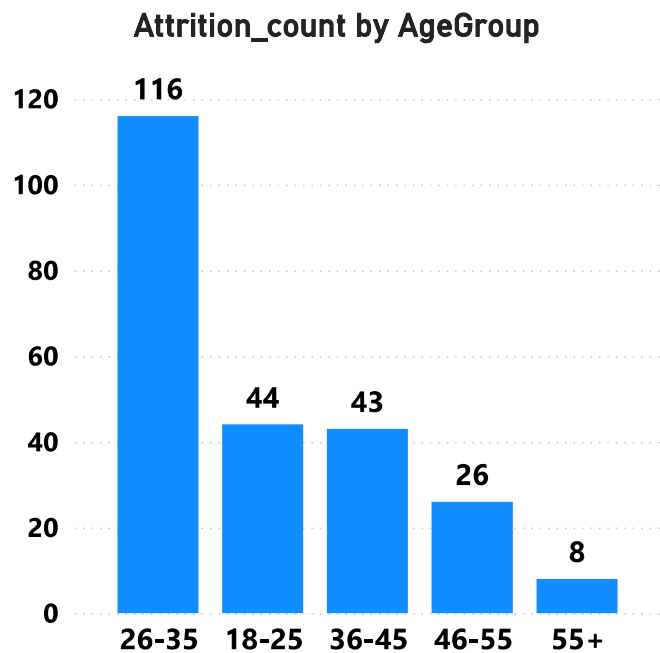


37

Sum of Attrition\_count by JobRole



| JobRole                   | 1  | 2  | 3  | 4  | Total |
|---------------------------|----|----|----|----|-------|
| Healthcare Representative | 2  | 2  | 1  | 4  | 9     |
| Human Resources           | 5  | 2  | 3  | 2  | 12    |
| Laboratory Technician     | 20 | 8  | 21 | 13 | 62    |
| Manager                   | 1  | 2  | 1  | 1  | 5     |
| Manufacturing Director    | 2  | 2  | 4  | 2  | 10    |
| Total                     | 66 | 46 | 73 | 52 | 237   |



| JobRole                   | 1  | 2  | 3  | 4  | Total |
|---------------------------|----|----|----|----|-------|
| Healthcare Representative | 2  | 2  | 1  | 4  | 9     |
| Human Resources           | 5  | 2  | 3  | 2  | 12    |
| Laboratory Technician     | 20 | 8  | 21 | 13 | 62    |
| Manager                   | 1  | 2  | 1  | 1  | 5     |
| Manufacturing Director    | 2  | 2  | 4  | 2  | 10    |
| Research Director         | 0  | 1  | 1  | 0  | 2     |
| Research Scientist        | 13 | 10 | 15 | 9  | 47    |
| Sales Executive           | 16 | 9  | 18 | 14 | 57    |
| Total                     | 66 | 46 | 73 | 52 | 237   |

