



GAURAV MAGGU

BI Developer

📍 Bangalore

☎ 08860051478

✉ go.gaurav.go@gmail.com

in linkedin.com/in/gaurav-magguo/

www.delicioustalks.wordpress.com

Career Abstract

Total 2.5+ years of experience in IT industry Has experience working in deployment, monitoring, operational BI reports & dashboards on different BI tools in supply chain, retail & manufacturing.

Expertise in SQL programming, Microsoft Power BI, Oracle DVCS, Navcube & Lexalytics Sentiment Analysis

Experienced and passionate developer implementing new emerging Microsoft-related technologies

IT Skills Set

Database	<ul style="list-style-type: none">• MS SQL Server
Programming Language	<ul style="list-style-type: none">• MS-SQL• DAX
BI Tools	<ul style="list-style-type: none">• Microsoft Power BI• Navcube BI• Lexalytics Sentiment Analysis• Oracle DVCS
Website Development	<ul style="list-style-type: none">• WordPress Website development

Key Skills Set

- Troubleshooting & Problem Solving
- Adaptability
- Desire to learn

Professional Experience- 2.5+ Years

Mar 2018 - Senior BI Executive

Present

SNOWMAN LOGISTICS LIMITED

Snowman Logistics Limited based in Bangalore (acquired by Adani Ports and SEZ Ltd) is a logistics facilitator with three verticals: container freight stations (CFS), Inland Container Depots (ICD) with rail movement and Cold Chain & Logistics

Roles & Responsibilities

- Created Power BI visualization of Dashboards & Scorecards (KPI) for all the Departments.
- Assisted Supply chain analysts with automating reporting functionality using Power BI tools Power BI reporting, Dashboards & Scorecards (KPI) and SQL server & other data sources.
- Analyzed business requirements, created business/process flow charts, database flow charts & reporting tool database for transport Management system.
- Used various sources to pull data into Power BI such as SQL Server, Content Packs & O-Data Url.
- Wrote calculated columns, Measures query's in power bi desktop to show good data analysis techniques.
- Summarized reports auto mails scheduling to the Quick retail customers, taking sign off by Head office GM IT.
- Auto emailing exception to concerned department & made relevant use of Q&A/ Microsoft Cortana Feature.
- Development of various scorecards, exceptions report & inventory management to control warehouse Operations for our key Quick retail customers such as IKEA India, Hyderabad, Baskin Robins, Parag dairy ltd, Subway etc
- Worked on all kind of reports such as Yearly, Quarterly, Monthly, and Daily
- Creating Jobs in SQL using SQL Server agent & Scheduled Automatic refresh and scheduling refresh in power bi service
- Perform unit and integration testing and participate in reporting validation and QA efforts as they pertain to reporting and data analytics.

Feb 2017 -

Mar 2018

BI Technical consultant

PRUDENCE TECHNOLOGY PVT LTD

Prudence Technology Pvt. Ltd. helps organizations to choose and implement business solutions like ERP, Business Intelligence, CRM, and Human Capital Management on cloud or on premise.

PROJECT EXPERIENCE

Project 1

Client: MyGov, Delhi

Duration: March 2017 to June 2017

MyGov is a citizen engagement platform founded by the Government of India to promote the active participation of Indian citizens in their country's governance and development

Roles and Responsibilities

- Analysis of review done across social media such as Facebook, [MyGov.in](https://www.mygov.in)
- Major text analysis done on **Mann Ki Baat** Campaign by giving scores to words
- Word Cloud Dashboard development for campaign & hand over to OBIEE team.
- Create performance reports, scorecards, exceptions reports to all other campaigns & investment policies
- Documentation done for shared with internal team

Objective

To work in a strategy driven organization with proficient work motivated environment where i get to employ and apply my knowledge and development skill sets and experimental knowledge; thereby enabling me to nurture along with gratifying organization objective

Hobbies & Interest

- Reading Self help book & Fiction
- Watching tech related stuff
- Stand Up

Personal Details

Father's Name	Mr Parveen Kumar
Date of Birth	12 December 1994
Linguistic Abilities	English, Hindi & Punjabi
Permanent Address	House No 223, Sector 23 , NIT Faridabad, 121005

Project 2

Client: Fab India, Noida

Duration: July 2017 to Oct 2017

The main aim of this project is to generate reports to analyse online purchase/demand for future sales and daily sales at their Noida shopping & online outlets. Analyzing transportation of all trucks IN/OUT. Dashboard development for sales head. Major issue like minimizing delivery time by analyzing the complete process.

Roles & Responsibilities

- Gather requirements from end-users in excel.
- Connect to multiple datasets to bring all of the relevant data together in one place and create reports that provide a consolidated view of the different sources
- Scheduling of Power BI reports in online version and Create relevant use cases of Q&A feature.
- Design and develop reports which end users uses in day to day activities and showcasing outputs to top management.
- Preparing test data in excel and showcasing the outputs for approval
- Full understanding of the processes of data quality, data cleansing and data transformation
- Build interactive dashboards such as Account Receivables, Payables , Finance Dashboard's
- Improve query performance using SQL Query and filters from PBI, thus aiding in smooth operation of the query execution.
- Create various reports to meet client requirements (pivotal, chart, tabular, drill down, etc.) through global and local filters for reporting.

Project 3

Client –: Napino Auto & Electronics Limited, IMT Manesar, Gurugram

Duration: Nov 2017 – Jan 2018

The main aim of this project is to generate reports for different Business Units like Sales Head, Field Sales Director, BM's and for the handing of mechanical parts shelf life, Manufacturing Dates, expires of major electronics items. As well as daily scheduled mails to key customers such as Yamaha, Honda.

Roles & Responsibilities

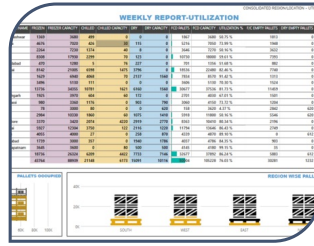
- Experience in creating Power BI reports that represent different findings and insights from the data using interactive charts and maps
- Prior experience of working with Custom visualizations Gather and understand business requirements to set functional specifications for reporting applications.
- Web Dashboard development for management to analyze major activities at one click.
- Developed various trending reports to analyze the profit by products and sales reps.
- Setup the visibility of Dashboards to employees with respect to their responsibilities. Administered permissions and privileges for Dashboard visibility and modifications to users based on their groups or responsibilities.
- Used Filters and provided Customized prompts appropriately to avoid excessive data showing up reports.

Education

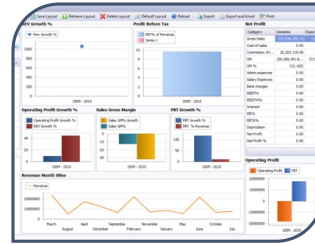
2010 - 2014	Degree in Mechanical DPG institute of technology & Management, Gurugram Affiliation from Panchkula university, Chandigarh
-------------	---

Portfolio

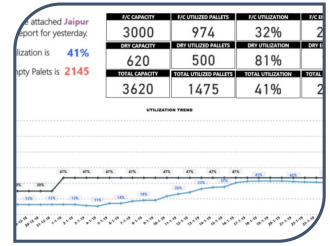
Below are sample dashboards I have developed end to end



Dashboard for Auto-email



Finance Dashboard



Pallet Usage Analysis

Extra Curricular Activities

- Food Blogging at Delicious Talks.
- Experience as a coordinator under the college's cultural committee for hosting inter university cultural fest at college