

Count Of Employees

591

Count Of Attrition

130

Attrition Rate

22.0%

Average Age

34.5

Average Monthly
Income

4.4K

Average Years At
Company

5.6

Attrition by Gender

Male

130

Female

69

Department

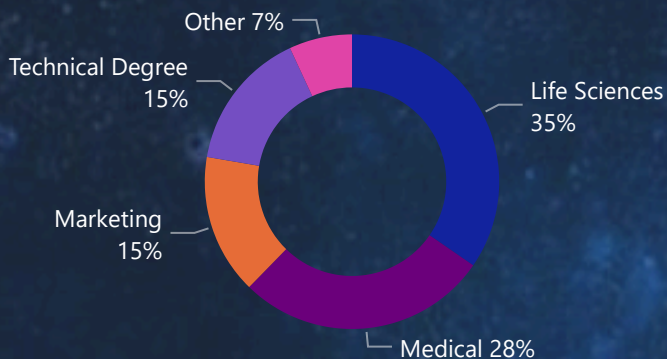
Human Resources

Research & Development

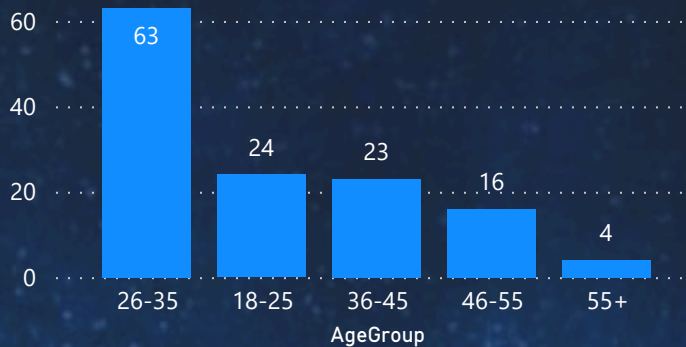
Sales

HR ANALYTICS DASHBOARD

Attrition by Education



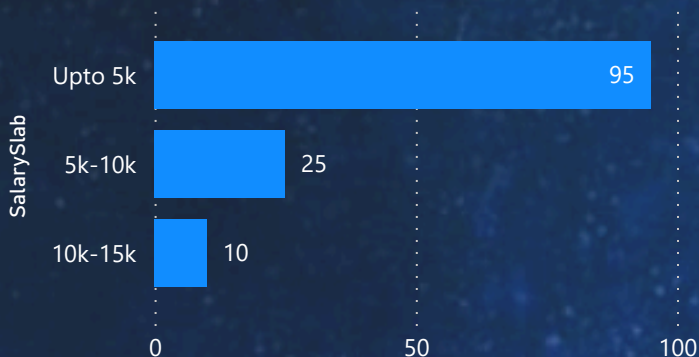
Attrition by Age Group




Job Satisfaction Levels

| JobRole | 1 | 2 | 3 | 4 | Total |
|-----------------------|----|----|----|----|-------|
| Laboratory Technician | 12 | 6 | 18 | 10 | 46 |
| Research Scientist | 9 | 4 | 9 | 8 | 30 |
| Sales Executive | 10 | 5 | 11 | 11 | 37 |
| Sales Representative | 6 | 4 | 3 | 4 | 17 |
| Total | 37 | 19 | 41 | 33 | 130 |

Attrition by Salary



Attrition by Job Role



Attrition by Years At Company

