

Credit Card Transaction Report

Q4

Q3

Q2

Q1

Week_Start_Date

All

Total
Revenue
56.5M

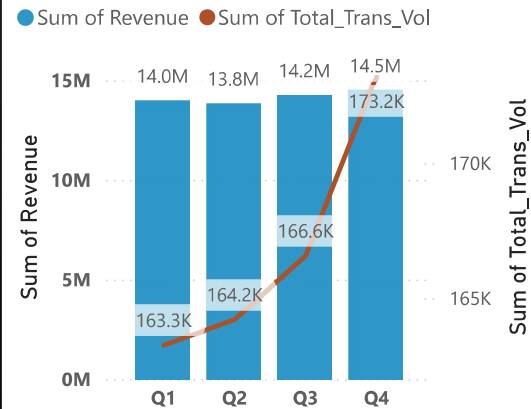
Transaction
Amount
46M

Total
Interest
8.0M

Transaction
Count
667K

Card_Category	Sum of Revenue	Sum of Total_Trans_Amt	Sum of Interest_Earned
Blue	47188612	37840749	66,14,172.62
Gold	2533682	2091362	3,84,755.16
Platinum	1135608	953314	1,61,629.05
Silver	5659109	4647596	8,21,922.98
Total	56517011	45533021	79,82,479.81

OTR Revenue and Total Trans Count



F

M

Gold

Silver

Blue

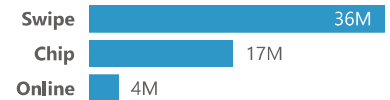
Plat...

Low

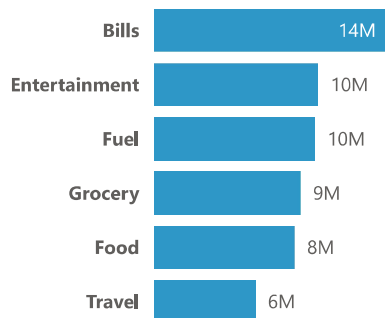
Med

High

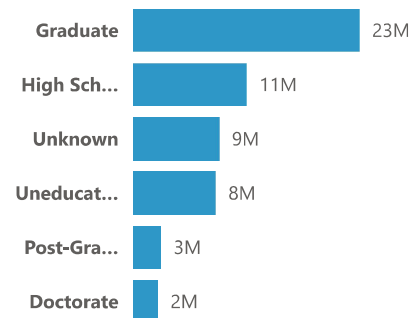
Revenue by Use Chip



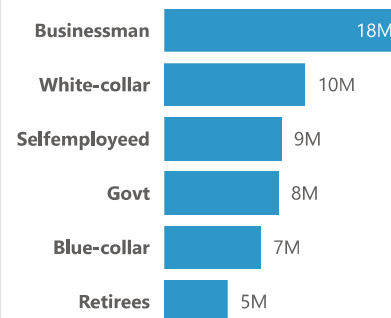
Revenue by Exp Type



Revenue by Education Level



Revenue by Customer Job



Revenue by Card Category

