


# Covid19\_IndiaCases

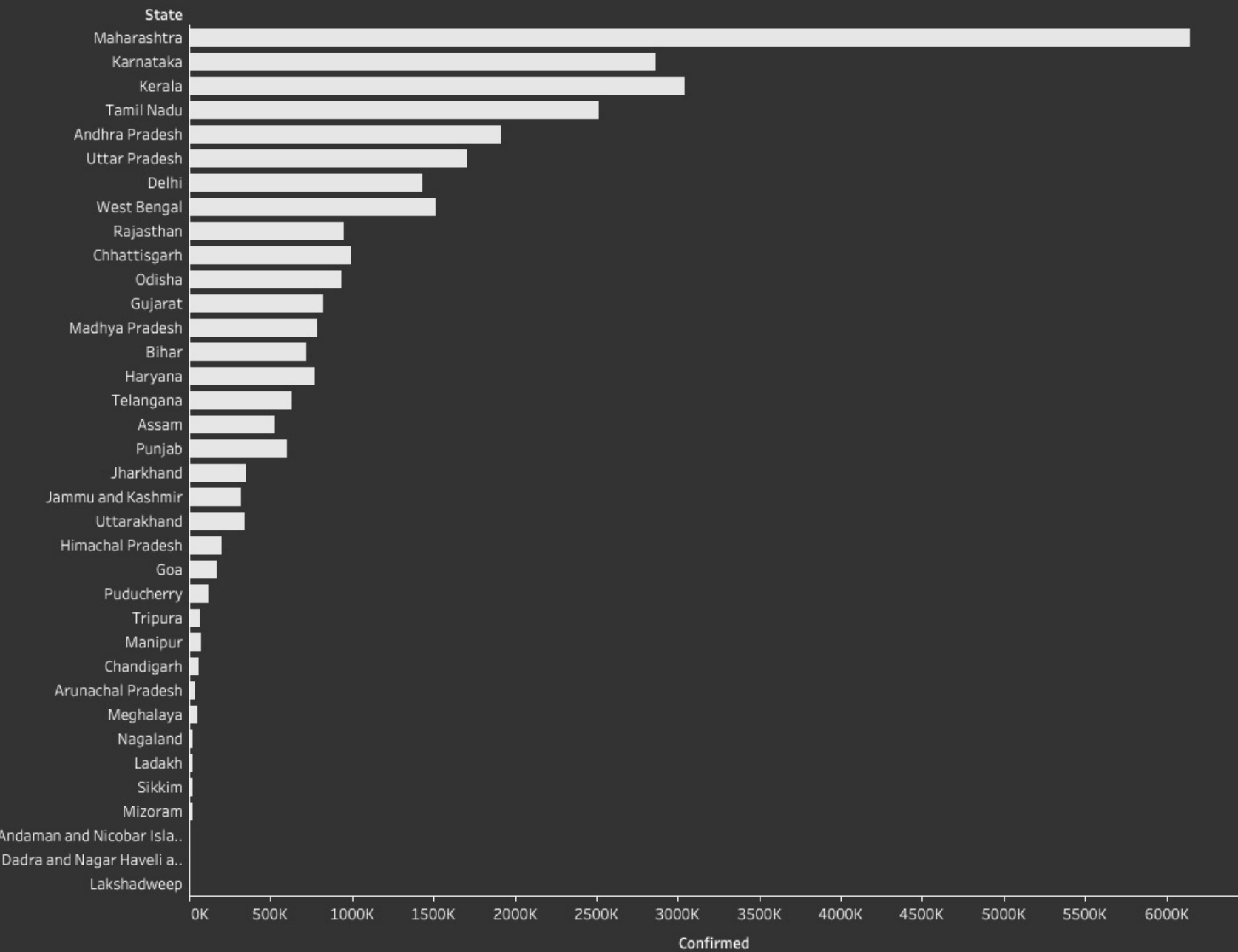
File created on: 11/7/21 1:37:49 AM GMT+05:30

## Table of COVID cases

Month, Day..	State	Confirm.. 	Recovered	Deceased	Active Case
9 July 2021	Andaman and Nicobar Isla..	7,492	7,352	128	12
	Lakshadweep	10,002	9,690	49	263
	Dadra and Nagar Haveli a..	10,583	10,525	4	54
	Ladakh	20,155	19,815	205	135
	Sikkim	21,965	19,219	312	2,434
	Mizoram	23,014	19,007	101	3,906
	Nagaland	25,787	23,587	507	1,693
	Arunachal Pradesh	39,085	35,342	186	3,557
	Meghalaya	53,670	48,380	899	4,391
	Chandigarh	61,811	60,901	809	101
	Tripura	69,547	64,603	706	4,238
	Manipur	76,032	68,171	1,251	6,610
	Puducherry	118,697	115,234	1,768	1,695
	Goa	168,430	163,347	3,088	1,995
	Himachal Pradesh	203,425	198,570	3,471	1,384
	Jammu and Kashmir	318,284	310,630	4,354	3,300
	Uttarakhand	341,088	326,451	7,338	7,299
	Jharkhand	346,223	340,655	5,119	449
	Assam	529,693	501,869	4,788	23,036
	Punjab	597,347	579,370	16,168	1,809
	Telangana	630,514	615,852	3,720	10,942
	Bihar	723,060	712,427	9,614	1,019
	Haryana	769,205	758,678	9,534	993
	Madhya Pradesh	790,125	780,695	9,024	406
	Gujarat	824,147	812,718	10,073	1,356
	Odisha	935,136	906,519	4,529	24,088
	Rajasthan	953,018	943,260	8,943	815
	Chhattisgarh	997,426	978,961	13,472	4,993
	Delhi	1,434,954	1,409,145	25,011	798
	West Bengal	1,510,208	1,476,632	17,886	15,690
	Uttar Pradesh	1,707,127	1,682,741	22,689	1,697
	Andhra Pradesh	1,917,253	1,873,993	12,960	30,300
	Tamil Nadu	2,513,098	2,446,552	33,322	33,224
	Karnataka	2,867,158	2,793,498	35,731	37,929
	Kerala	3,039,029	2,911,054	14,380	113,595
	Maharashtra	6,140,968	5,900,440	125,034	115,494
	Total Cases	30,794,756	29,925,883	407,173	461,700

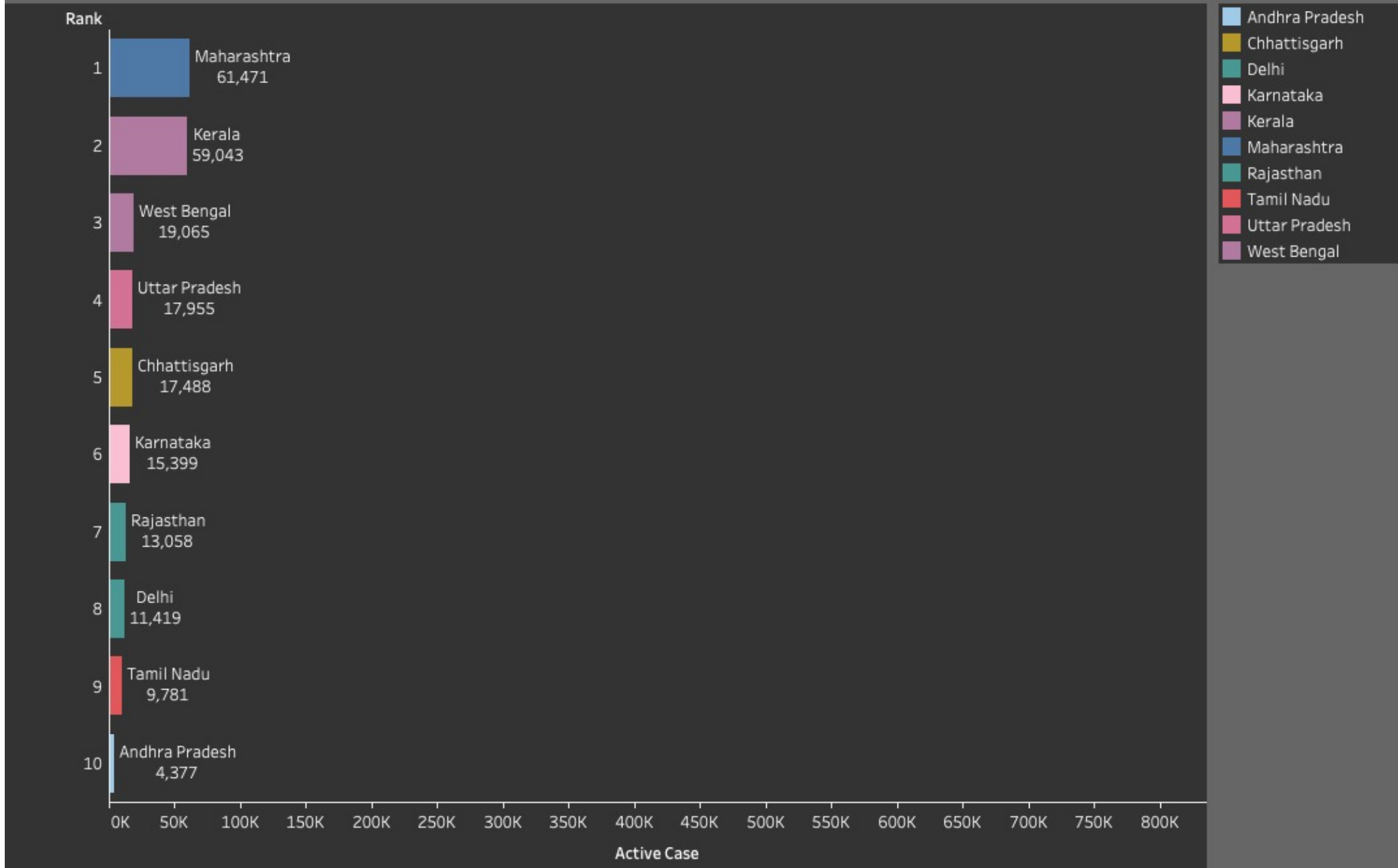
Active Case, Confirmed, Deceased and Recovered broken down by Date (MDY) and State. The data is filtered on Action (State), which keeps 39 members. The view is filtered on State and Date (MDY). The State filter keeps 39 of 39 members. The Date (MDY) filter keeps 9 July 2021.

# Statewise Corona cases



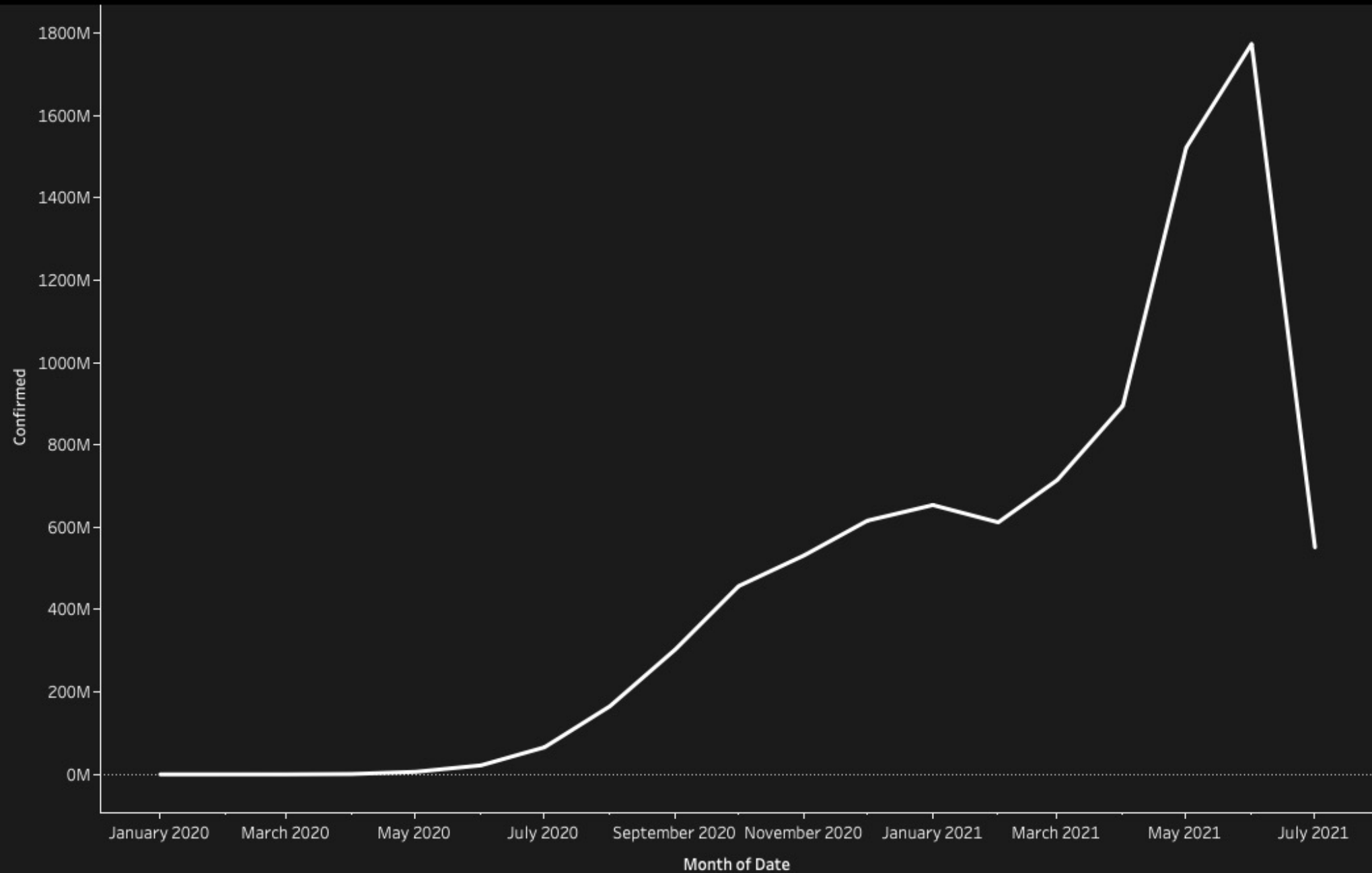
Sum of Confirmed for each State. The data is filtered on Date (MDY), which keeps 9 July 2021. The view is filtered on State and sum of Confirmed. The State filter excludes Null and Total Cases. The sum of Confirmed filter keeps non-Null values only.

## Statewise Active Cases in India - 18 December 2020



Sum of Active Case for each Rank. Color shows details about State. The marks are labeled by State and sum of Active Case. The view is filtered on State, which keeps 10 of 39 members.

## Total Confirmed Cases



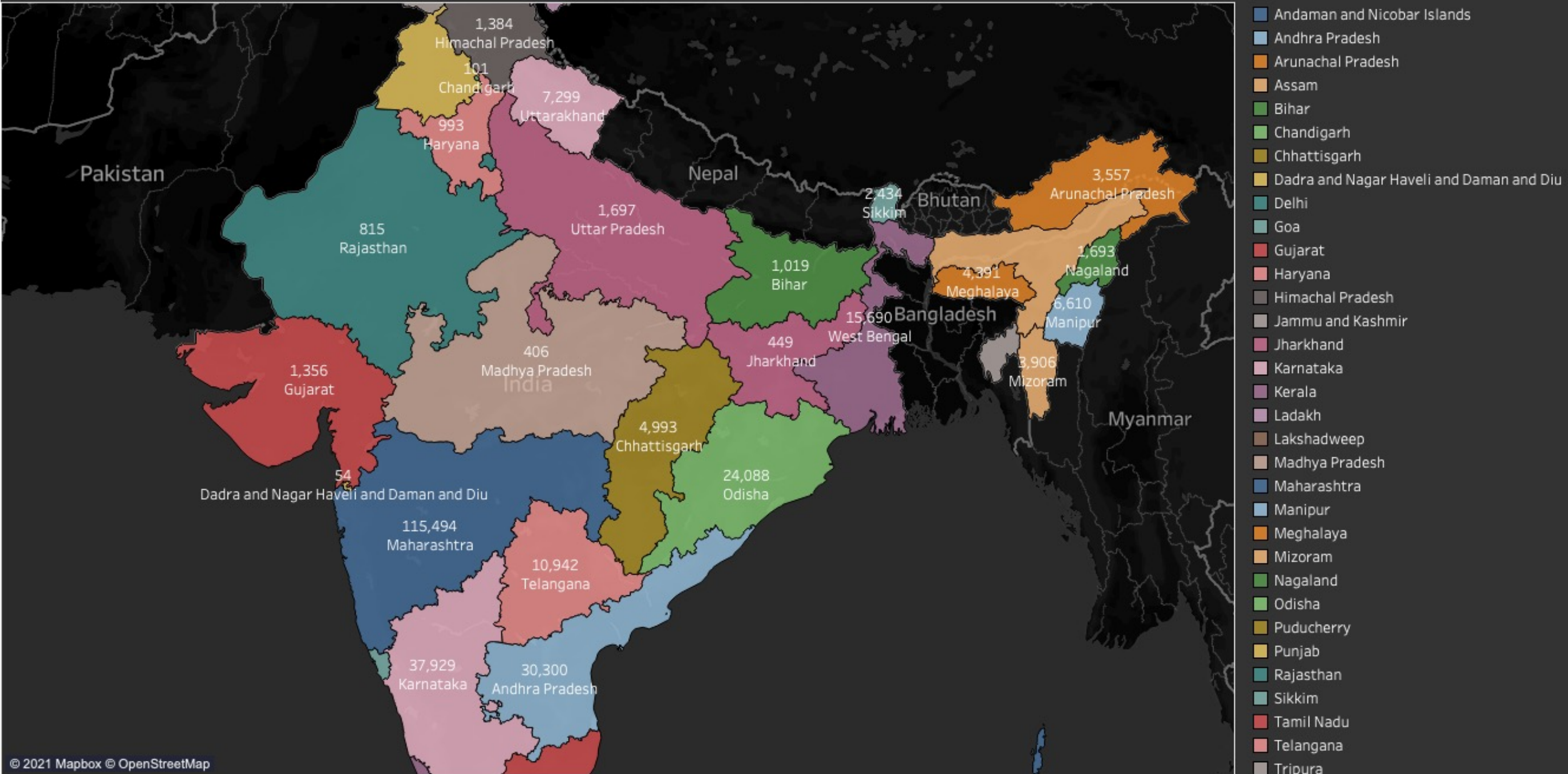
The trend of sum of Confirmed for Date Month. The data is filtered on Action (State), which keeps 39 members. The view is filtered on Date Month, which keeps non-Null values only.

## Daily Summary

		Confirmed	New Cases	Active Case	Deceased	Recovered
Total Cases	9 July 2021	30,794,756	42,648	461,700	407,173	29,925,883

Active Case, Confirmed, New Cases, Deceased and Recovered broken down by State and Date (MDY). The data is filtered on Action (State), which keeps 39 members. The view is filtered on State and Date (MDY). The State filter keeps Null, Total Cases and State Unassigned. The Date (MDY) filter keeps July 9, 2021.

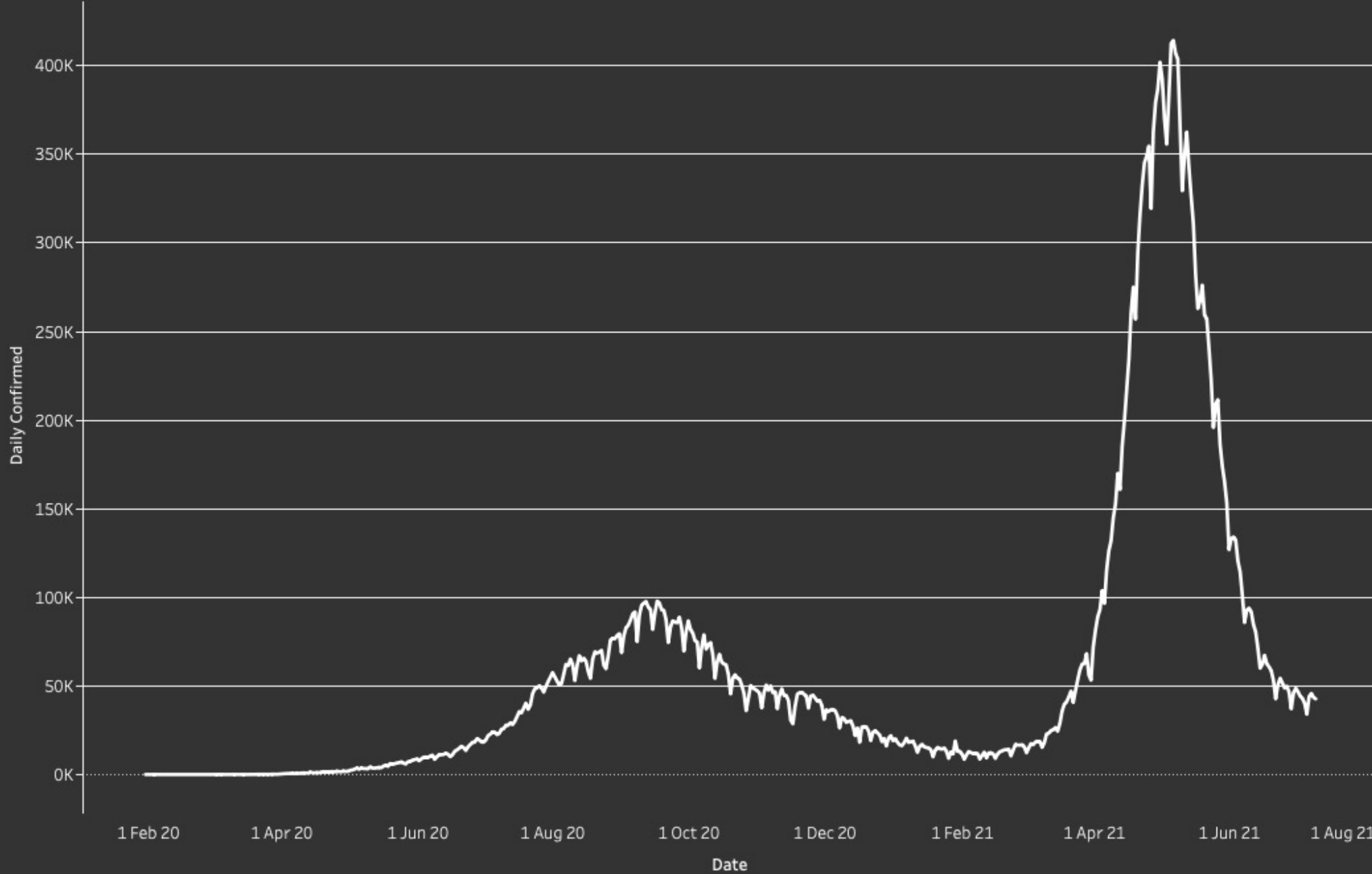
Active cases



© 2021 Mapbox © OpenStreetMap

Map based on Longitude (generated) and Latitude (generated). Color shows details about State. The marks are labeled by sum of Active Case and State. Details are shown for Country and State. The data is filtered on Action (State) and Date (MDY). The Action (State) filter keeps 39 members. The Date (MDY) filter keeps 9 July 2021. The view is filtered on Latitude (generated) and Longitude (generated). The Latitude (generated) filter keeps non-Null values only. The Longitude (generated) filter keeps non-Null values only.

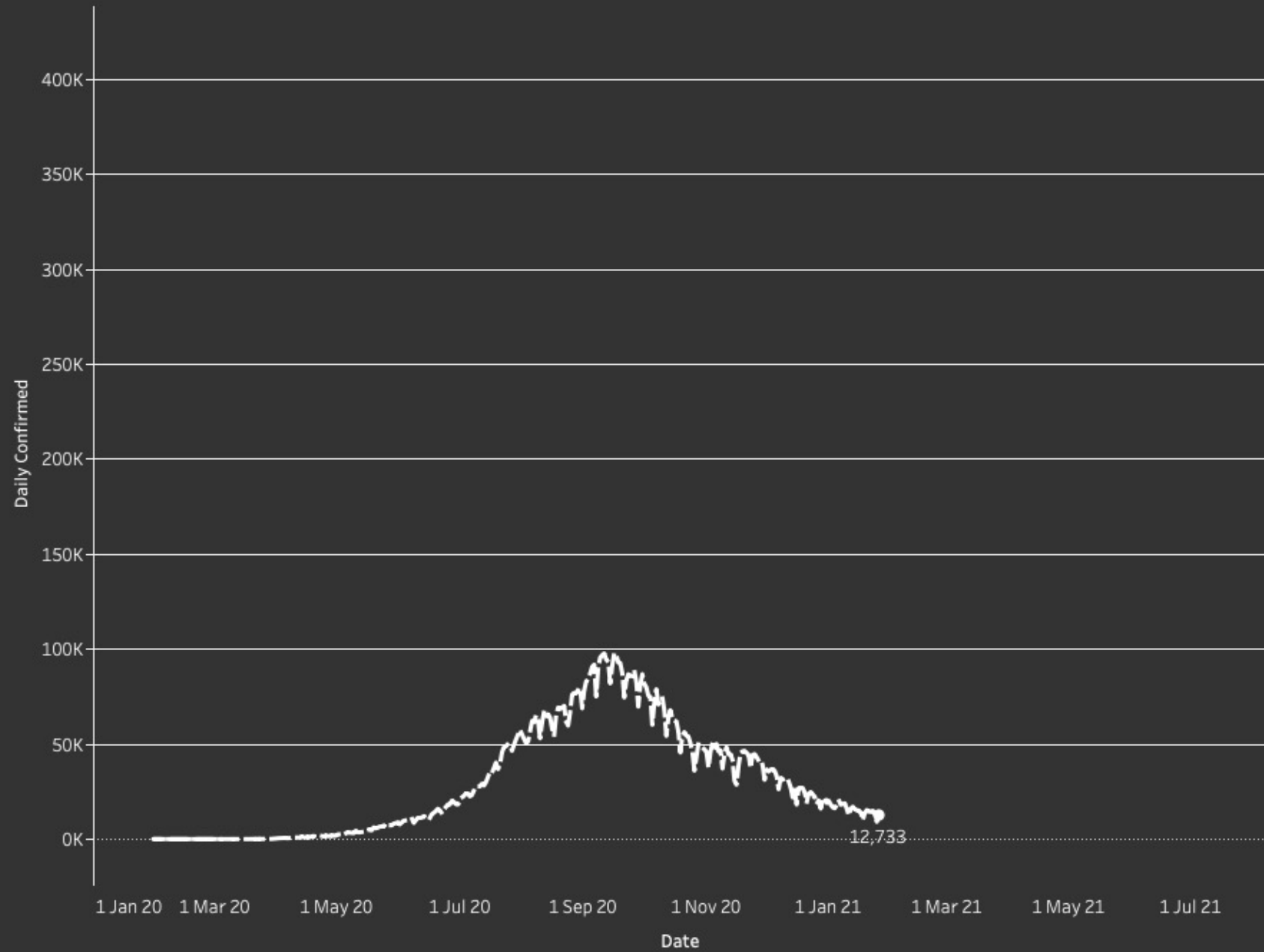
# COVID-19 Cases



The trend of sum of Daily Confirmed for Date . The data is filtered on Action (State1), which keeps 39 members.



## NEW CASES



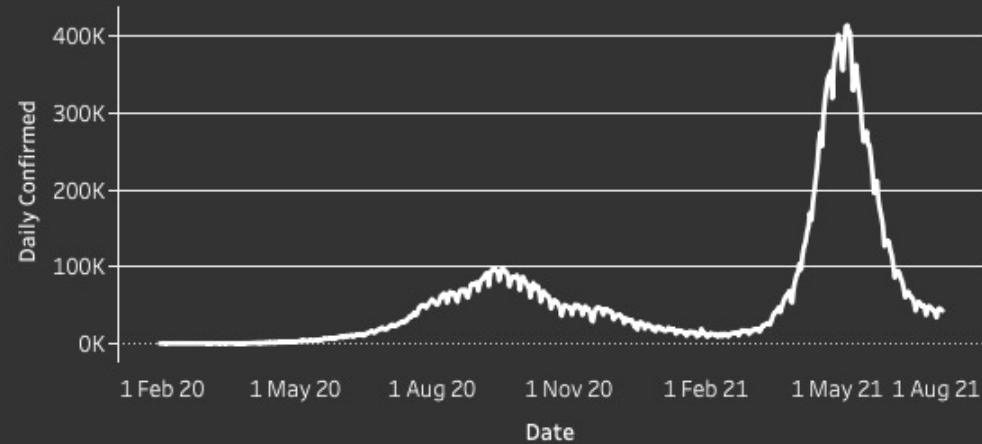
The plot of sum of Daily Confirmed for Date . The marks are labeled by sum of Daily Confirmed. The data is filtered on Action (State1), which keeps 39 members.

# Covid-19 India Dashboard

## Daily Summary

		Confirmed	New Cases	Active Case	Deceased	Recovered
Total Cases	9 July 2021	30,794,756	42,648	461,700	407,173	29,925,883

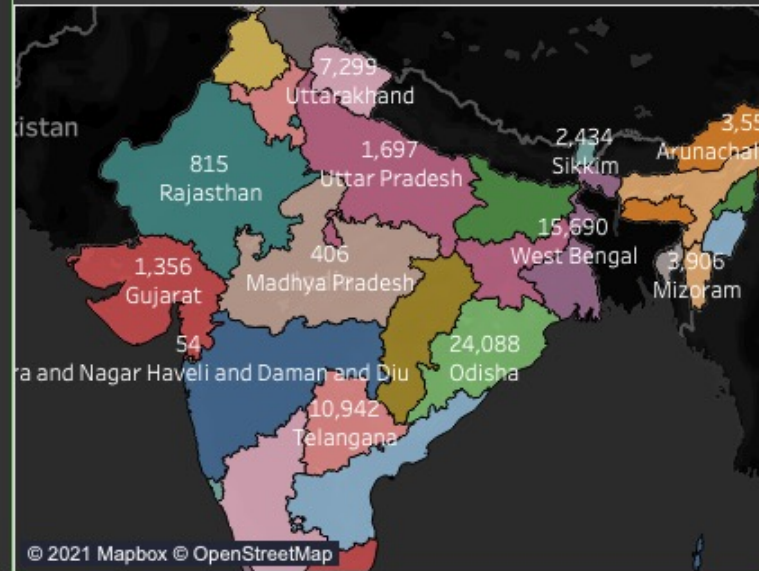
## COVID-19 Cases



## Table of COVID cases

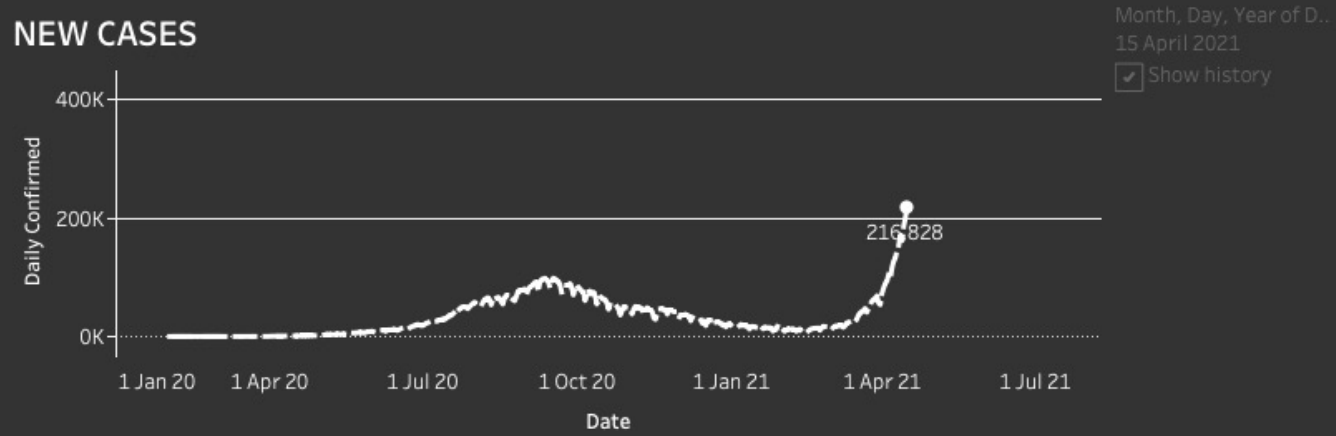
Month, Day..	State	Confirm..	Recovered	Deceased	Active Case
9 July 2021	Andaman and Nicobar ..	7,492	7,352	128	1
	Lakshadweep	10,002	9,690	49	26
	Dadra and Nagar Have..	10,583	10,525	4	5
	Ladakh	20,155	19,815	205	13
	Sikkim	21,965	19,219	312	2,43
	Mizoram	23,014	19,007	101	3,90
	Nagaland	25,787	23,587	507	1,69
	Arunachal Pradesh	39,085	35,342	186	3,55
	Meghalaya	53,670	48,380	899	4,39
	Chandigarh	61,811	60,901	809	10
	Tripura	69,547	64,603	706	4,23

## Active cases



# COVID-19 INDIA

## NEW CASES



## Statewise Active Cases in India - 15 April 2021

