



Overall



Vehicle Type



Revenue



Cancellation



Ratings

Date

1/2/1900



7/30/2024



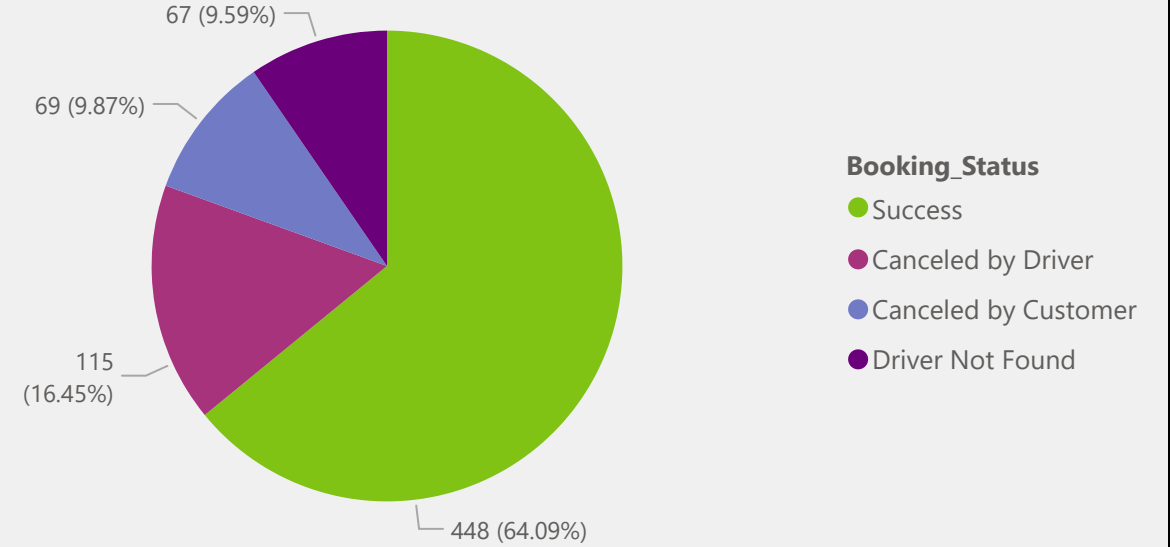
Total Bookings

699

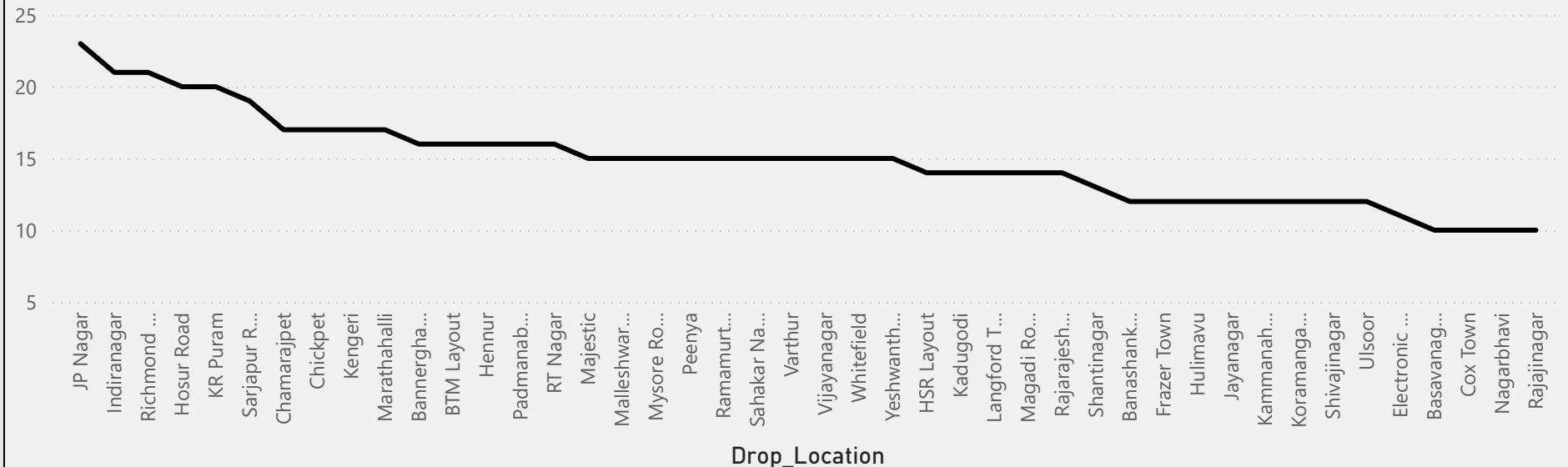
Total Bookings Values

448

Booking Status Breakdown



Ride Volume Over Time





Overall



Vehicle Type



Revenue



Cancellation



Ratings

1/2/1900



7/30/2024



Vehicle Type	Total Booking Value	Success Booking Value	Avg. Distance Travelled	Total Distance Travelled
 Prime Sedan	51K	34K	16.56	1623
 Prime SUV	123K	81K	13.75	1664
 Prime Plus	107K	71K	16.30	1483
 Mini	115K	34K	14.35	1521
 Auto	116K	72K	584.26	65K
 Bike	92K	61K	16.24	1348
 E-Bike	102K	67K	15.09	1343



Overall



Vehicle Type



Revenue

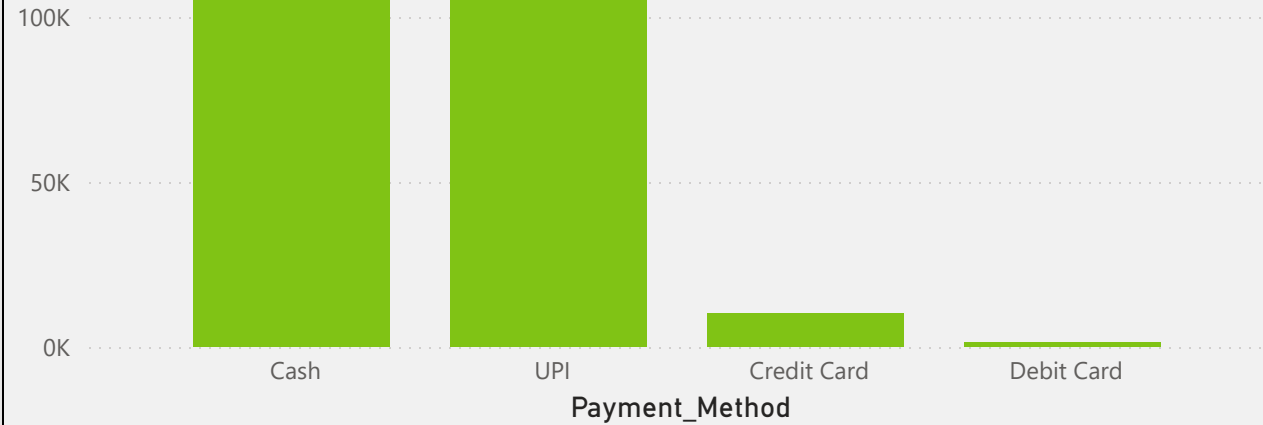


Cancellation



Ratings

Revenue by Payment Method



Date

1/2/1900



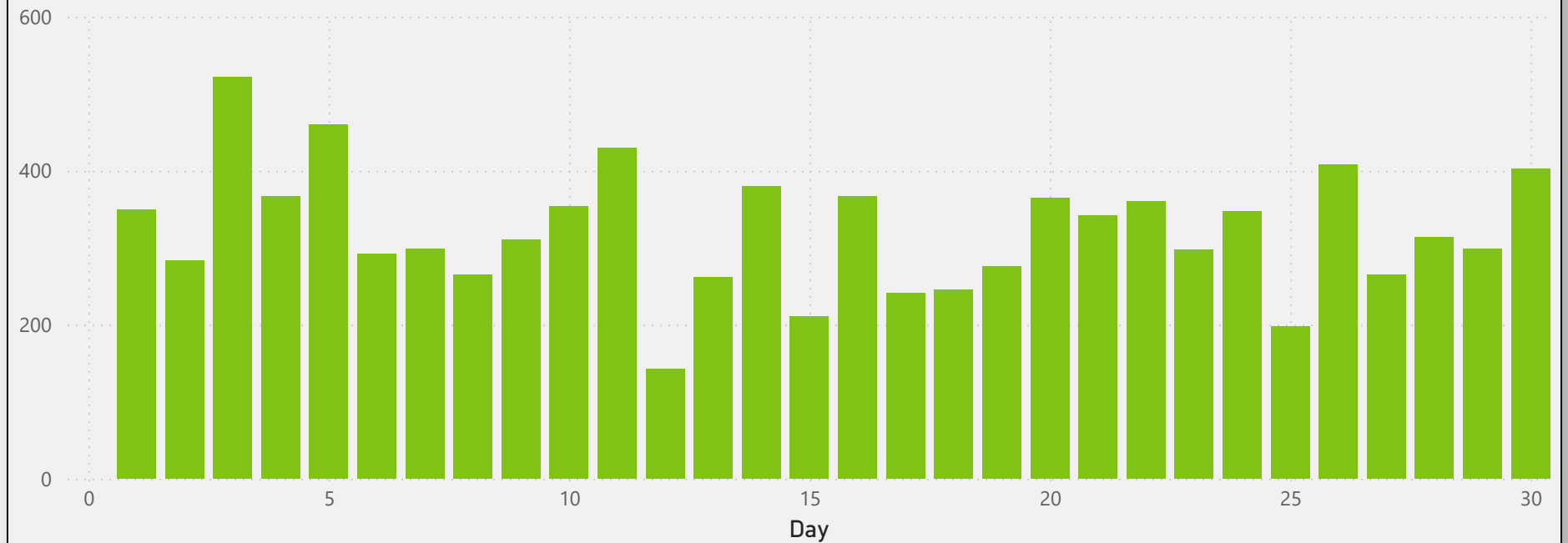
7/30/2024



Top 5 customer

Customer_ID	Booking_ID
CID162055	CNR9975925287
CID173858	CNR9998375791
CID184856	CNR9952584604
CID758267	CNR9970948492
CID908062	CNR9942066704

Ride Distance by Date





Overall



Vehicle Type



Revenue



Cancellation



Ratings

Date

1/2/1900



7/30/2024



Total Bookings

699

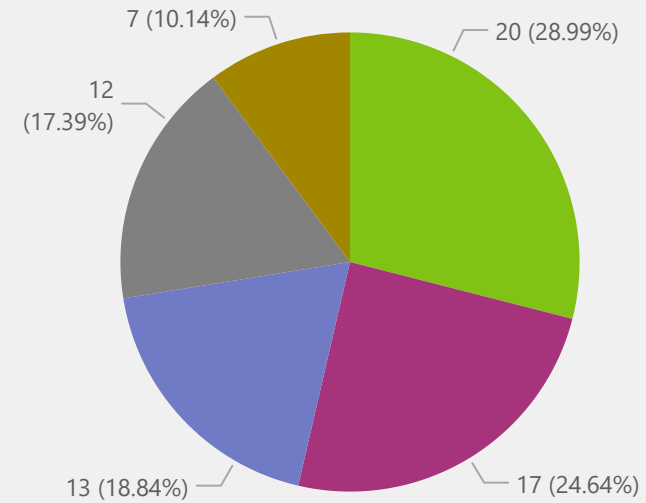
Succesed Bookings

448

Canceled Bookings

184

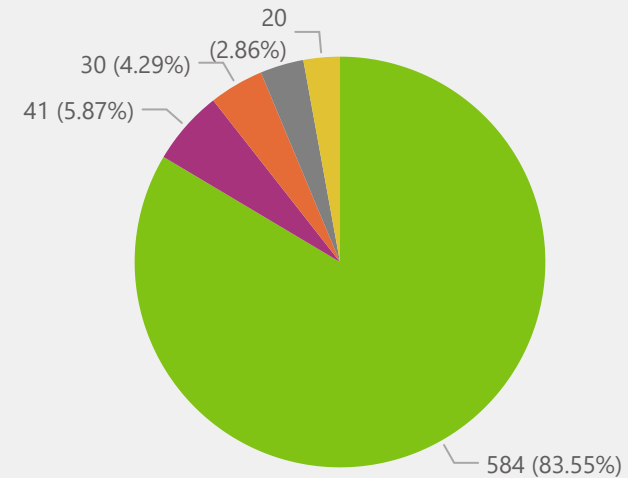
Canceled by Customer



Canceled_Rides_by_Custo...

- Driver is not moving tow...
- Driver asked to cancel
- AC is Not working
- Change of plans
- Wrong Address

Canceled by Driver



Canceled_Rides_by_Driver

- null
- Personal & Car related is...
- Customer related issue
- More than permitted pe...
- Customer was coughing...



Overall



Vehicle Type



Revenue



Cancellation



Ratings

Date

1/2/1900



7/30/2024



Driver Rating

Prime Sedan	Prime SUV	Prime Plus	Mini	Auto	Bike	E-Bike
3.97	4.01	4.05	4.00	3.93	3.99	4.02

Customer Rating

Prime Sedan	Prime SUV	Prime Plus	Mini	Auto	Bike	E-Bike
3.99	4.04	4.07	3.98	4.07	3.80	4.04