



Technology Trend Analysis

Shofa Wardatul Jannah

2023/01/17

OUTLINE



- Executive Summary
- Introduction
- Methodology
- Results
 - Visualization – Charts
 - Dashboard
- Discussion
 - Findings & Implications
- Conclusion
- Appendix

EXECUTIVE SUMMARY



- Current Technology Usage Trend
 - Language
 - Database
 - Platform
 - Web frame
- Future Technology Trend
 - Language
 - Database
 - Platform
 - Web frame
- Demographics Survey
- Country & Gender Difference

INTRODUCTION



- Analyze technology trend in software and web development among developers around the world
- Purpose of this Analysis
 - Identify the top programming languages, database, platform and web frame skills in demand
 - Identify skill requirements for future
 - Identify human resource gap in the industry
- Audience for this Presentation
 - Programmers
 - IT industry leaders
 - Computer science students

METHODOLOGY



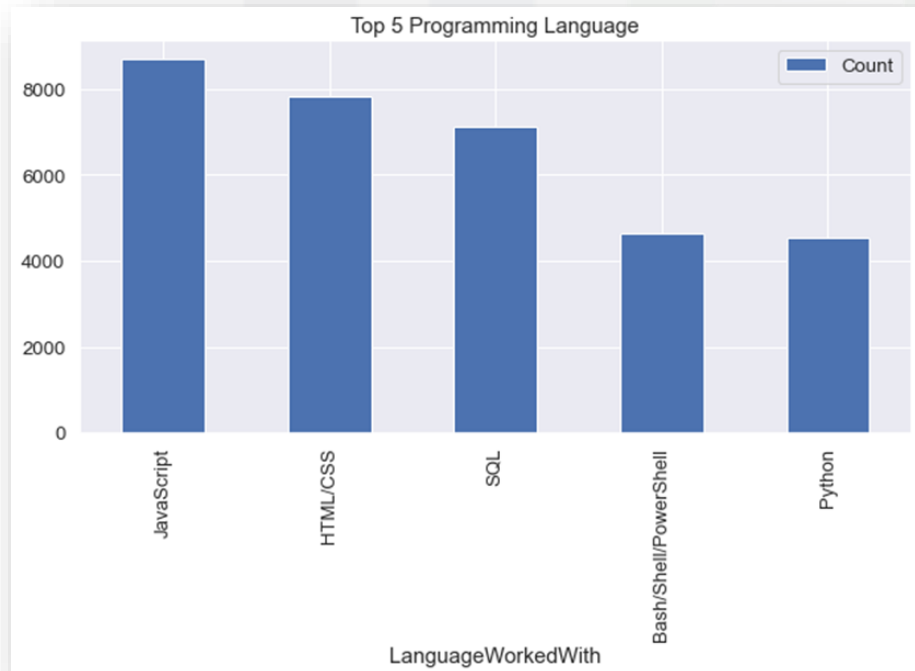
- Data Collection (Sources)
 - Stack overflow developer 2019 survey
 - GitHub job postings
 - Programming languages annual salary
- Data Wrangling
- Data Exploration
- Data Cleaning
- Data Visualization
 - Python matplotlib & turtle
 - IBM Cognos
- Presentation

RESULTS

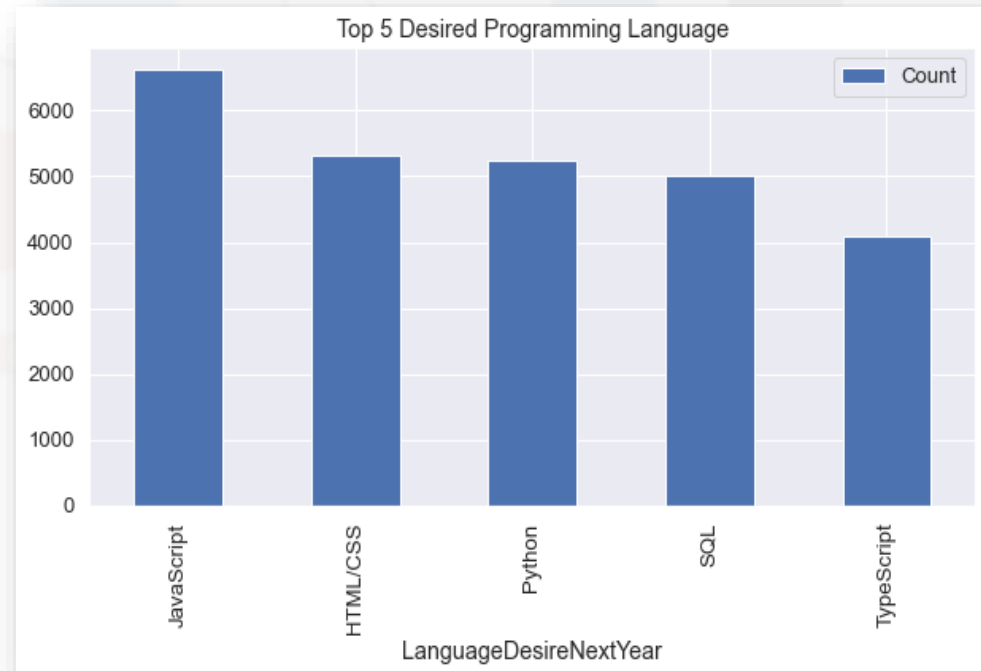
	Respondent	LanguageWorkedWith	LanguageDesireNextYear	DatabaseWorkedWith	DatabaseDesireNextYear	PlatformWorkedWith
0	4	C	C	MySQL	MySQL	Linux
1	4	C++	C#	SQLite	SQLite	Windows
2	4	C#	JavaScript	NaN	NaN	NaN
3	4	Python	SQL	NaN	NaN	NaN
4	4	SQL	NaN	NaN	NaN	NaN
...
74584	25142	Go	Python	NaN	NaN	NaN
74585	25142	HTML/CSS	R	NaN	NaN	NaN
74586	25142	PHP	NaN	NaN	NaN	NaN
74587	25142	Python	NaN	NaN	NaN	NaN
74588	25142	R	NaN	NaN	NaN	NaN

PROGRAMMING LANGUAGE TRENDS

Current Year



Next Year



PROGRAMMING LANGUAGE TRENDS - FINDINGS & IMPLICATIONS

Findings

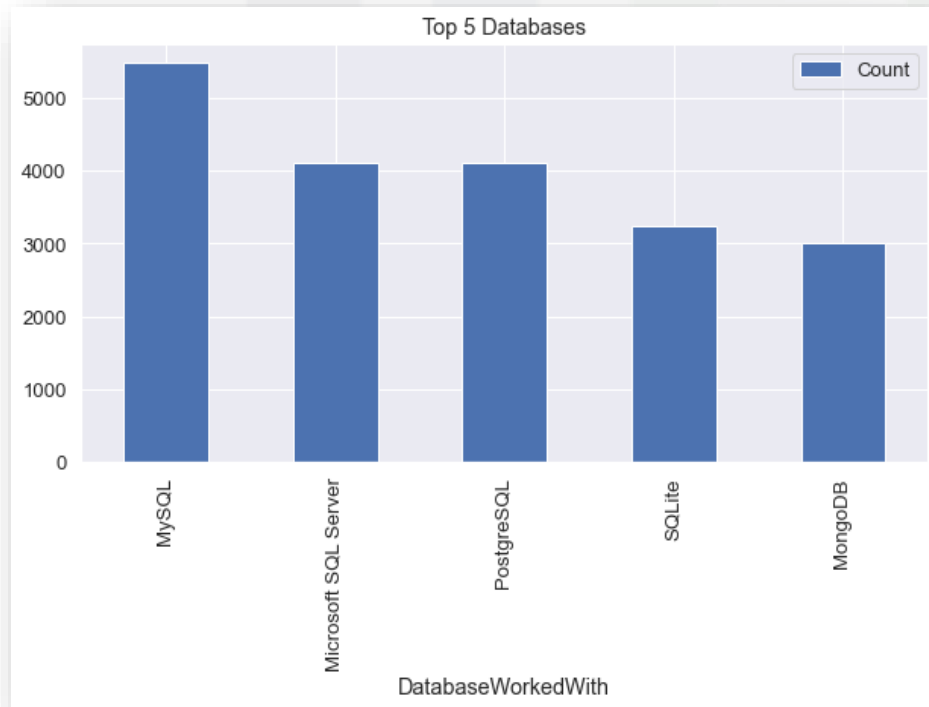
- JavaScript is top trending language in the world
- Python and TypeScript are becoming more and more popular
- HTML/CSS and SQL still has great portion in language usage trend

Implications

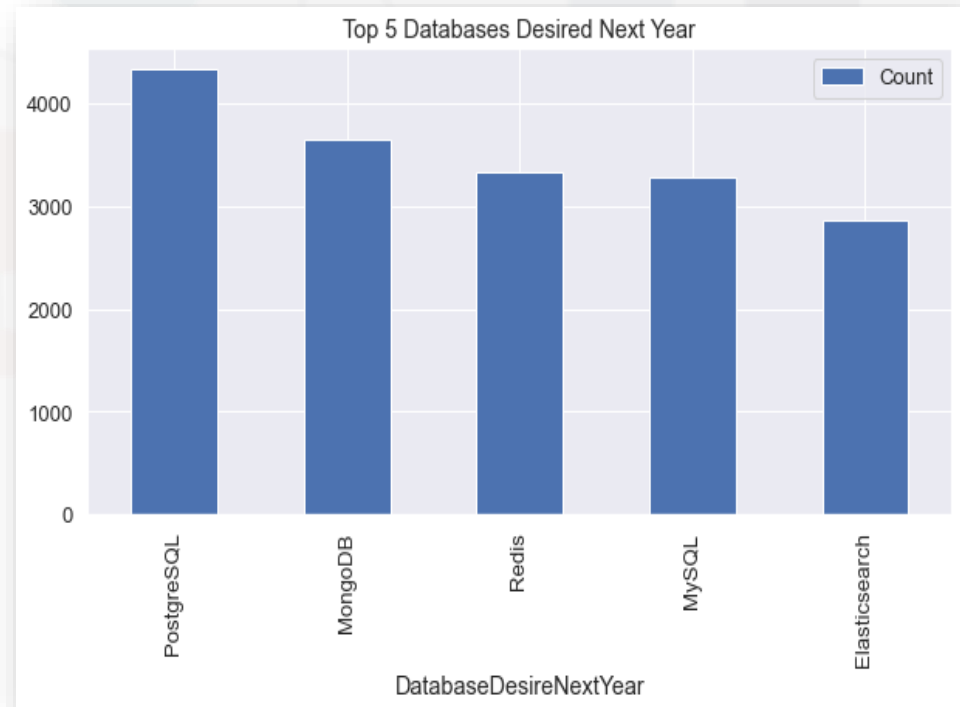
- Web developments and Web developers are still in high demands
- JavaScript and TypeScript are crucial to learn for developers
- Python is the new trending language, especially popular in AI fields

DATABASE TRENDS

Current Year



Next Year



DATABASE TRENDS - FINDINGS & IMPLICATIONS

Findings

- MySQL is the most popular database
- There are still a lot of companies using Microsoft SQL Server
- MongoDB and Redis are the most favorable NoSQL database

Implications

- Open-source databases like MySQL are still preferable
- Software development and Big Data technology still requires SQL
- NoSQL databases will make an impact for relational databases

DASHBOARD

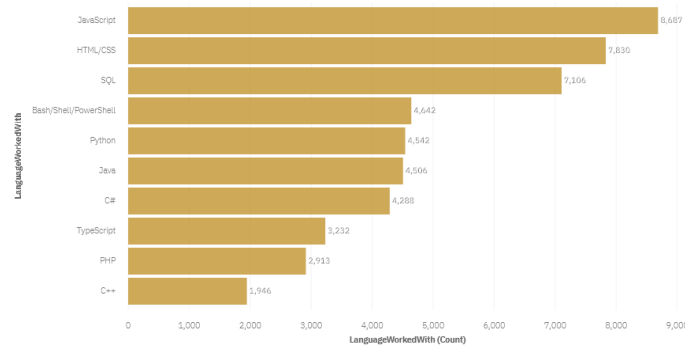


The permanent link of the read-only view of the Cognos dashboard:

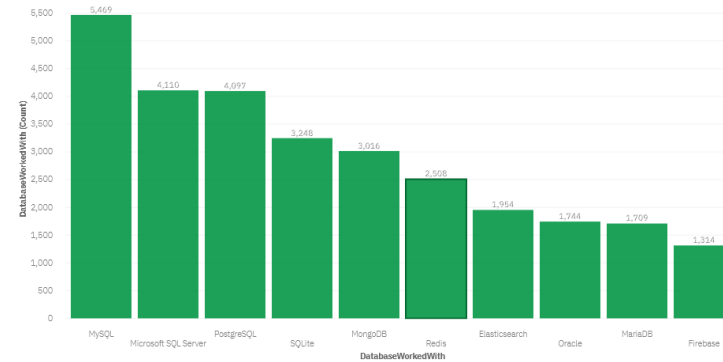
[Dashboard](#)

DASHBOARD TAB 1

Top 10 LanguageWorkedWith



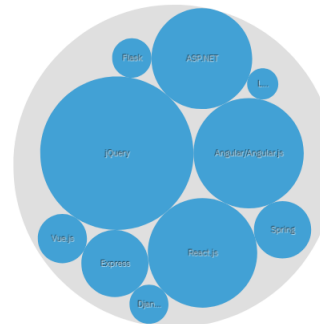

Top 10 DatabaseWorkedWith



PlatformWorkedWith



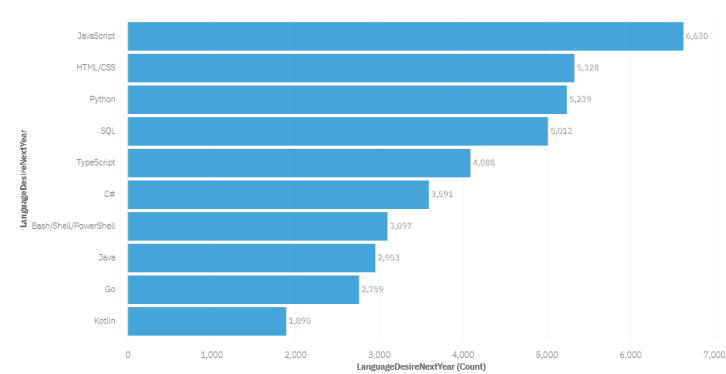
Top 10 WebFrameWorkedWith



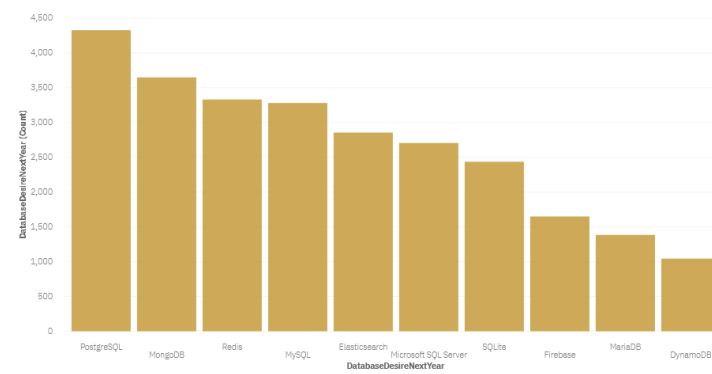
powered by IBM Cloud Pak for Data

DASHBOARD TAB 2

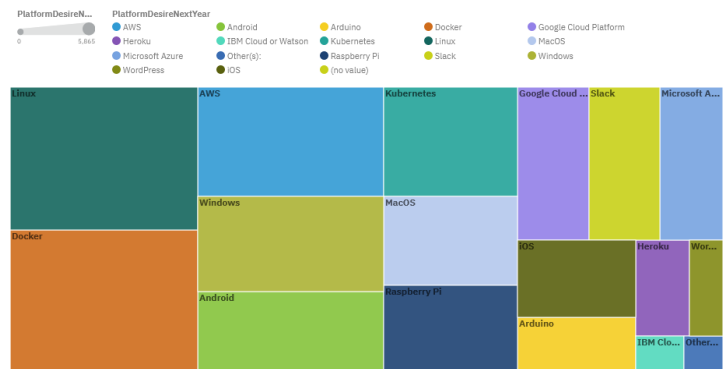
Top 10 LanguageDesireNextYear



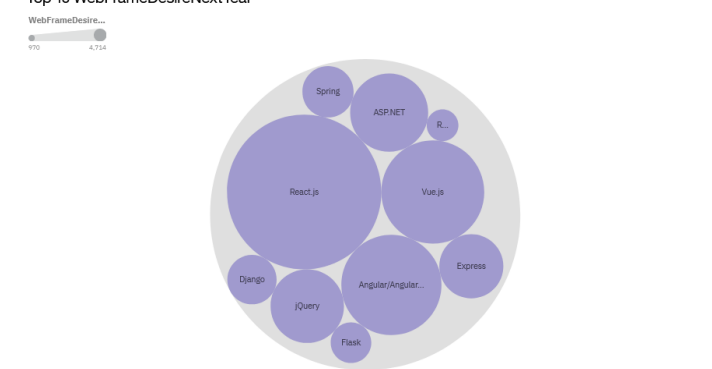
Top 10 DatabaseDesireNextYear



PlatformDesireNextYear

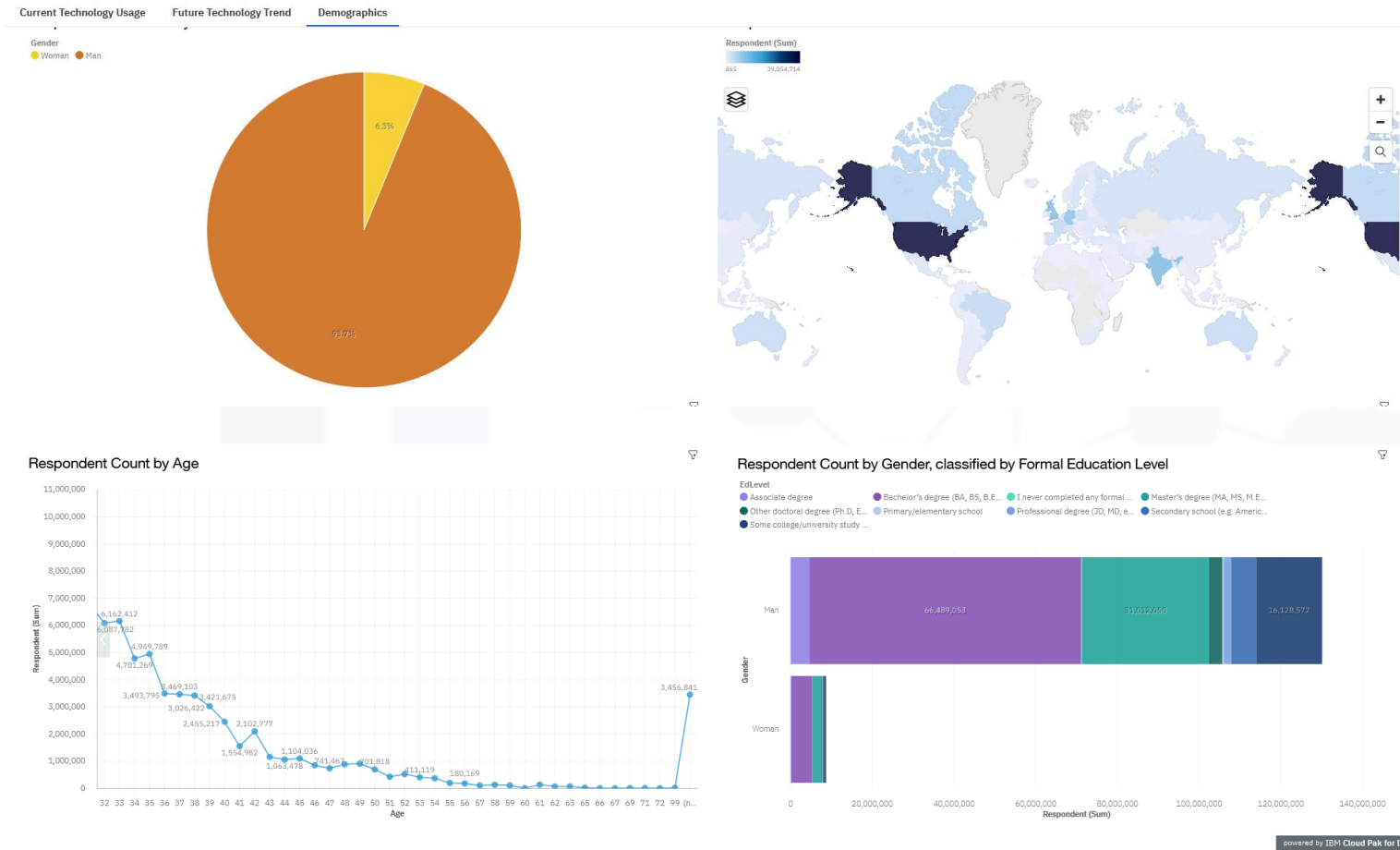


Top 10 WebFrameDesireNextYear



powered by IBM Cloud Pak for Data

DASHBOARD TAB 3



DISCUSSION

- Technology Usage Trend Now and Future
- Gender, Age and Education Discrimination in IT Industri

OVERALL FINDINGS & IMPLICATIONS

Findings

- Technology trends changes every year
- USA is the top technology country
- There are extreme gender and age discrimination
- Docker and AWS are the most popular platform

Implications

- Programmers should always follow the latest technology trends
- More countries should have the equal chance to be exposed to new technology
- Gender and Age should not be one of the concerns or benefits of Employment

CONCLUSION



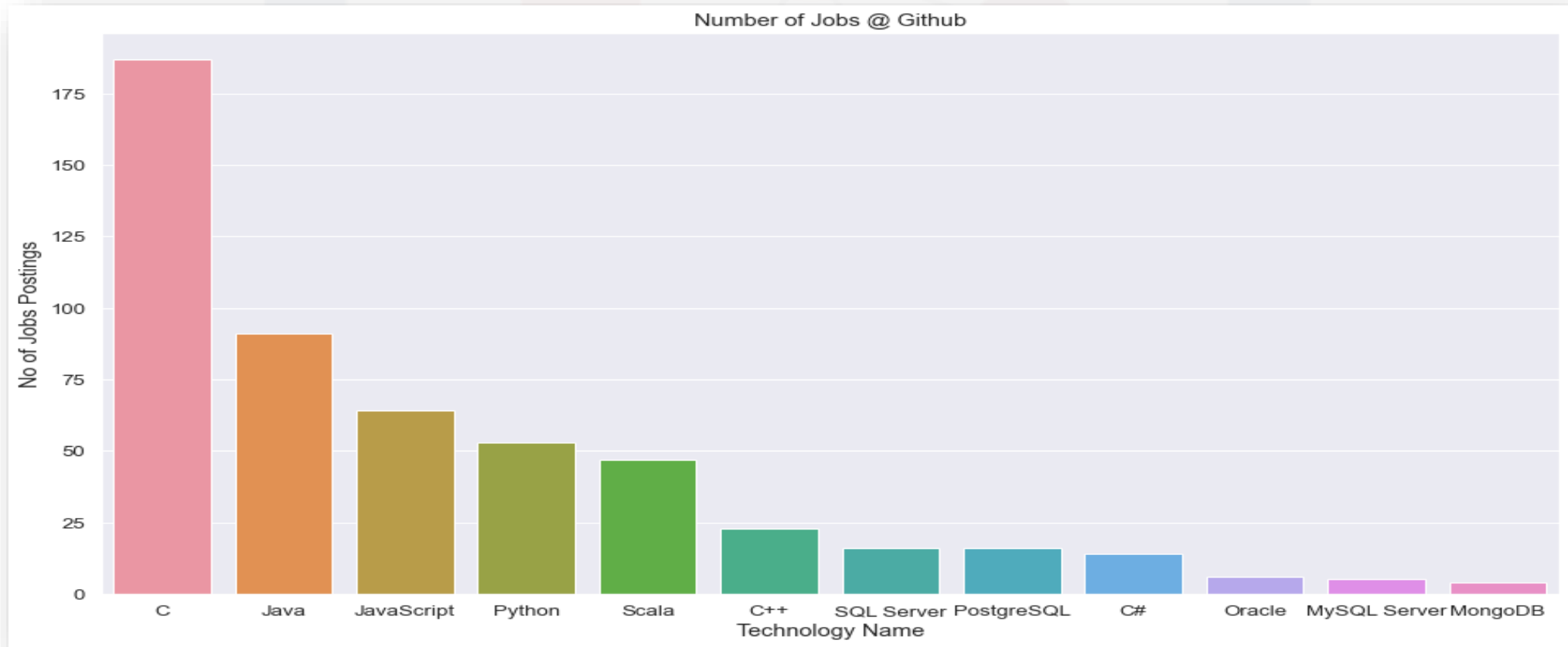
- IBM Cognos Dashboard Embedded (CDE) is an AI-fueled business intelligence service that supports the entire data analytics cycle, from discovery to operationalization. It provides users with data discovery capabilities to visually explore and interact with their data to identify the key insights for improving data driven decisions. Users can perform data discovery and then quickly assemble that information into interactive, visually appealing dashboards; all without the need of formal training.

APPENDIX

- Include any relevant additional charts, or tables that you may have created during the analysis phase.



JOB POSTINGS



POPULAR LANGUAGES

