



MAKEUP WEBSITE SALES

In Saudi Arabia

2021 - 2023

Sales Report



Home



Best / Worst Sellers



Year

2021

2022

2023

Month

Jan

Jan 2023

Mon Tue Wed Thu Fri Sat Sun

						1
2	3	4	5	6	7	8
9	10	11	12	13	14	15
16	17	18	19	20	21	22
23	24	25	26	27	28	29
30	31					

Total Revenue

1.25M ﷼

▼ -33.5% | -629.9k



Total Order

263

▼ -16.7% | -7.1k



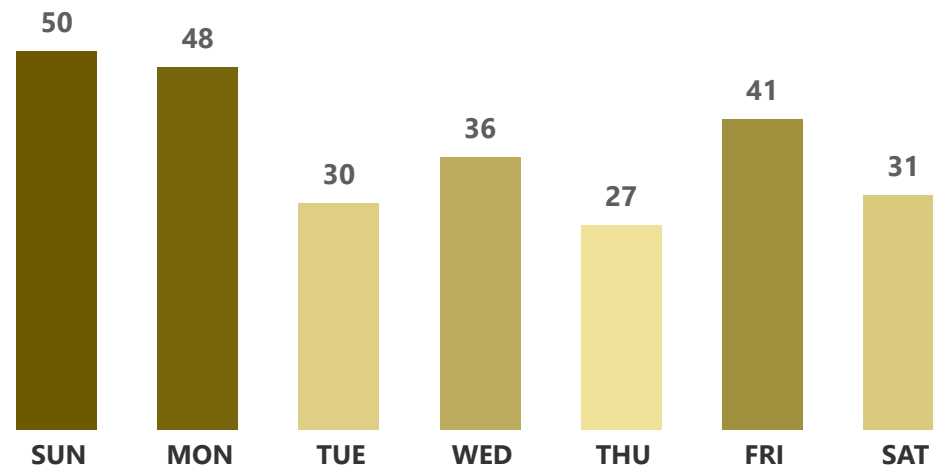
Total Quantity...

1365

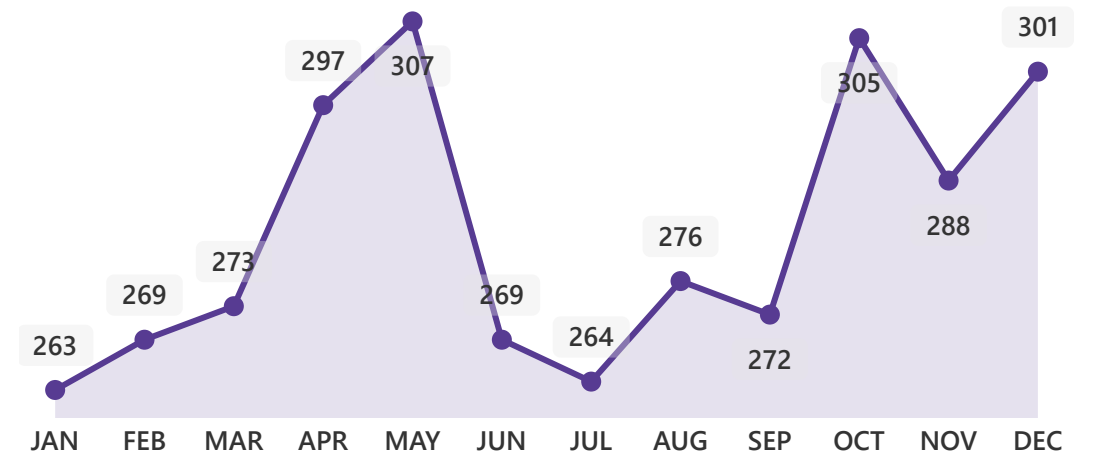
▼ -22.1% | -3.4k



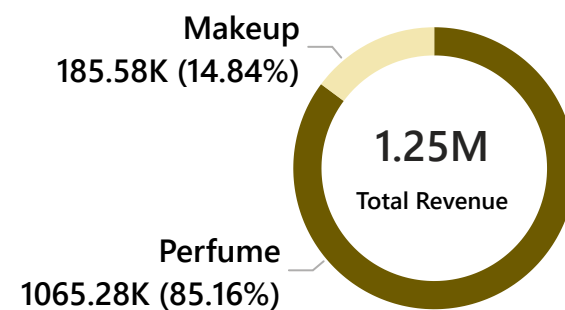
Daily Trend for Total Orders



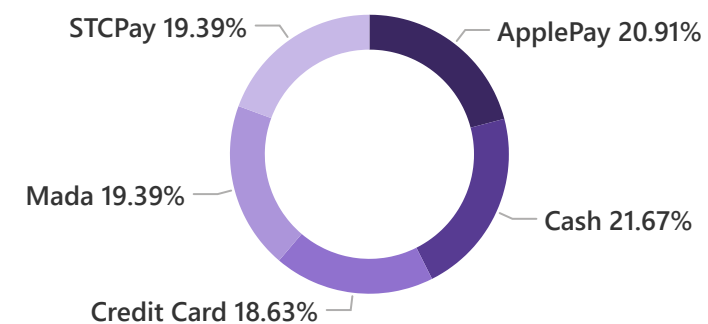
Monthly Trend for Total Orders



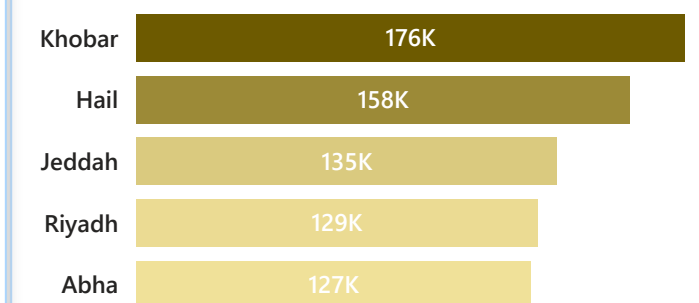
% of Sales by Category



% of Total Orders by Payment Method



Top 5 City by Total Revenue





MAKEUP WEBSITE SALES

In Saudi Arabia

2021 - 2023

Sales Report



Home



Best / Worst Sellers



Year

2021

2022

2023

Month

Jan

Jan 2023

Mon Tue Wed Thu Fri Sat Sun

						1
2	3	4	5	6	7	8
9	10	11	12	13	14	15
16	17	18	19	20	21	22
23	24	25	26	27	28	29
30	31					

Total Revenue

1.25M ﷵ

▼ -33.5% | -629.9k



Total Order

263

▼ -16.7% | -7.1k




Total Quantity...

1365

▼ -22.1% | -3.4k



Top 5 Products by Revenue



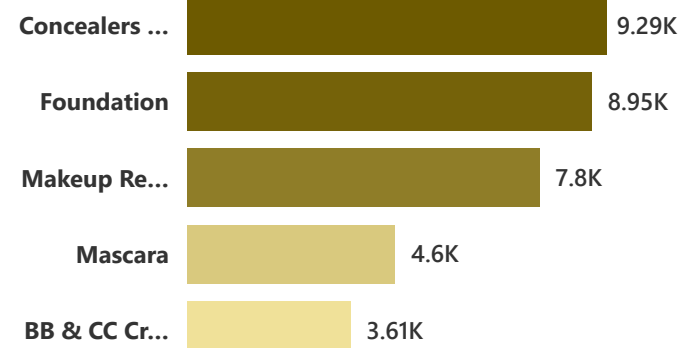
Top 5 Products by Quantity



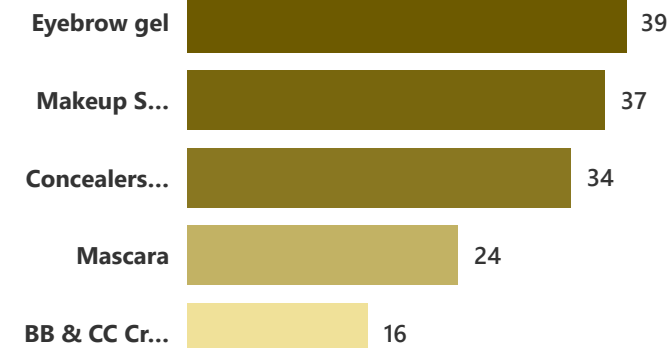
Top 5 Products by Total Orders



Bottom 5 Products by Revenue



Bottom 5 Products by Quantity



Bottom5 Products by Orders

