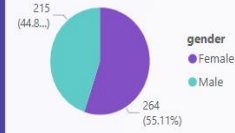




STROKE ANALYSIS

gender hypertension
pie



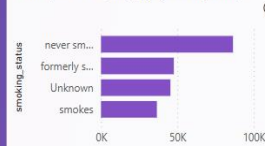
age by bmi gauge

Showing results for Total bmi and age as gauge



sum of age by
smoking status stacked

Showing results for sum of age by smoking status



479

Sum of hypertension

248

Sum of stroke

sum of age by
ever married line

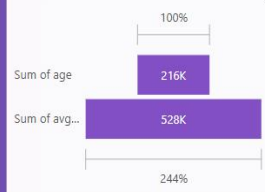


hear disease by
smoking status
stacked column

Showing Smoking status and total heart results for disease as stacked column chart



age avg glucose level
funnel



275

Sum of heart_disease

527.70K

Sum of avg_glucose_level