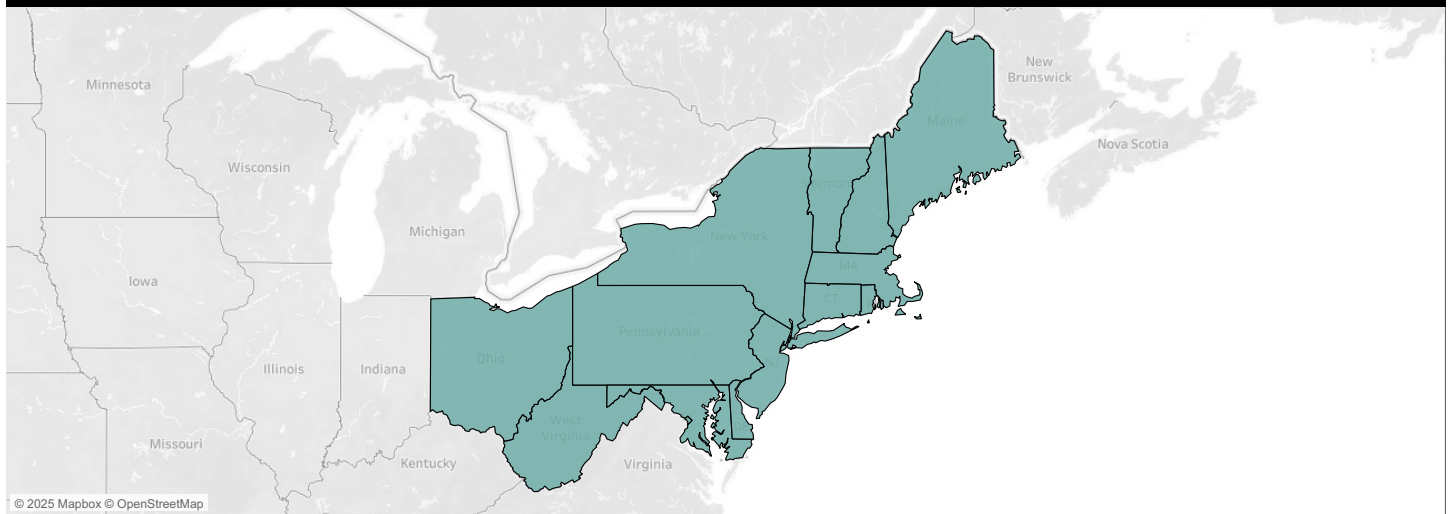
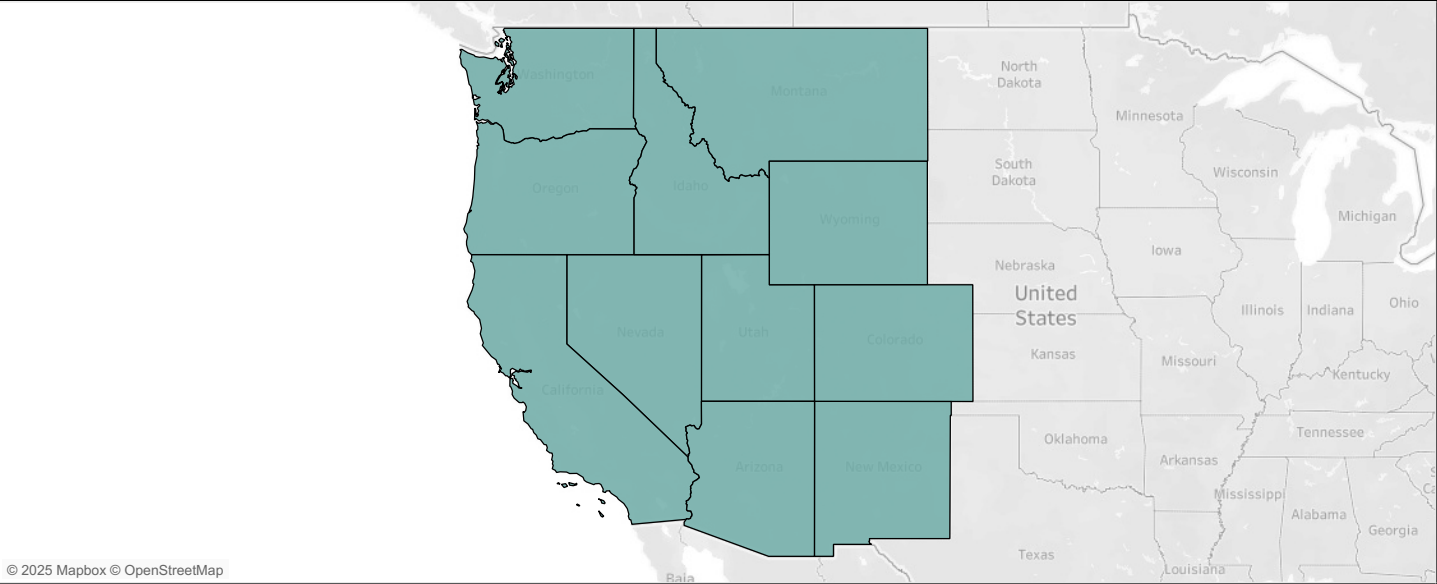


Primary Map



Secondary Map



© 2025 Mapbox © OpenStreetMap

Primary
region

East
First
Order
Date: 1/
5/2014
Total
Sales: \$
678,781
Average
Sales
per
Order:
\$238.3
No.of Cu
stomers
: 674
No.of
Orders:
1,401
No.of Pr
oducts
in Sale:
1,415

Abc

Seconda
ry
Region

West

First

Order

Date: 1/

6/2014

Total

Sales: \$

725,458

Average

Sales

per

Order:

\$226.5

No.of Cu

stomers

: 686

No.of

Orders:

1,611

No.of Pr

oducts

in Sale:

1,503

Abc


Secondary Table

Sub-Category	Maximum ..	Minimum ..	Total Sales
Accessories	\$3,347.37	\$0.99	\$61,114.12
Appliances	\$2,518.29	\$2.60	\$30,236.34
Art	\$1,113.02	\$1.41	\$9,212.07
Binders	\$5,083.96	\$1.08	\$55,961.11
Bookcases	\$3,406.66	\$48.58	\$36,004.12
Chairs	\$2,803.92	\$40.78	#####
Copiers	\$13,999.96	\$299.99	\$49,749.24
Envelopes	\$419.90	\$4.08	\$4,118.10
Fasteners	\$93.36	\$1.81	\$923.22
Furnishings	\$1,049.20	\$3.48	\$30,072.73
Labels	\$786.48	\$2.61	\$5,078.73
Machines	\$4,799.98	\$11.56	\$42,444.12
Paper	\$733.95	\$4.28	\$26,663.72
Phones	\$4,158.91	\$5.56	\$98,684.35
Storage	\$1,856.19	\$5.98	\$70,532.85
Supplies	\$8,187.65	\$5.84	\$18,127.12
Tables	\$3,610.85	\$24.37	\$84,754.56

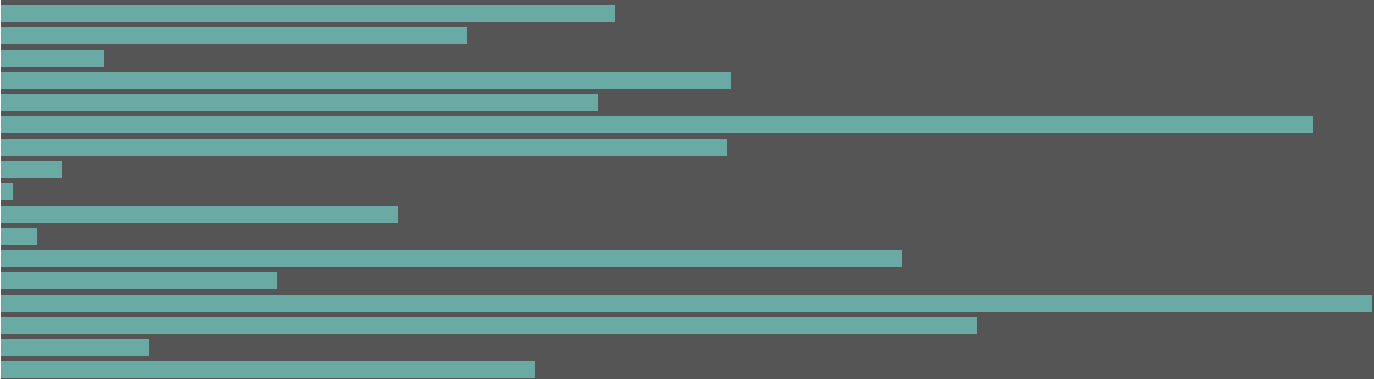
Primary Table

Sub-Category	Maximum Sales	Minimum Sales	Total Sales
Accessories	\$2,309.65	\$2.97	\$45,033.37
Appliances	\$2,625.12	\$2.22	\$34,188.47
Art	\$289.20	\$1.50	\$7,485.76
Binders	\$4,355.17	\$0.85	\$53,498.00
Bookcases	\$4,404.90	\$35.49	\$43,819.33
Chairs	\$4,416.17	\$47.99	\$96,260.68
Copiers	\$11,199.97	\$479.98	\$53,219.46
Envelopes	\$361.92	\$2.04	\$4,375.87
Fasteners	\$40.67	\$1.24	\$819.72
Furnishings	\$1,049.20	\$2.96	\$29,071.38
Labels	\$122.12	\$3.15	\$2,602.93
Machines	\$9,099.93	\$12.59	\$66,106.17
Paper	\$447.84	\$3.38	\$20,172.60
Phones	\$4,548.81	\$2.97	#####
Storage	\$2,934.33	\$8.38	\$71,612.58
Supplies	\$4,663.74	\$3.49	\$10,760.12
Tables	\$2,065.32	\$27.41	\$39,139.81


Secondary Barchart



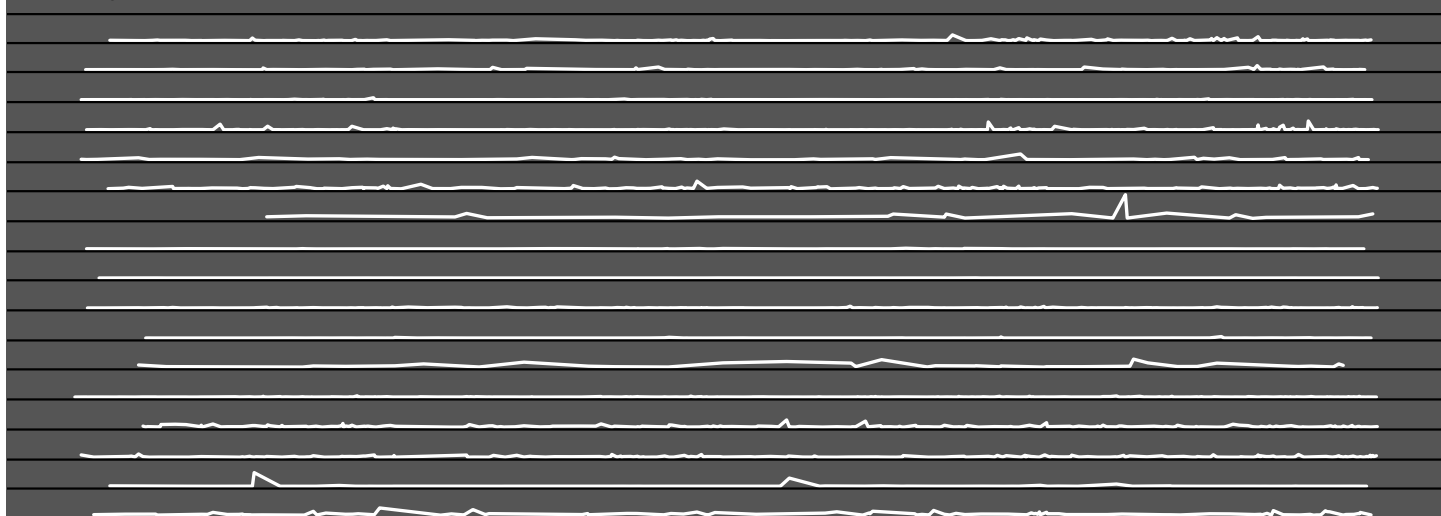
Primary Barchart



Primary Linechart



Secondary Linechart



Sales Comparisons by Regions

Primary Re.. East

Primary region

East

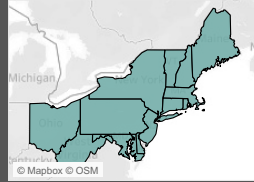
First Order Date: 1/5/2014

Total Sales: \$678,781

Average Sales per Order: \$238.3

No.of Customers: 674

No.of Orders: 1,401



Secondary Region

West

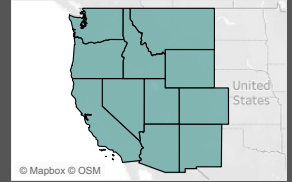
First Order Date: 1/6/2014



































































Total Sales: \$725,458

Average Sales per Order: \$226.5

No.of Customers: 686

No.of Orders: 1,611



Sub-Category	Maximum Sales	Minimum Sales	Total sales			Sub-Category	Maximum Sales	Minimum Sales	Total Sales		
Accessories	\$3,347.37	\$0.99	\$61,114.12			Accessories	\$2,309.65	\$2.97	\$45,033.37		
Appliances	\$2,518.29	\$2.60	\$30,236.34			Appliances	\$2,625.12	\$2.22	\$34,188.47		
Art	\$1,113.02	\$1.41	\$9,212.07			Art	\$289.20	\$1.50	\$7,485.76		
Binders	\$5,083.96	\$1.08	\$55,961.11			Binders	\$4,355.17	\$0.85	\$53,498.00		
Bookcases	\$3,406.66	\$48.58	\$36,004.12			Bookcases	\$4,404.90	\$35.49	\$43,819.33		
Chairs	\$2,803.97	\$40.78	\$101,781.33			Chairs	\$4,416.17	\$47.39	\$96,250.68		
Copiers	\$13,999.96	\$299.99	\$49,749.24			Copiers	\$11,199.87	\$479.98	\$53,219.46		
Envelopes	\$419.90	\$4.08	\$4,118.10			Envelopes	\$361.92	\$2.04	\$4,375.87		
Fasteners	\$93.36	\$1.81	\$923.22			Fasteners	\$40.67	\$1.24	\$819.72		
Furnishings	\$1,049.20	\$3.48	\$30,072.73			Furnishings	\$1,049.20	\$2.96	\$29,071.38		
Labels	\$786.48	\$2.61	\$5,078.73			Labels	\$122.12	\$3.15	\$2,602.93		
Machines	\$4,799.98	\$11.56	\$42,444.12			Machines	\$9,099.93	\$12.59	\$66,106.17		
Paper	\$733.95	\$4.28	\$26,663.72			Paper	\$447.84	\$3.38	\$20,172.60		
Phones	\$4,158.91	\$5.56	\$98,684.35			Phones	\$4,548.81	\$2.97	\$100,614.98		
Storage	\$1,856.19	\$5.98	\$70,532.85			Storage	\$2,934.33	\$8.38	\$71,612.58		
Supplies	\$8,187.65	\$5.84	\$18,127.12			Supplies	\$4,663.74	\$3.49	\$10,760.12		
Tables	\$3,610.85	\$24.37	\$84,754.56			Tables	\$2,065.32	\$27.41	\$39,139.81	