

BANK LOAN REPORT | SUMMARY



SUMMARY

OVERVIEW

DETAIL

State

All

Grade

All

Purpose

All

Total Loan Applications

38.6K

MTD

4.3K

MOM

6.9%

Total Funded Amount

\$435.8M

MTD

\$54.0M

MOM

13.0%

Total Received Amount

\$473.1M

MTD

\$58.1M

MOM

15.8%

Average Interest Rate

12.0%

MTD

12.4%

MOM

3.5%

Average DTI

13.3%

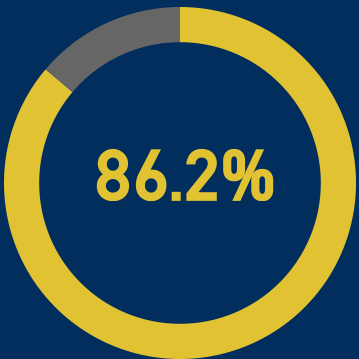
MTD

13.7%

MOM

2.7%

GOOD LOAN ISSUED



Good Loan Applications

33K

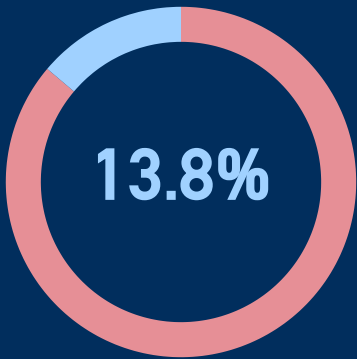
Good Loan Funded Amount

\$370.2M

Good Loan Total Received

\$435.8M

BAD LOAN ISSUED



Bad Loan Applications

5K

Bad Loan Funded Amount

\$65.5M

Bad Loan Total Received

\$37.3M

LOAN STATUS

Loan Status	Total Loan Applications	Total Funded Amount	Total Amount Received	MTD Funded Amount	MTD Received Amount	Avg Interest Rate	Avg DTI
Fully Paid	32145	\$35,13,58,350	\$41,15,86,256	\$4,13,02,025	\$4,78,15,851	11.64%	13.17%
Charged Off	5333	\$6,55,32,225	\$3,72,84,763	\$87,32,775	\$53,24,211	13.88%	14.00%
Current	1098	\$1,88,66,500	\$2,41,99,914	\$39,46,625	\$49,34,318	15.10%	14.72%
Grand Total	38576	\$43,57,57,075	\$47,30,70,933	\$5,39,81,425	\$5,80,74,380	12.05%	13.33%

BANK LOAN REPORT | OVERVIEW



SUMMARY

OVERVIEW

DETAIL

Select Measure

Total Loan Applications

State

All

Grade

All

Good vs Bad Loan

All

Total Loan Applications

38.6K

MTD

4.3K

MOM

6.9%

Total Funded Amount

\$435.8M

MTD

\$54.0M

MOM

13.0%

Total Received Amount

\$473.1M

MTD

\$58.1M

MOM

15.8%

Average Interest Rate

12.0%

MTD

12.4%

MOM

3.5%

Average DTI

13.3%

MTD

13.7%

MOM

2.7%

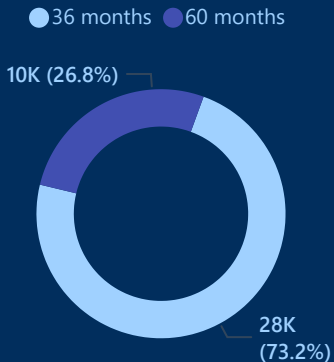
Total Loan Applications by Month



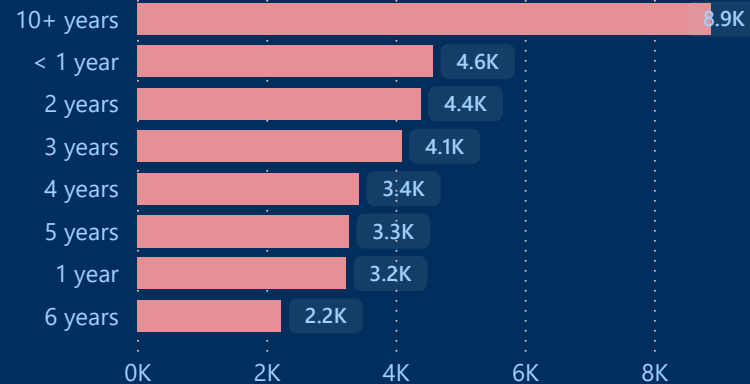
Total Loan Applications by State



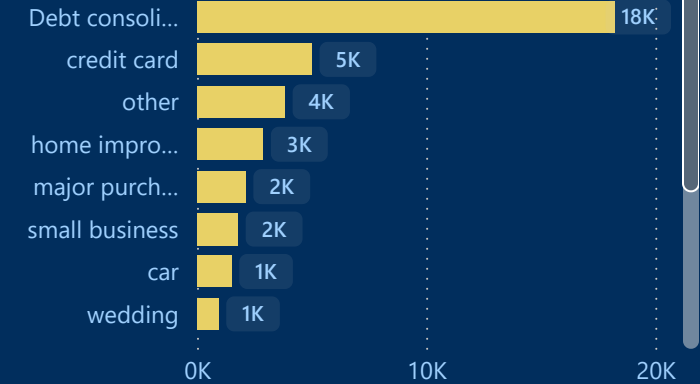
Total Loan Applications by Term



Total Loan Applications by Employee Length



Total Loan Applications by Purpose



Total Loan Applications by Home Ownership



BANK LOAN REPORT | DETAIL



SUMMARY

OVERVIEW

DETAIL

State

All



Grade

A



Good vs Bad Loan

All



Total Loan Applications

552

MTD

0.1K

MOM

41.7%

Total Funded Amount

\$4.4M

MTD

\$0.6M

MOM

53.6%

Total Received Amount

\$2.5M

MTD

\$0.3M

MOM

68.5%

Average Interest Rate

7.6%

MTD

7.5%

MOM

-3.1%

Average DTI

13.3%

MTD

13.9%

MOM

8.7%

Id	Purpose	Home Ownership	Grade	Sub Grade	Issue Date	Funded Amount	Interest Rate	Installation	Amount Received
190811	moving	RENT	A	A3	07 December 2021	\$2,000	0.08	62.45	\$1,111
207910	car	MORTGAGE	A	A2	08 January 2021	\$2,225	0.07	69.14	\$2,508
209349	Debt consolidation	MORTGAGE	A	A4	08 January 2021	\$7,200	0.08	225.86	\$7,309
212894	Debt consolidation	OWN	A	A3	08 January 2021	\$3,250	0.08	101.47	\$1,709
218331	major purchase	RENT	A	A3	08 January 2021	\$10,000	0.08	312.22	\$7,985
235269	other	RENT	A	A5	08 January 2021	\$18,000	0.08	567.22	\$13,270
291461	Debt consolidation	RENT	A	A4	08 March 2021	\$10,000	0.08	314.85	\$6,208
296068	educational	MORTGAGE	A	A4	08 March 2021	\$8,000	0.08	251.88	\$3,022
339477	other	MORTGAGE	A	A3	08 April 2021	\$10,000	0.08	70.51	\$1,972
347505	home improvement	MORTGAGE	A	A4	08 May 2021	\$6,825	0.08	149.55	\$5,113
351860	major purchase	RENT	A	A3	08 July 2021	\$7,000	0.08	219.36	\$4,925
352072	other	MORTGAGE	A	A5	08 July 2021	\$7,500	0.09	237.21	\$4,027
357883	other	OWN	A	A4	08 October 2021	\$6,600	0.09	210.10	\$3,376
358312	small business	RENT	A	A5	08 October 2021	\$10,500	0.09	335.76	\$1,675
358372	educational	RENT	A	A3	08 October 2021	\$9,500	0.08	297.70	\$3,295
360903	credit card	RENT	A	A4	08 November 2021	\$3,000	0.09	95.50	\$1,068
362393	small business	MORTGAGE	A	A5	08 December 2021	\$18,000	0.09	425.30	\$13,972