

Location

All

Size

All

Item Type

All

1.20M

TOTAL SALES



140.99

AVG SALES



8523

NO OF ITEMS

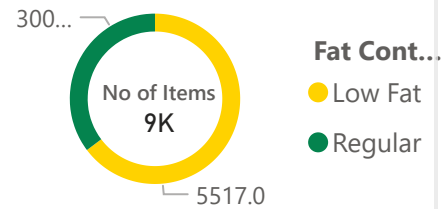


3.92

AVG RATING

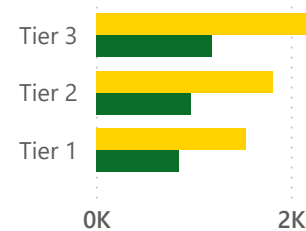


### Fat Content



### FATS by Outlet Location

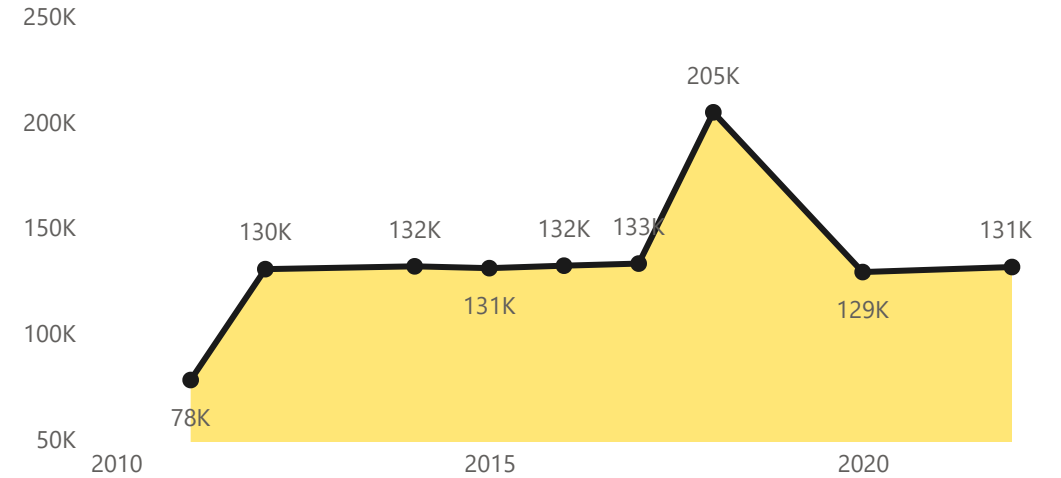
Low Fat Regular



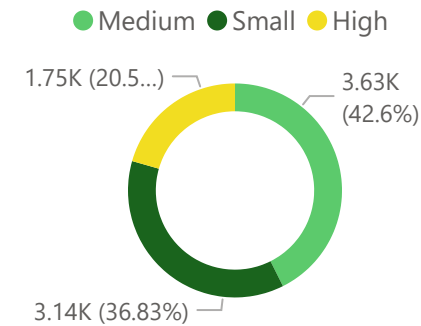
### Sum of Sales by Item Type



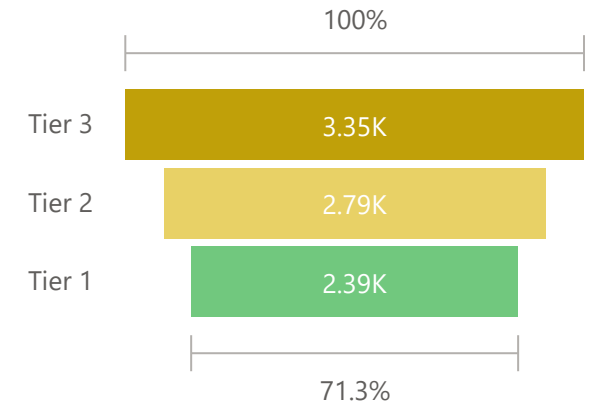
### Sum of Sales by Outlet Establishment Year



### Outlet Size



### Outlet Location Type



### Outlet Type

Outlet Type	Total Sales	No of Items	Avg Sales	Avg Rating	Item Visibility
Supermarket Type1	\$788K	5577	\$141	4	0.06
Grocery Store	\$152K	1083	\$140	4	0.10
Supermarket Type2	\$131K	928	\$142	4	0.06
Supermarket Type3	\$131K	935	\$140	4	0.06