

SALES DASHBOARD

2019



CITY

All



34,492.04K

REVENUE



209.08K

SALES QTY



58.83%

PROFIT MARGIN

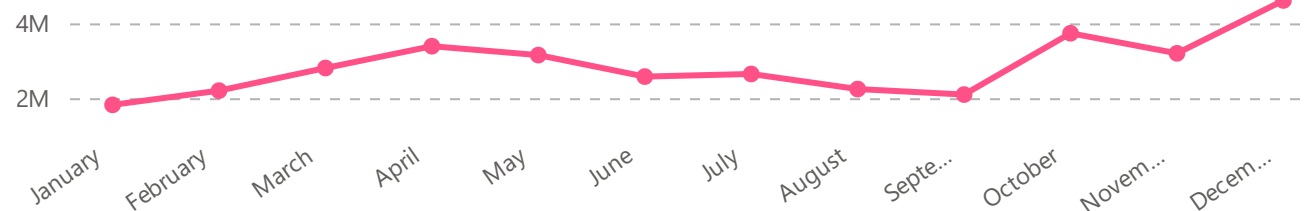
PRODUCT

All

MONTH

- ☐ January
- ☐ February
- ☐ March
- ☐ April
- ☐ May

SALES BY MONTH



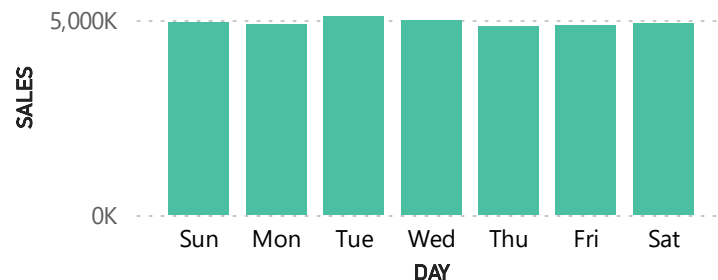
TOP 5 CITIES BY SALES




DAY

- ☐ Sun
- ☐ Mon
- ☐ Tue
- ☐ Wed
- ☐ Thu
- ☐ Fri

WEEKLY SALES DISTRIBUTION BY WEEKDAY



TOP 5 PRODUCTS MY SALES COUNT



TOP 5 BEST SELLING PRODUCTS

