

blinkit

Last Minute App

Year

All

Fat Content

Low Fat

Regular

Rating

1

4

2

5

3

\$1.2M

Total Sales



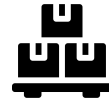
\$141

Average Sales



9K

No of Items

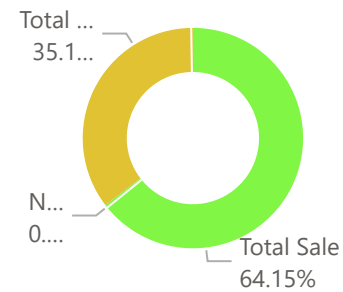


3.9

Average of Rating

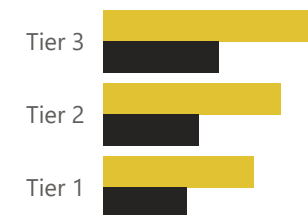


sales by fat

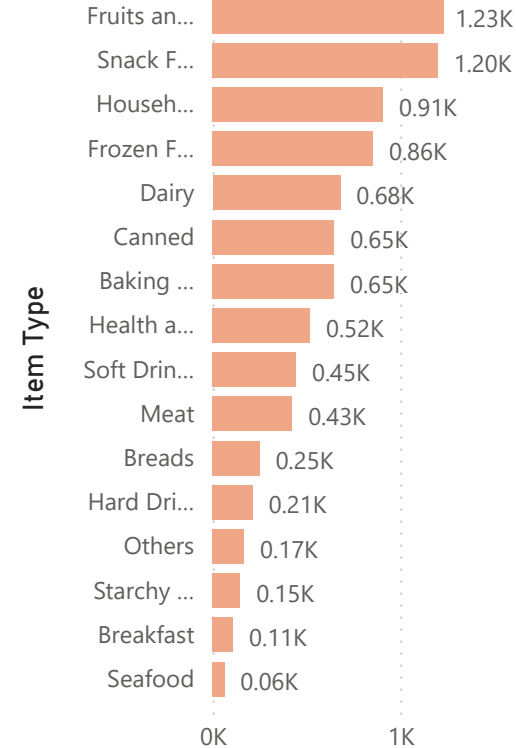


Outlet Size By Fat Content

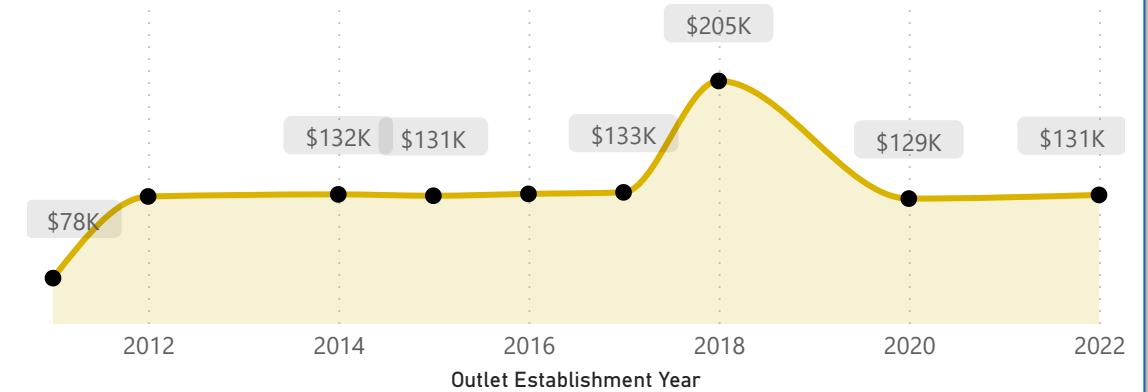
Low Fat Regular



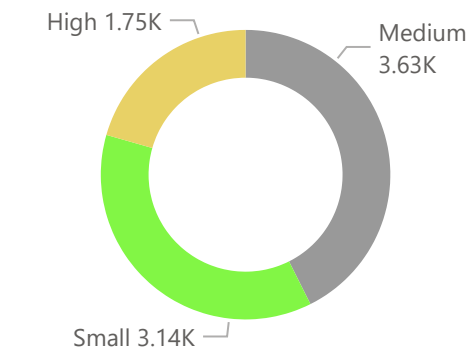
Item Type



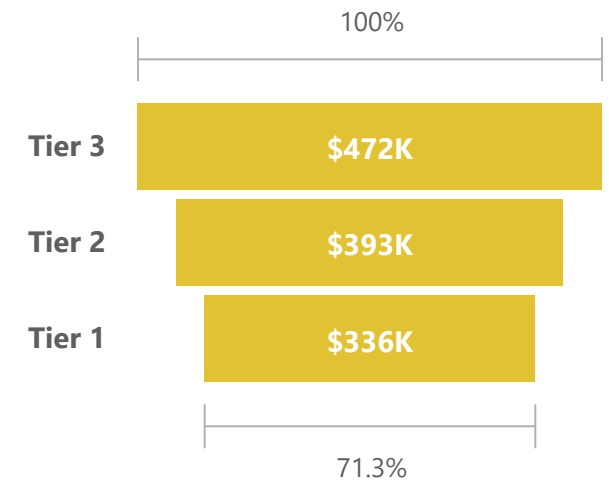
Total Sale by Outlet Establishment Year



Count of Item Identifier by Outlet Size



Total Sale by Outlet Location Type



Overview by Outlet Types

Outlet Type	Total Sale	AVG Sale	No Of Items	average Ratings
Grocery Store	\$151,939	\$140	1083	3.93
Supermarket Type1	\$787,550	\$141	5577	3.92
Supermarket Type2	\$131,478	\$142	928	3.93
Supermarket Type3	\$130,715	\$140	935	3.91