

# CREDIT CARD TRANSACTION REPORT

Q2

Q3

Q1

Q4

week\_start\_date

All

Blue

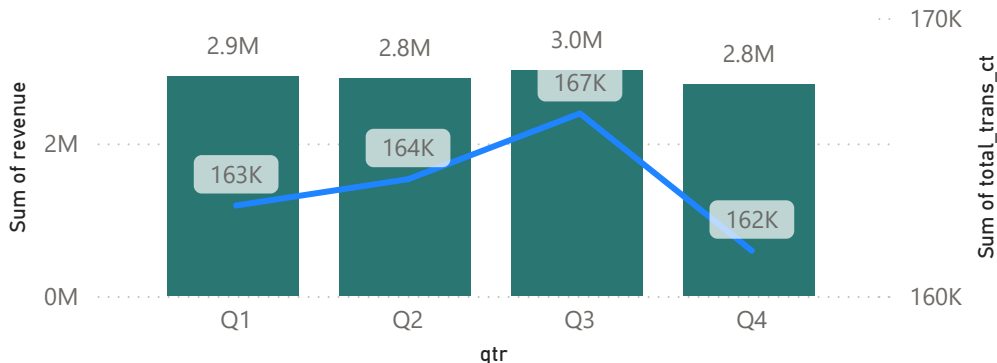
Gold

Platinum

Silver

card_category	Sum of revenue	Sum of total_trans_amt	Sum of interest_earned
Platinum	189,784.05	953314	161,629.05
Gold	448,218.16	2024078	373,784.16
Silver	1,048,185.28	4586746	812,081.28
Blue	9,762,860.74	36957875	6,495,887.74
Total	11,449,048.23	44522013	7,843,382.23

Sum of revenue and Sum of total\_trans\_ct by qtr



11.45M

Sum of revenue

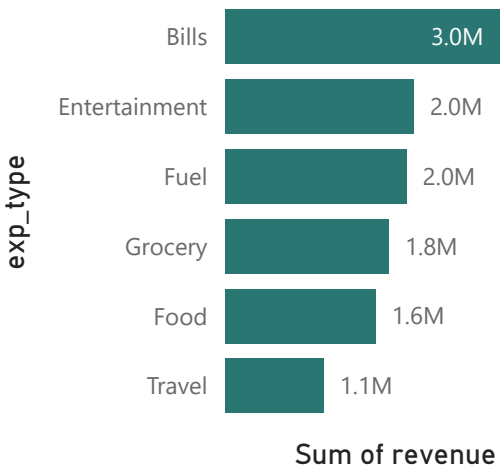
45M

Sum of total trans amt

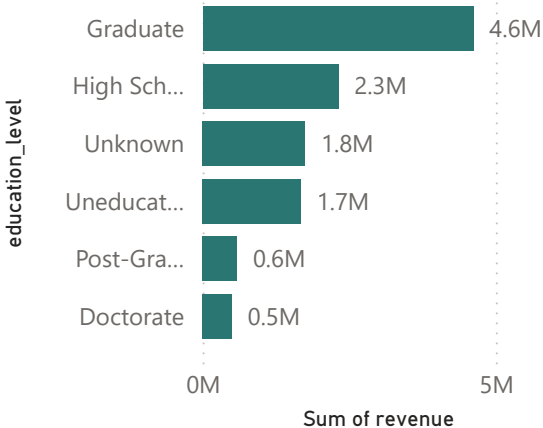
7.84M

Sum of interest earn...

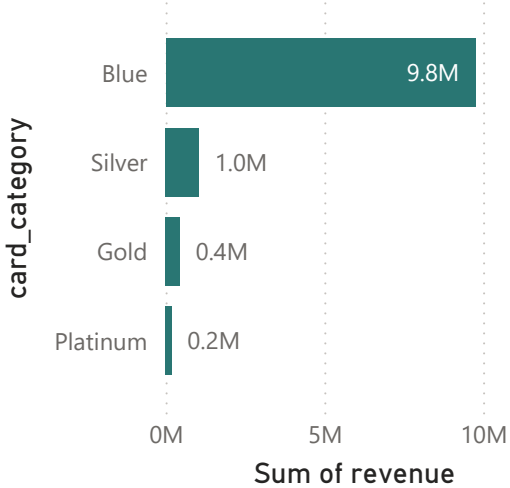
Sum of revenue by exp\_type



Sum of revenue by education\_level



Sum of revenue by card\_category



# CREDIT CARD CUSTOMER REPORT

week\_start\_date

All

High

Med

Low

11.45M

Sum of revenue

45M

Sum of total trans a...

10.11K

Count of income

Q2

Q3

Q1

Q4

Blue

Gold

Platinum

Silver

M

F

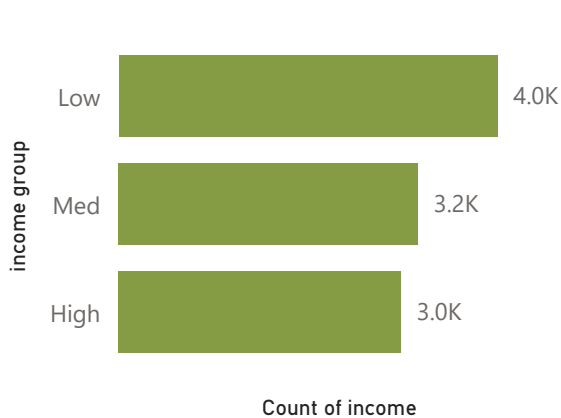
Sum of revenue by Year and gender

gender ● F ● M

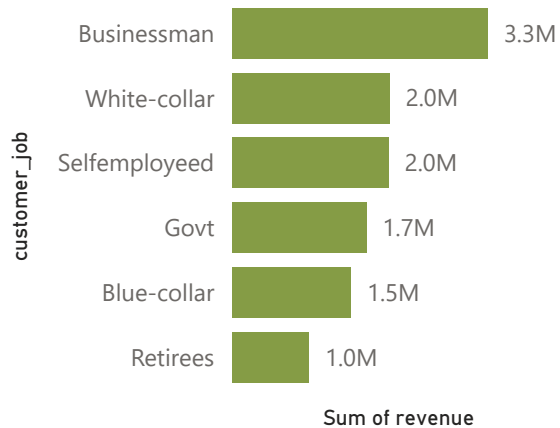


Sum of revenue	Sum of total_trans_amt	Sum of interest_earned	customer_job
976,418.24	3623120	630,359.24	Retirees
1,511,042.57	5488838	952,800.57	Blue-collar
1,991,708.81	6395026	1,119,741.81	Selfemployeed
1,708,611.37	6507875	1,160,016.37	Govt
2,004,646.93	8221742	1,441,073.93	White-collar
11,449,048.23	44522013	7,843,382.23	

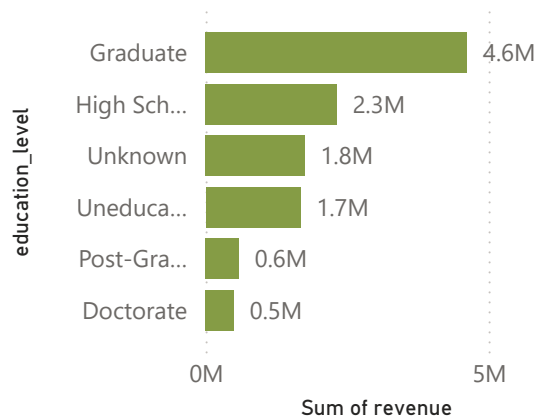
Count of income by income group



Sum of revenue by customer\_job



Sum of revenue by education\_level



Count of cust\_satisfaction\_score by age group

