

61.39K

Count of Invoice\_Sale\_Dollars

20.78K


Count of Invoice\_Volume\_Sold\_Gallons

2688

Count of Invoice\_Bottles\_Sold

Sum of State\_Bottle\_Cost and Sum of Bottles\_Sold

● Sum of State\_Bottle\_Cost ● Sum of Bottles\_Sold

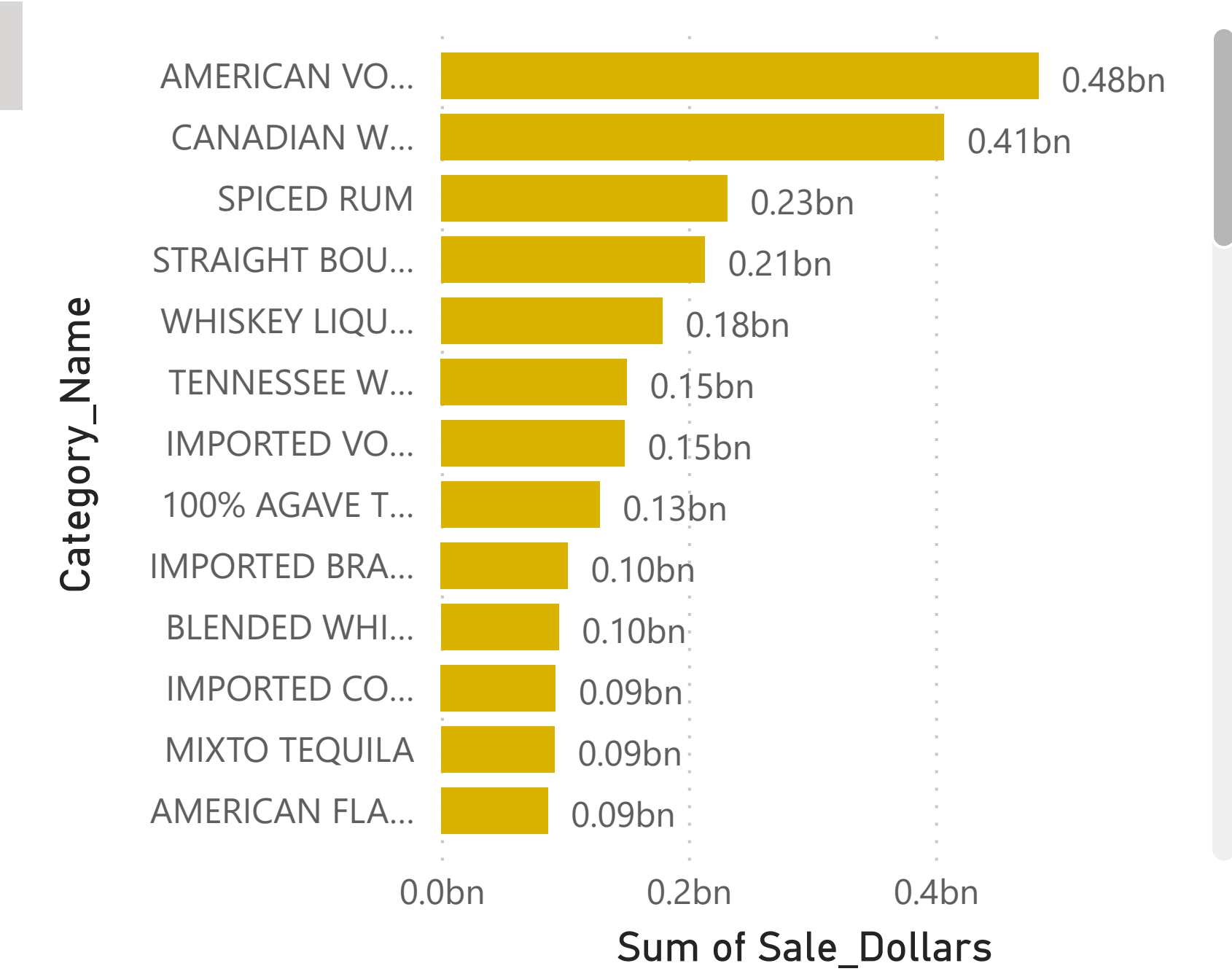


Count of City_SK	City	Sum of Invoice_Sale_Dollars	Population	Sum of State_Bottle_Retail
1	Ackley	333,002,057.79	1498	363,341,417.15
1	Ackley	333,002,057.79	1509	363,341,417.15
1	Ackley	333,002,057.79	1520	363,341,417.15
1	Ackley	333,002,057.79	1537	363,341,417.15
1	Ackley	333,002,057.79	1546	363,341,417.15
1	Ackley	333,002,057.79	1558	363,341,417.15
1	Ackley	333,002,057.79	1560	363,341,417.15
1	Ackley	333,002,057.79	1573	363,341,417.15
1	Ackley	333,002,057.79	1575	363,341,417.15
1	Ackley	333,002,057.79	1589	363,341,417.15
1	Ackley	333,002,057.79	1599	363,341,417.15
1	Ackley	333,002,057.79	1648	363,341,417.15
1	Ackley	333,002,057.79	1669	363,341,417.15
1	Ackley	333,002,057.79	1672	363,341,417.15
1	Ackley	333,002,057.79	1673	363,341,417.15
1	Ackley	333,002,057.79	1674	363,341,417.15
1	Ackley	333,002,057.79	1675	363,341,417.15
2	Ackley	333,002,057.79	1677	363,341,417.15
1	Ackley	333,002,057.79	1680	363,341,417.15
28764		333,002,057.79		363,341,417.15

City

- Select all
- Ackley
- Ackworth
- Adair
- Adel
- Afton
- Agency
- Ainsworth
- Akron
- Albert City
- Albia
- Allamore

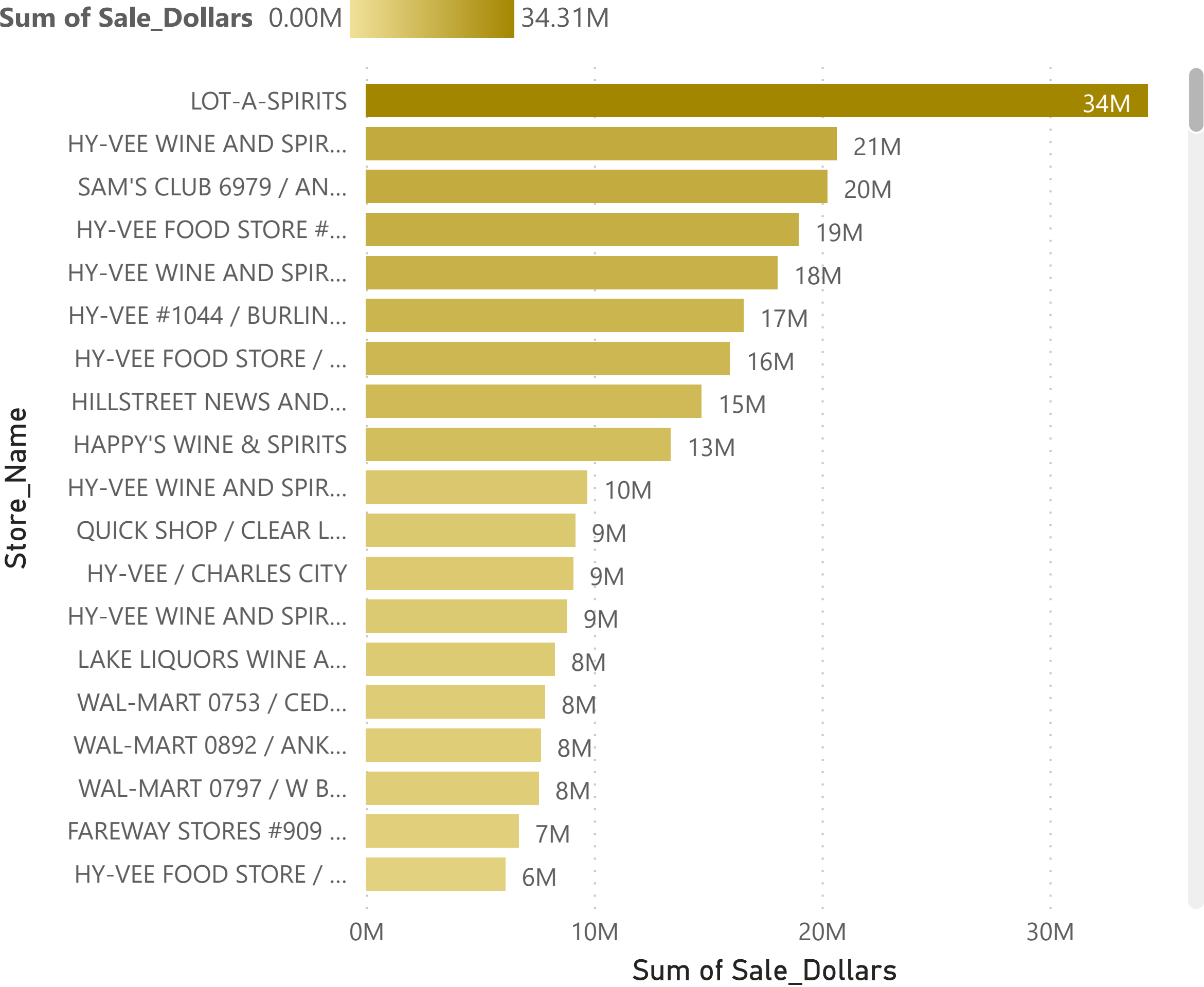
Sum of Sale\_Dollars by Category\_Name



Top 10 Categories



Sum of Sale\_Dollars by Store\_Name



County	Vendor_Name	Sum of Sale_Dollars
Adams County	WORLDWIDE LIBATIONS, LLC	65.70
Allamakee County	WORLDWIDE LIBATIONS, LLC	809.70
Audubon County	WORLDWIDE LIBATIONS, LLC	90.45
Benton County	WORLDWIDE LIBATIONS, LLC	42.75
Black Hawk County	WORLDWIDE LIBATIONS, LLC	131.40
Buchanan County	WORLDWIDE LIBATIONS, LLC	24.75
Butler County	WORLDWIDE LIBATIONS, LLC	5,911.05
Cherokee County	WORLDWIDE LIBATIONS, LLC	619.20
Decatur County	WORLDWIDE LIBATIONS, LLC	131.40
Delaware County	WORLDWIDE LIBATIONS, LLC	300.30
Emmet County	WORLDWIDE LIBATIONS, LLC	3,101.10
Total		531,089,910.85

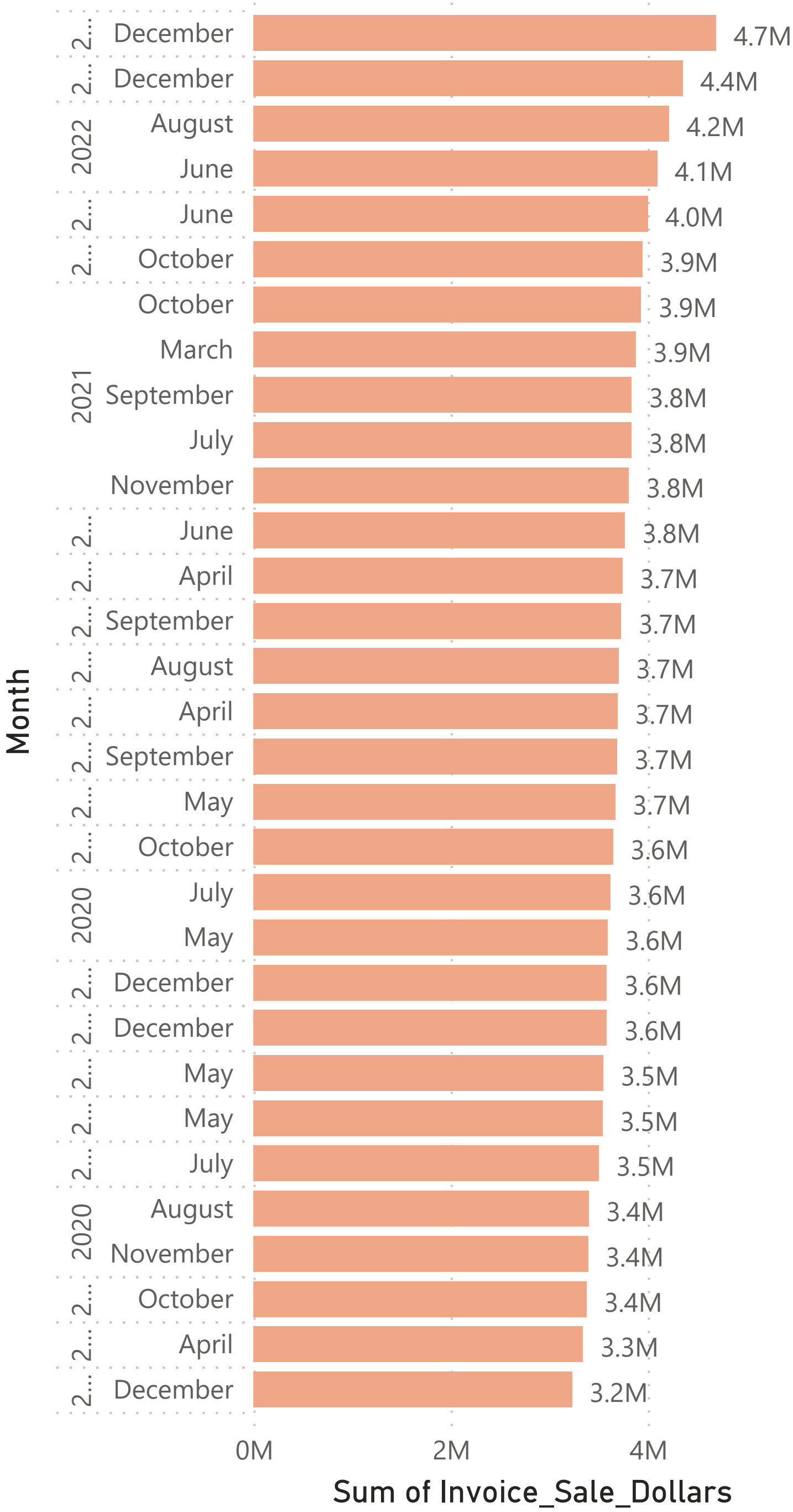
61.39K

Count of Invoice\_Sale\_Dollars

Store\_Name

- ☐ Select all
- 173 CRAFT DISTILLERY
- ACKLEY SUPERFOODS
- ADVENTUROUS BREWING
- AFTER 5 SOMEWHERE
- AINSWORTH FOUR CORNERS / AINS...
- AKRON STOP / ALGONA
- ANTHON MINI MART
- AVOCA FOOD LAND
- B AND B WEST
- B S MINI MART INC
- BANI'S
- BANI'S / CEDAR FALLS
- BAXTER FAMILY MARKET
- BIG 10 MART #62 / BETTENDORF
- BIG 10 MART #69
- BRAVIM MART INCORPORATED / AN...
- BRICK STREET MARKET LLC

Sum of Invoice\_Sale\_Dollars by Year and Month



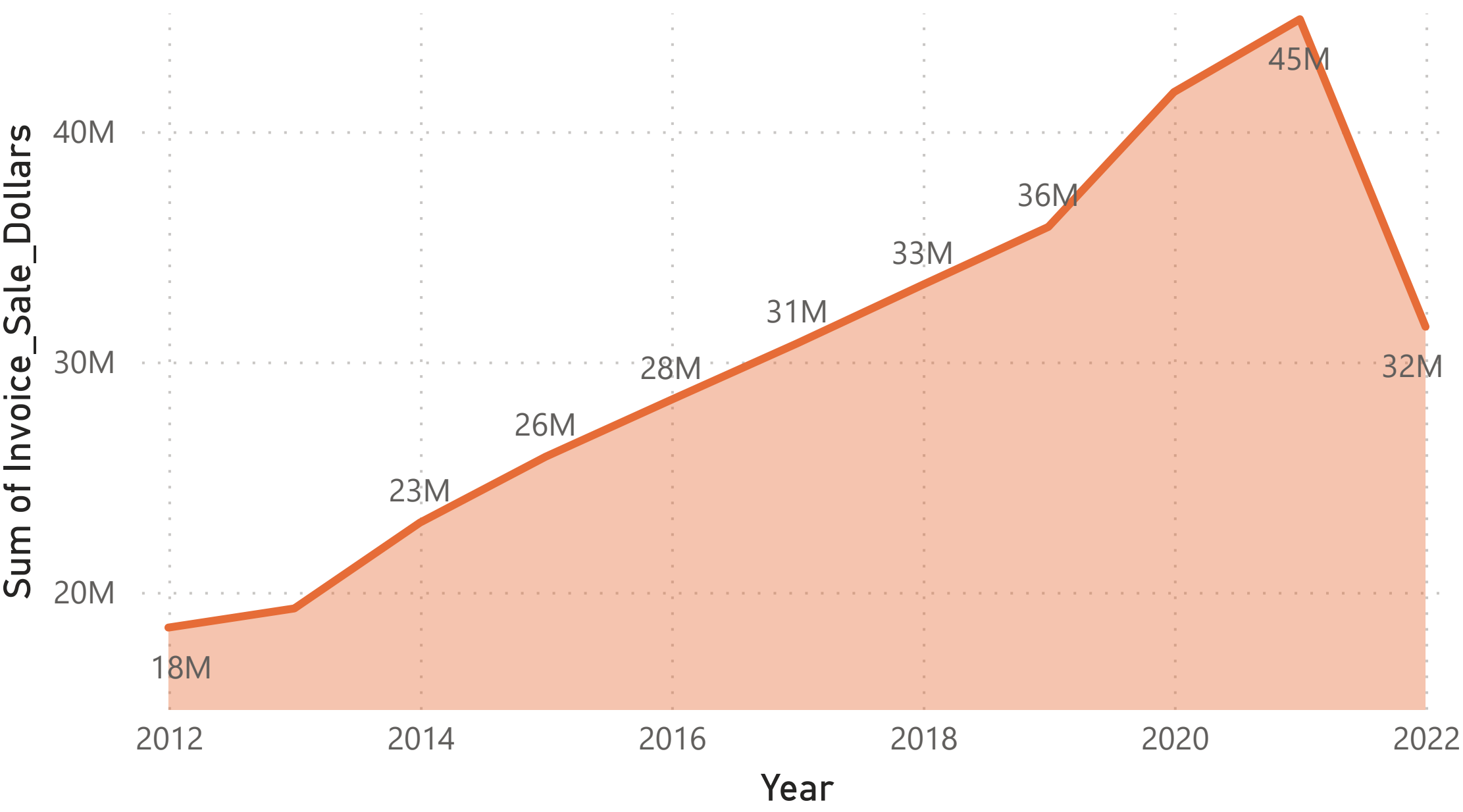
Invoice\_Date

1/3/2012

9/30/2022



Sum of Invoice\_Sale\_Dollars by Year

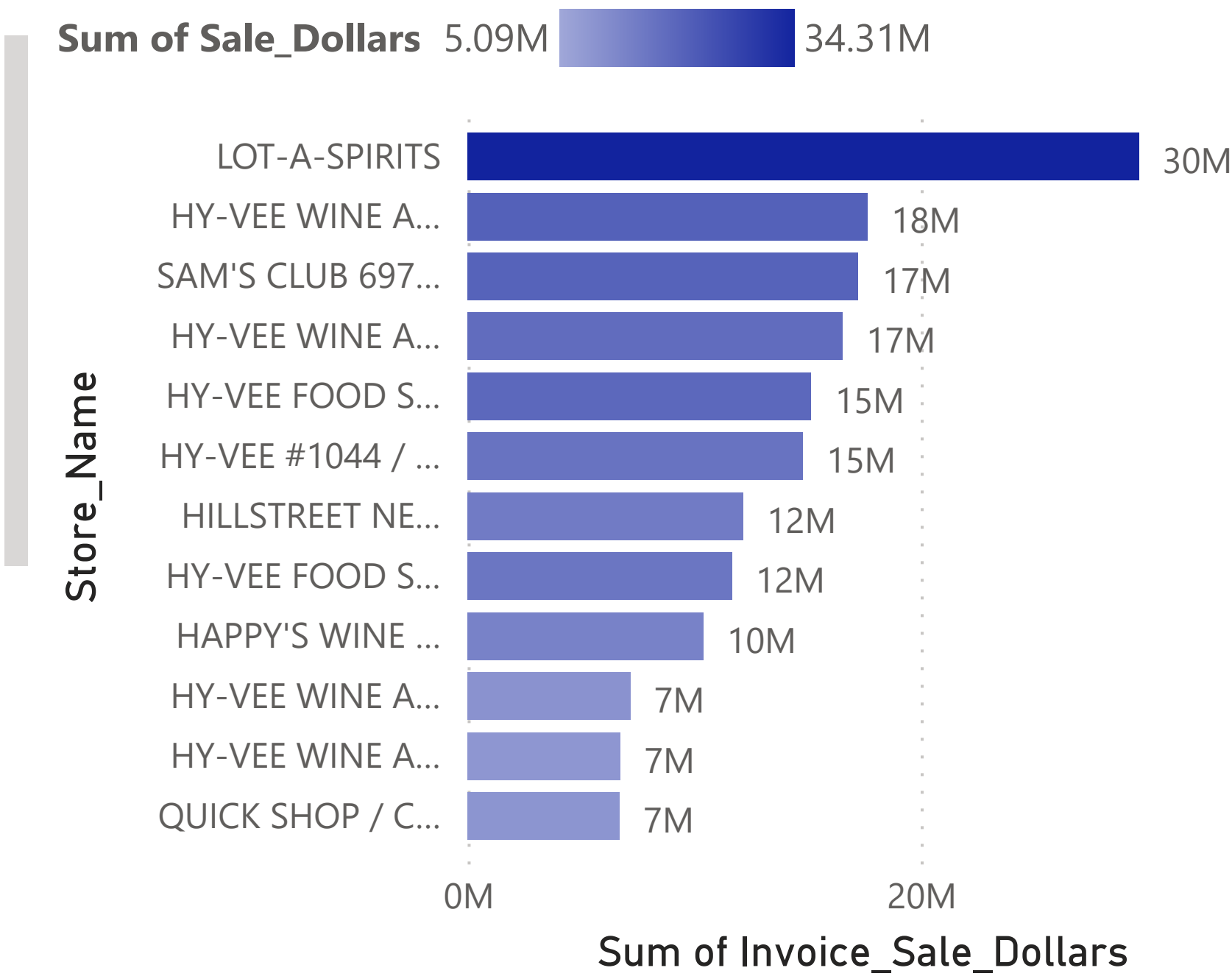


Top 20 Cities

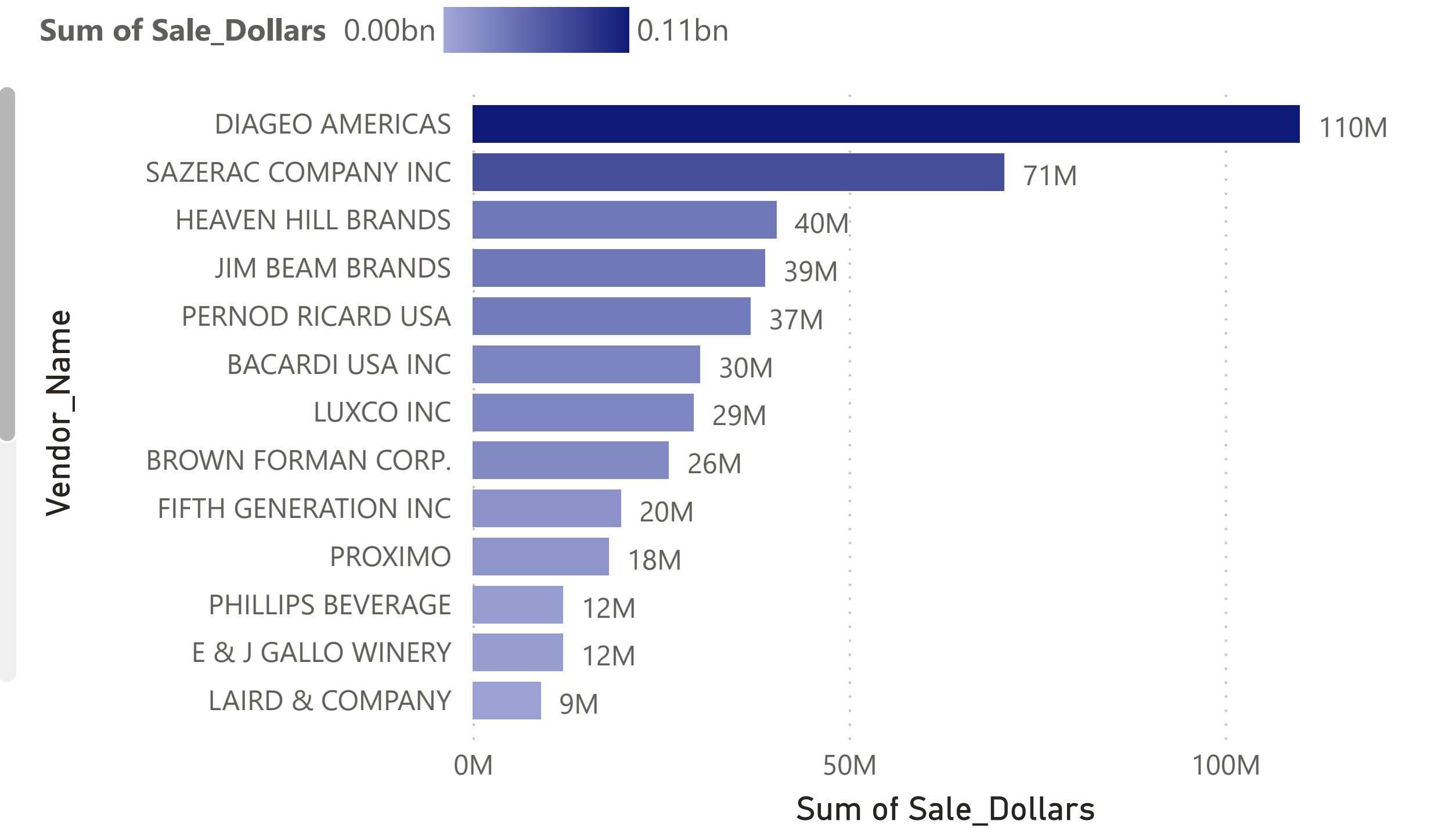
Select all

- Adel
- Albia
- Algona
- Anamosa
- Ankeny
- Atlantic
- Belle Plaine
- Bettendorf
- Bondurant
- Burlington
- Camanche

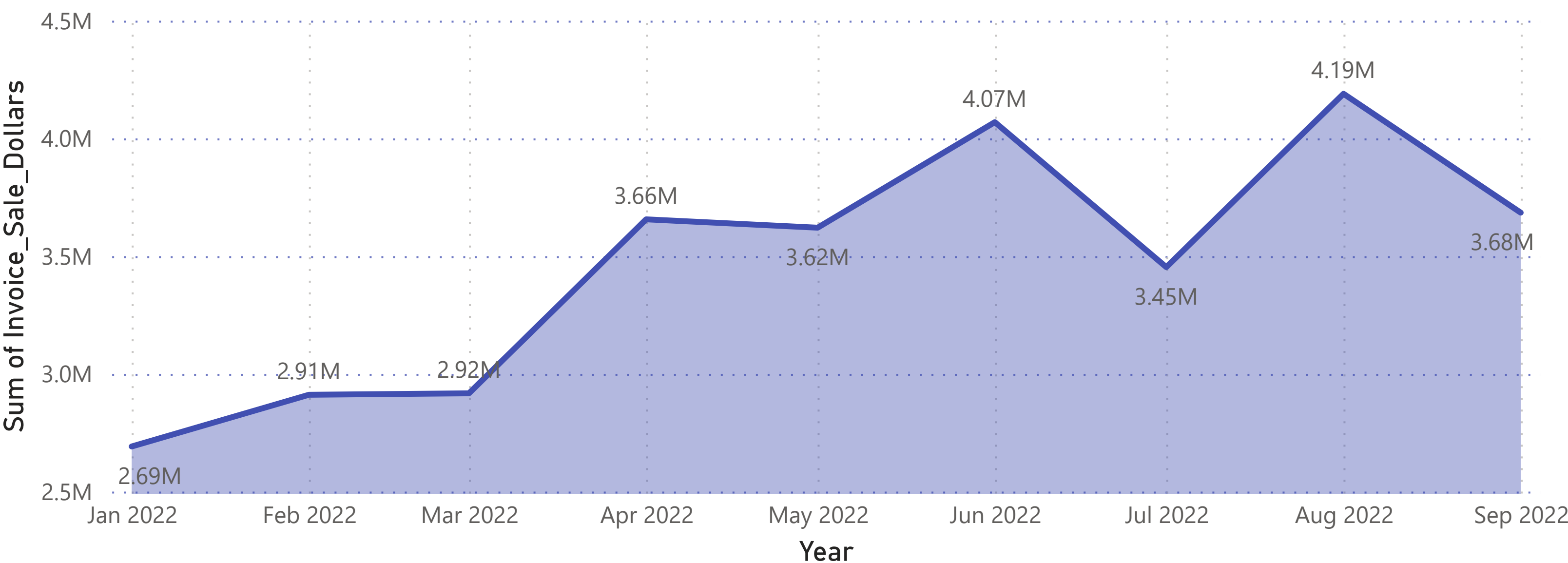
Sum of Invoice\_Sale\_Dollars by Store\_Name



Sum of Sale\_Dollars by Vendor\_Name



Sum of Invoice\_Sale\_Dollars by Year and Month



Top 50 Item List

	Sum of Sale_Dollars
UV BLUE RASPBERRY	2,733,101.46
TITOS HANDMADE VODKA	19,437,980.13
TEMPLETON RYE 4YR	3,408,166.78
TANQUERAY GIN	3,349,593.30
SVEDKA 80PRF	3,137,109.12
SOUTHERN COMFORT	3,310,693.45
SMIRNOFF 80PRF PET	4,254,419.09
SMIRNOFF 80PRF	6,274,938.18
SEAGRAMS 7 CROWN	5,170,167.25
RUMPLE MINZE PEPPERMINT SCHNAPPS LIQUEUR	2,879,950.89
RUMCHATA	2,713,975.63
PHILLIPS VODKA	3,201,596.74
PATRON SILVER	6,253,559.90
Total	295,476,329.34



Top 10 Counties

Select all

Benton County

Buchanan County

Butler County

Cherokee County

Emmet County

Iowa County

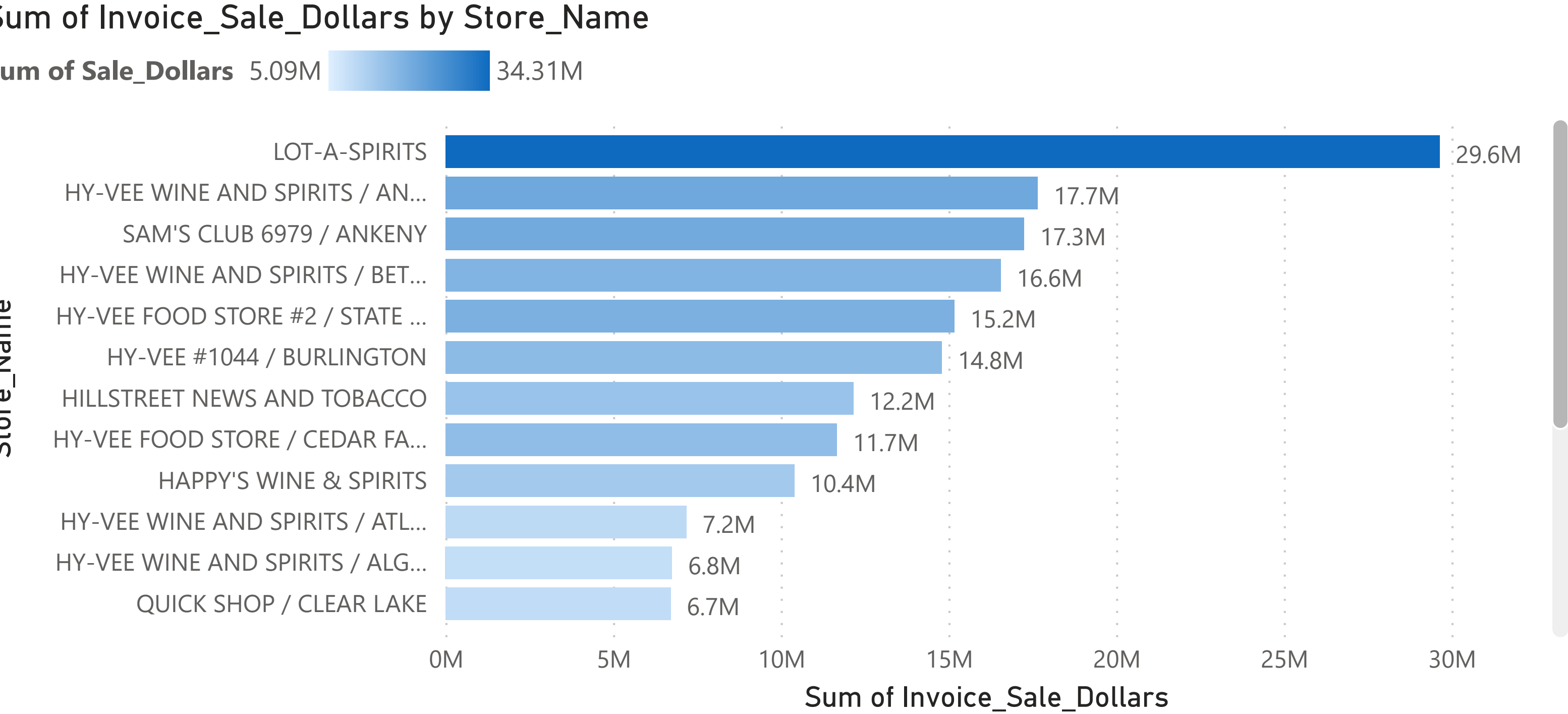
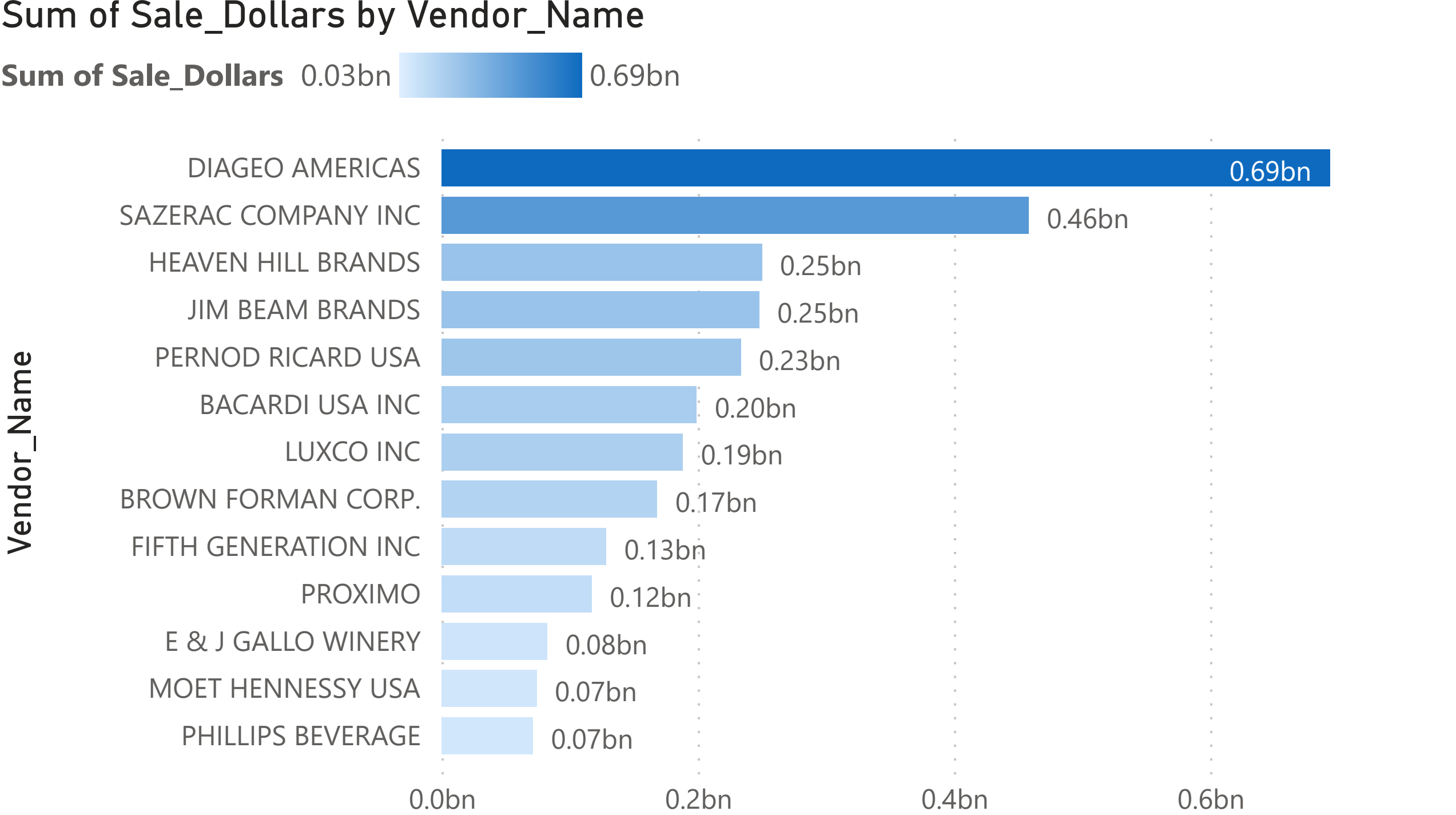
Lucas County

Marshall County

Muscatine County

Page County

Category_Name	Sum of Sale_Dollars
AMERICAN VODKAS	483,594,693.85
CANADIAN WHISKIES	407,265,783.66
SPICED RUM	231,590,655.25
STRAIGHT BOURBON WHISKIES	213,546,013.16
WHISKEY LIQUEUR	179,270,131.98
TENNESSEE WHISKIES	150,524,745.23
IMPORTED VODKAS	148,661,496.24
100% AGAVE TEQUILA	128,479,582.92
IMPORTED BRANDIES	102,754,493.75
BLENDED WHISKIES	95,375,820.73
IMPORTED CORDIALS & LIQUEUR	92,748,349.83
MIXTO TEQUILA	91,963,411.66
AMERICAN FLAVORED VODKA	86,549,089.68
WHITE RUM	71,358,876.28
Total	2,861,156,306.77



Top 50 Item List

Sum of Sale\_Dollars

ABSOLUT SWEDISH VODKA 80PRF	52,968,832.72
ADMIRAL NELSON SPICED	27,376,115.47
BACARDI SUPERIOR	34,383,385.91
BAILEYS ORIGINAL IRISH CREAM	24,236,860.38
BARTON VODKA	23,406,282.05
BLACK VELVET	131,807,144.37
BLACK VELVET TOASTED CARAMEL	13,296,435.85
CANADIAN CLUB WHISKY	13,024,894.92
CANADIAN LTD WHISKY	14,564,193.72
CAPTAIN MORGAN ORIGINAL SPICED	123,619,130.44
CAPTAIN MORGAN ORIGINAL SPICED BARREL	32,520,250.50
CAPTAIN MORGAN ORIGINAL SPICED PET	12,938,292.58
CROWN ROYAL	110,879,132.74
Total	1,876,877,875.31