

sales

Same period last year

- January
- February
- March
- April
- May
- June
- July
- August
- September
- October
- November
- December

MOBILES SALES DASHBOARD



Mobile Model

All

Mobile Model

All

Year, Quarter, Month, Day

All

total_sales

769M

total_qty

19K

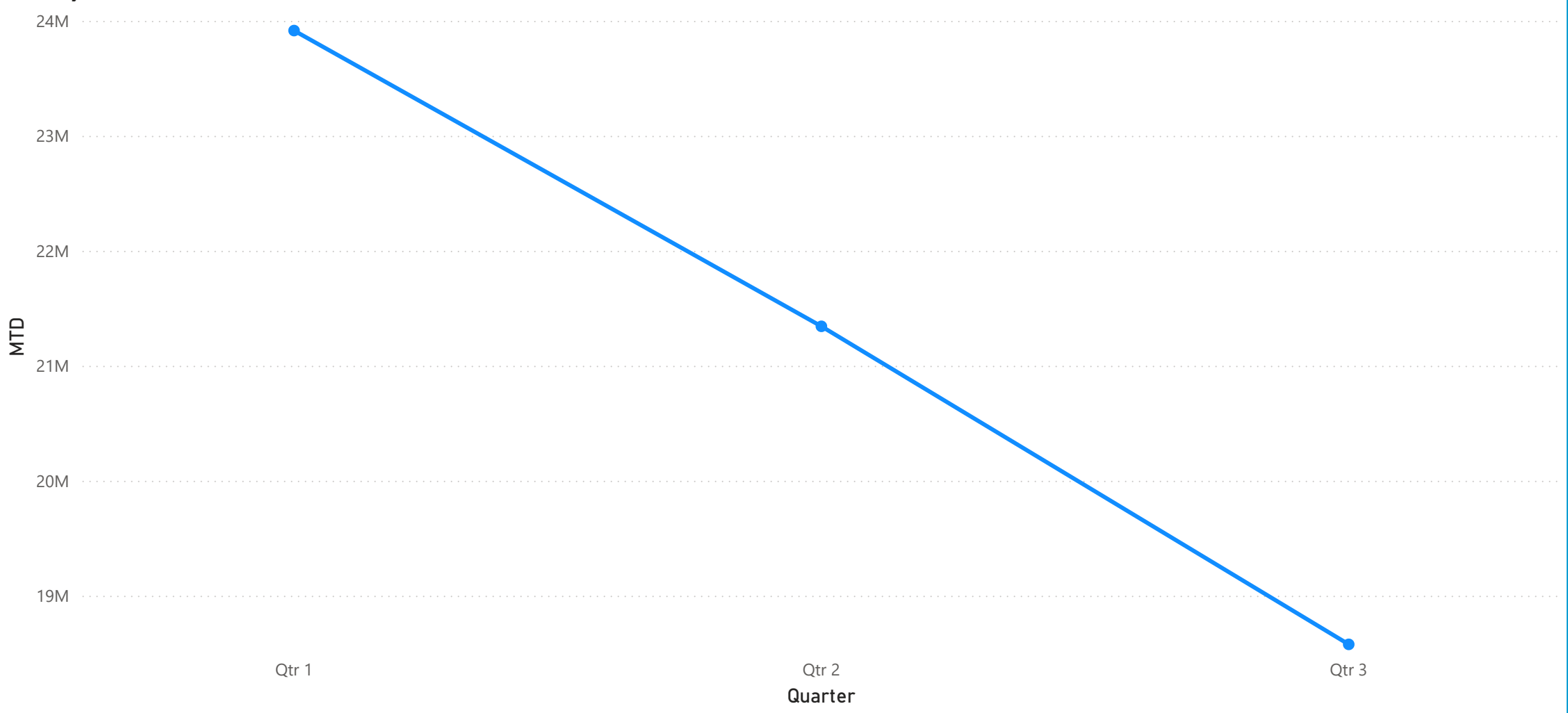
total_transaction

4K

avg_price

40.11K

MTD by Quarter



sales

MTD

January

February

March

April

May

June

July

August

September

October

November

December

MOBILES SALES DASHBOARD



Mobile Model
All

Mobile Model
All

Year, Quarter, Month, Day
All

total_sales

68M



total_qty

2K



total_transaction

331



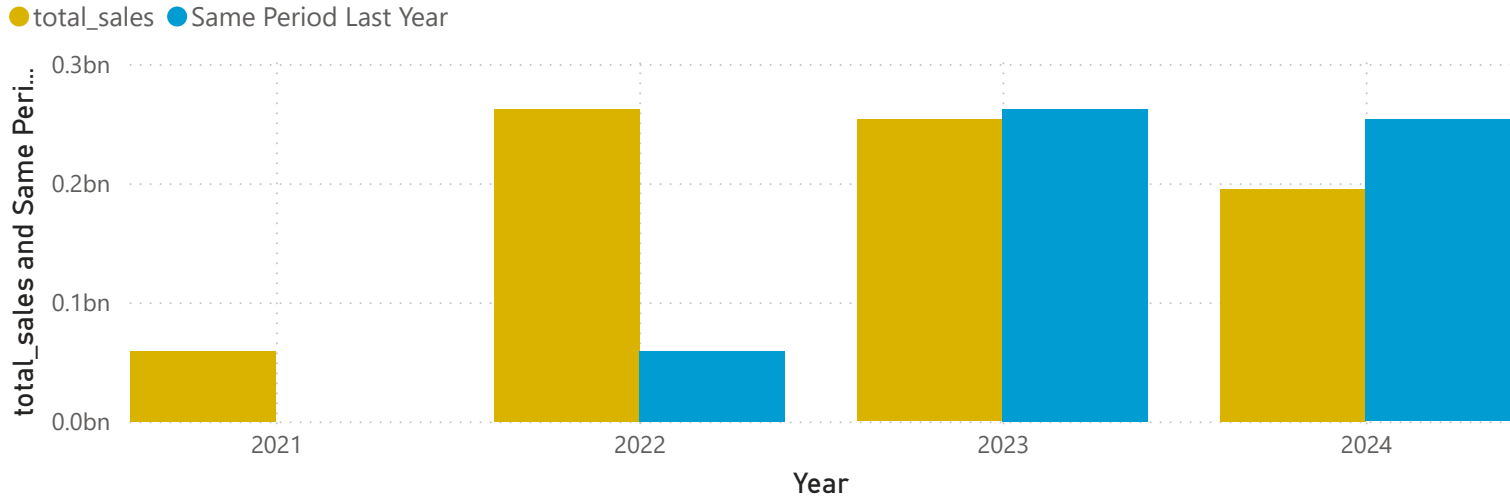
avg_price

41.32K

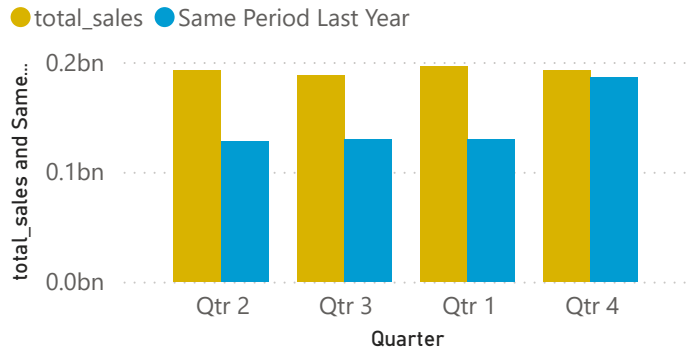


Year	Quarter	total_sales	Same Period Last Year
2022	Qtr 1	22774652	
2023	Qtr 1	23581848	22774652
2024	Qtr 1	21924801	23581848
Total		68281301	46356500

total_sales and Same Period Last Year by Year



total_sales and Same Period Last Year by Quarter



total_sales and Same Period Last Year by Month

