

# CREDIT RISK ANALYSIS

887K

Total Loans

14.76K

Avg Loan Amount

13.25

Avg Interest Rate

94.90%

Performing Loans %

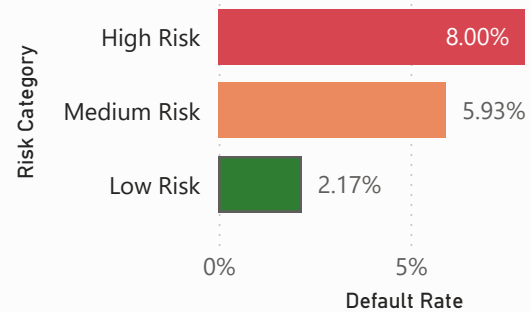
5.10%

Default Rate

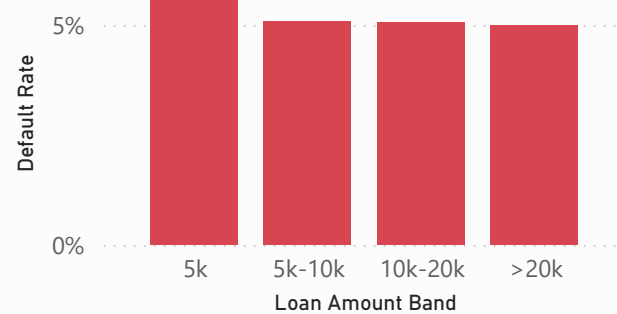
0.09

High Risk %

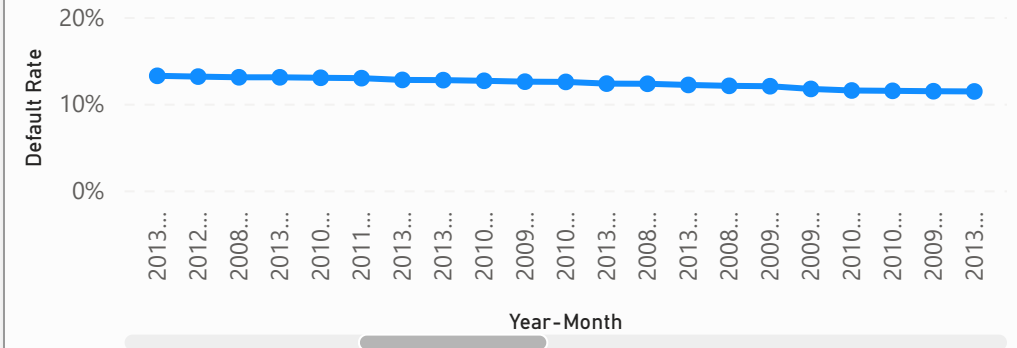
Default Rate by Risk Category



Default Rate by Loan Amount Band

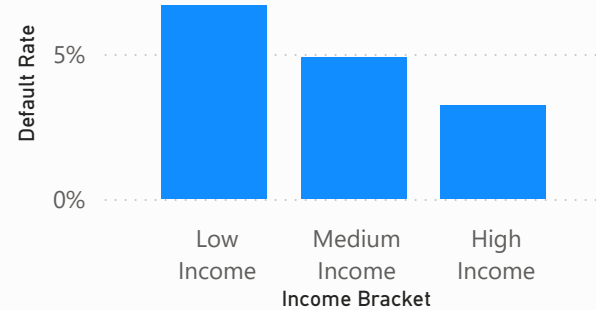


Default Rate by Year-Month



grade	purpose	Income Bracket	Risk Category
B	car	Low Income	Low Risk
B	car	Low Income	Medium Risk
B	car	Medium Income	Low Risk
B	car	Medium Income	Medium Risk
C	car	High Income	High Risk
C	car	High Income	Low Risk
C	car	High Income	Medium Risk
C	car	Low Income	High Risk

Default Rate by Income Bracket



Default Rate by purpose

