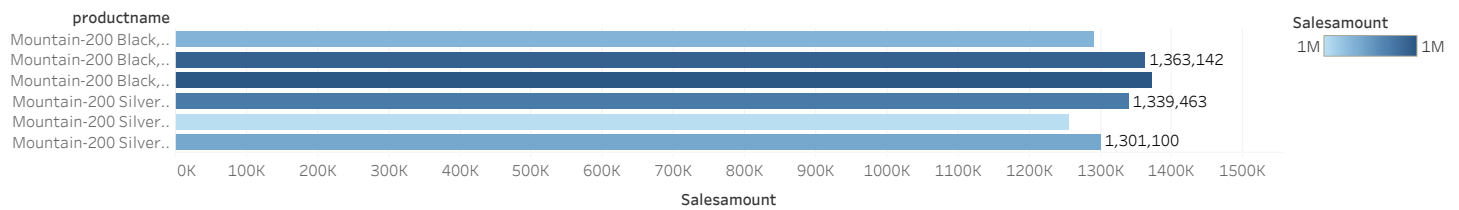
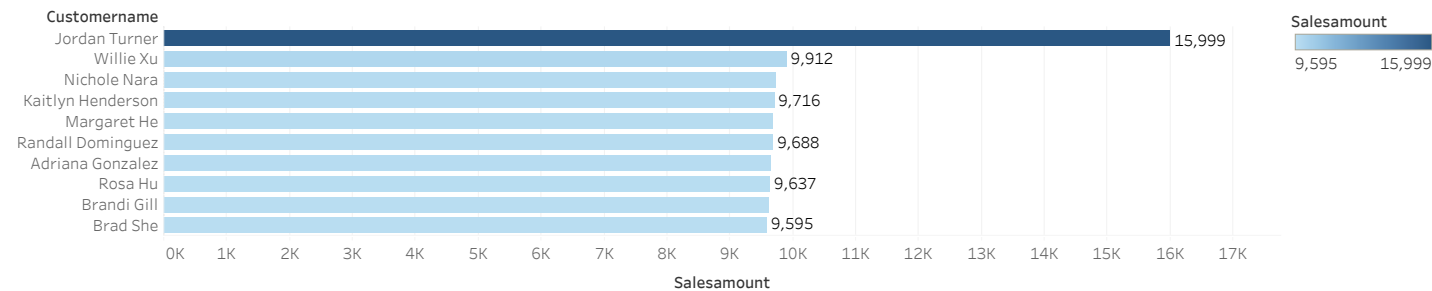


Top 10 Products by Sales Amount



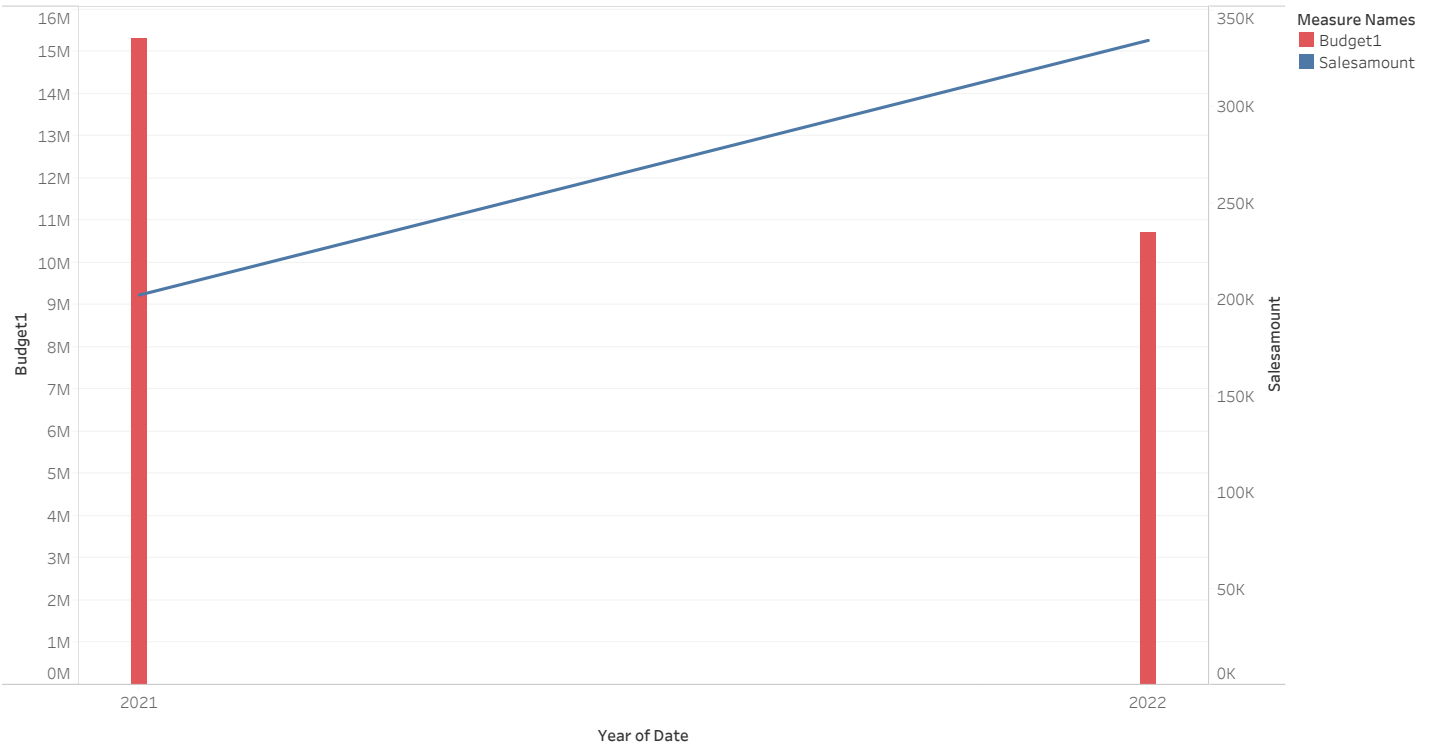
Sum of Salesamount for each productname. Color shows sum of Salesamount. The marks are labeled by sum of Salesamount. The data is filtered on Orderdatekey Year, Action (Countryname), Countryname and Productcategories. The Orderdatekey Year filter keeps 2021 and 2022. The Action (Countryname) filter keeps 6 members. The Countryname filter keeps 6 of 6 members. The Productcategories filter keeps Accessories, Bikes, Clothing and Components. The view is filtered on productname and sum of Salesamount. The productname filter keeps 10 of 295 members. The sum of Salesamount filter ranges from 1,055,590 to 1,373,470.

Top 10 Customers



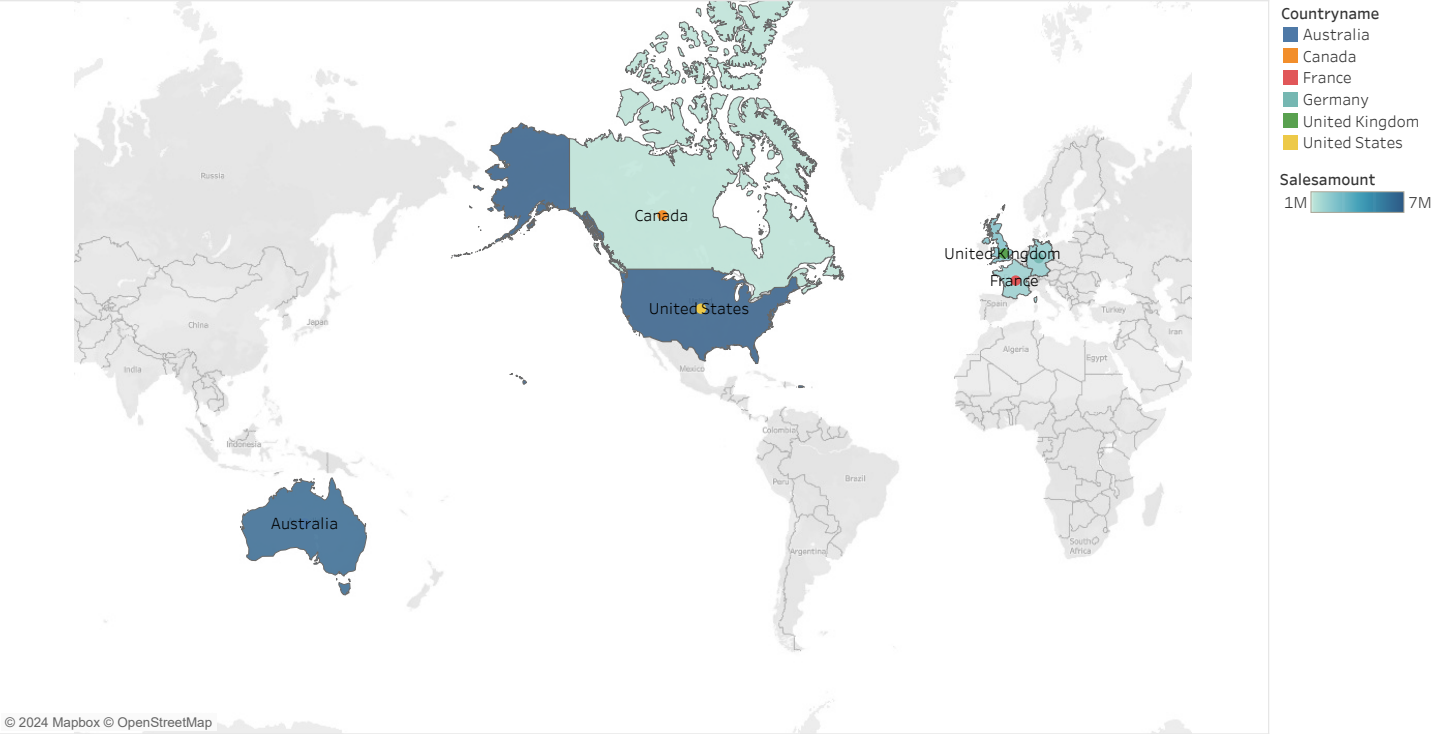
Sum of Salesamount for each Customername. Color shows sum of Salesamount. The marks are labeled by sum of Salesamount. The data is filtered on Orderdatekey Year, Action (Countryname), Countryname and Productcategories. The Orderdatekey Year filter keeps 2021 and 2022. The Action (Countryname) filter keeps 6 members. The Countryname filter keeps 6 of 6 members. The Productcategories filter keeps Accessories, Bikes, Clothing and Components. The view is filtered on Customername, which has multiple members selected.

Sales figures vs. Budget



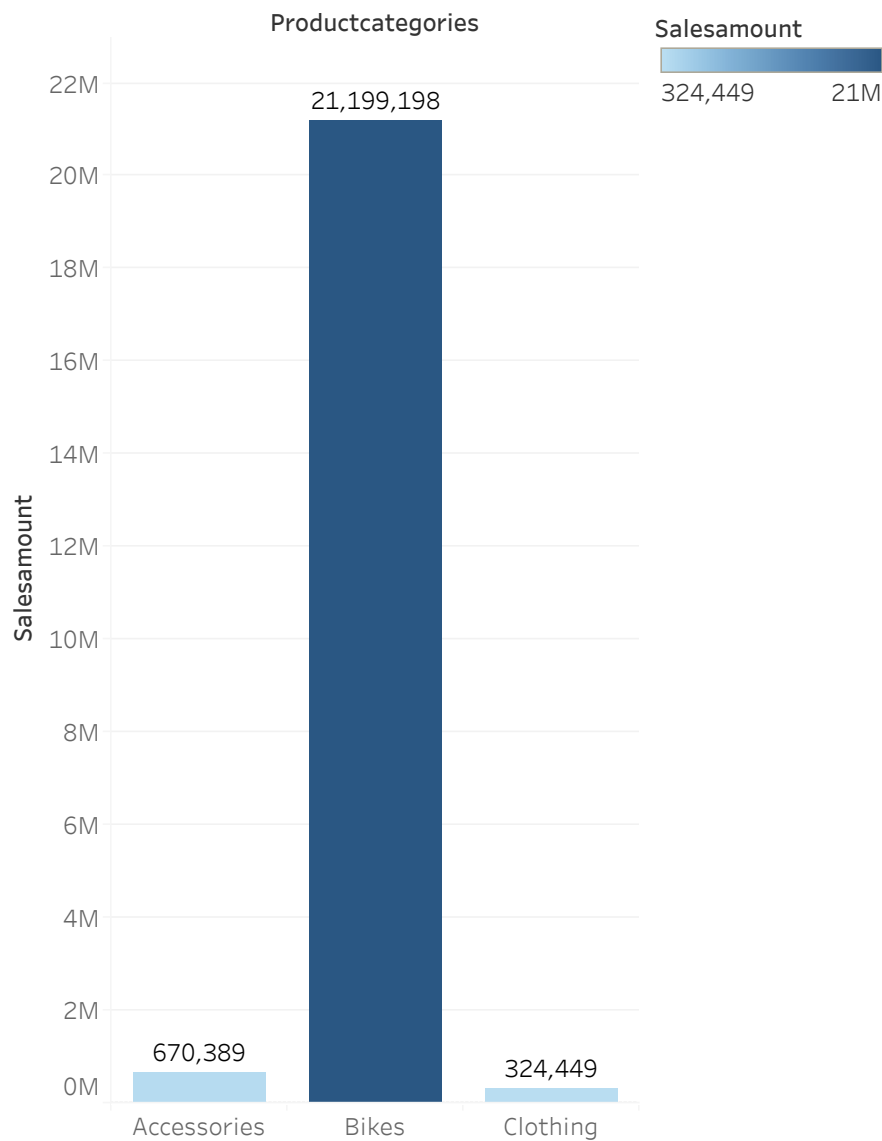
The trends of Budget1 and Salesamount for Date Year. Color shows details about Budget1 and Salesamount. The data is filtered on Orderdatekey Year, Action (Countryname), Countryname and Productcategories. The Orderdatekey Year filter keeps 2021 and 2022. The Action (Countryname) filter keeps 6 members. The Countryname filter keeps 6 of 6 members. The Productcategories filter has multiple members selected.

Sales by Region



Map based on Longitude (generated) and Latitude (generated). For marks layer Customer_Geography_data.csv.Countryname: Color shows sum of Salesamount. The marks are labeled by Countryname. For marks layer Customer_Geography_data.csv.Countryname (2): Color shows details about Countryname. The data is filtered on Orderdatekey Year and Productcategories. The Orderdatekey Year filter keeps 2021 and 2022. The Productcategories filter keeps Accessories, Bikes, Clothing and Components. The view is filtered on Countryname, which keeps 6 of 6 members.

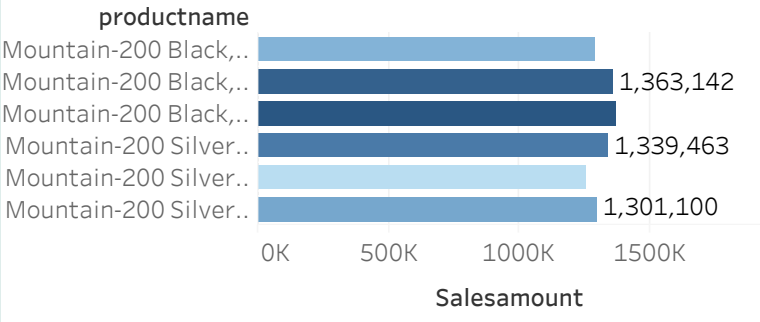
Product Categories VS. Salesamount



Sum of Salesamount for each Productcategories. Color shows sum of Salesamount. The marks are labeled by sum of Salesamount. The data is filtered on Orderdatekey Year, Action (Countryname) and Countryname. The Orderdatekey Year filter keeps 2021 and 2022. The Action (Countryname) filter keeps 6 members. The Countryname filter keeps 6 of 6 members. The view is filtered on Productcategories, which keeps Accessories, Bikes, Clothing and Components.

Sales Analysis

Top 10 Products by Sales Amount



Select Productcategories

All

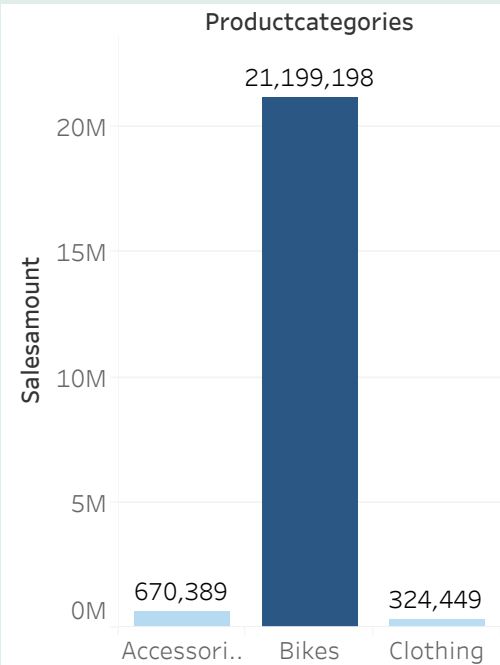
Select Country

All

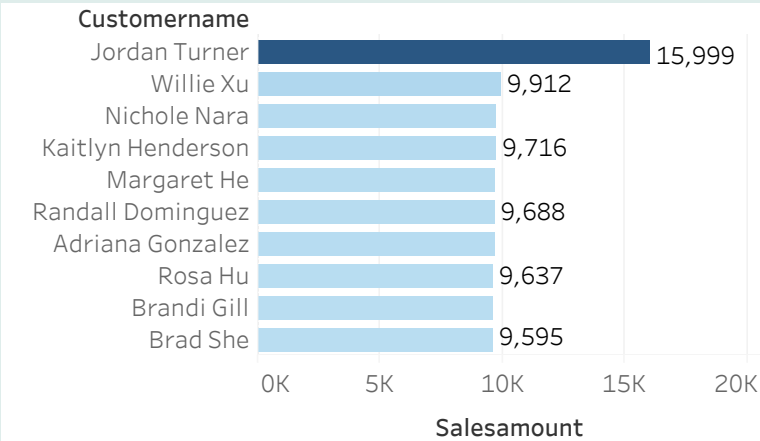
Select Year

Multiple values

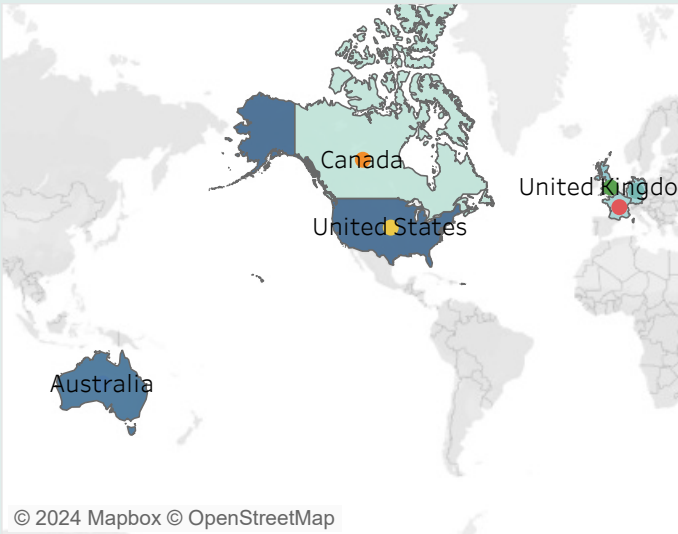
Product Categories VS. Salesamount



Top 10 Customers



Sales by Region



Sales figures vs. Budget

