

# CHURN ANALYSIS

2037

Customers Lost

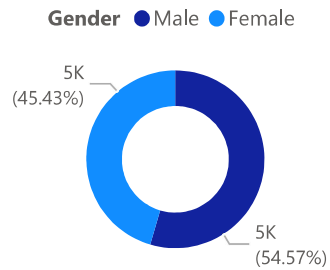
10K

Number of customers

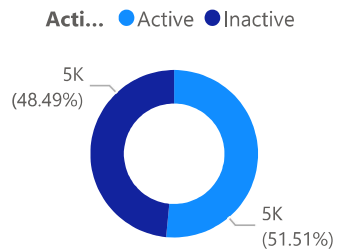
20.4%

Churn Rate

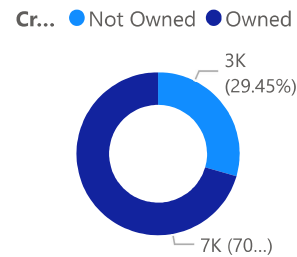
Number of customers by Gender



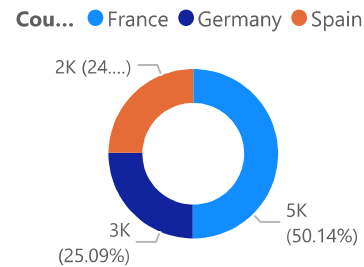
Number of customers by Activity Status



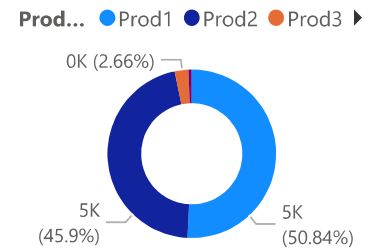
Number of customers by Credit card status



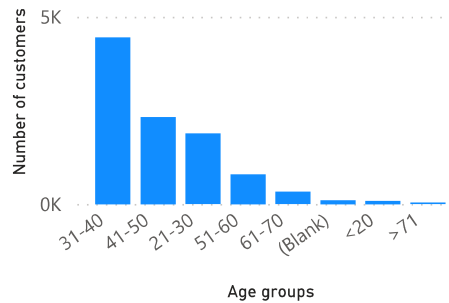
Number of customers by Country



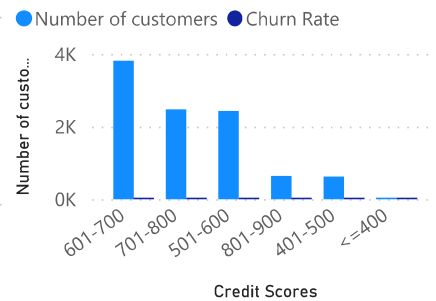
Number of customers by Products



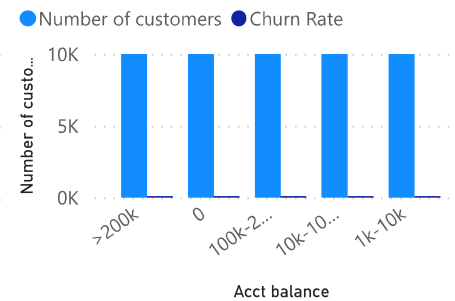
Number of customers by Age groups



Number of customers and Churn Rate by Credit Scores



Number of customers and Churn Rate by Acct balance



Churn Rate, Min of Min Churn Rate and Max of Max Churn Rate

