

BANK LOAN REPORT | SUMMARY



Summary

Overview

Details

State

All

Grade

All

Purpose

All

Total Loan Application

38.6K

MTD

4.3K

MOM

6.9%

Total Funded Amount

435.8M

MTD

54.0M

MOM

13.0%

Total Amount Received

473.1M

MTD

58.1M

MOM

15.8%

Avg Interest Rate

12.0%

MTD

12.4%

MOM

3.5%

Avg DTI

13.3%

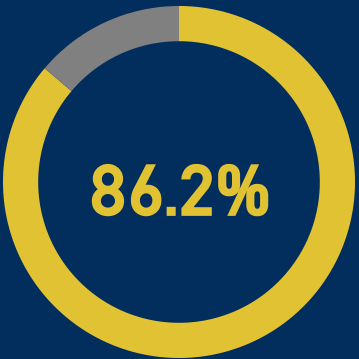
MTD

13.7%

MOM

2.7%

GOOD LOAN ISSUED



Good Loan Applications

33.2K

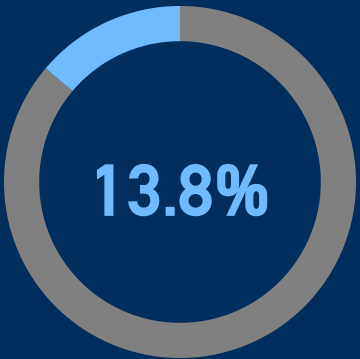
Good Loan Funded Amount

\$370.2M

Good Loan Amount Received

\$435.8M

BAD LOAN ISSUED



Bad Loan Applications

5.3K

Bad Loan Funded Amount

\$65.5M

Bad Loan Amount Received

\$37.3M

LOAN STATUS

loan_status	Total Loan Applications	Total Funded Amount	Total Amount Received	MTD Funded Amount	MTD Total Amount Received	Avg Interest Rate	Avg DTI
Current	1098	\$18,866,500	24199914	3946625	4934318	15.10%	14.72%
Charged Off	5333	\$65,532,225	37284763	8732775	5324211	13.88%	14.00%
Fully Paid	32145	\$351,358,350	411586256	41302025	47815851	11.64%	13.17%
Grand Total	38576	\$435,757,075	473070933	53981425	58074380	12.05%	13.33%

BANK LOAN REPORT | OVERVIEW



Summary

Overview

Details

Select Measure

Total Loan Applic... ▾

State

All ▾

Grade

All ▾

Good vs Bad Loan

All ▾

Total Loan Application

38.6K

MTD

4.3K

MOM

6.9%

Total Funded Amount

435.8M

MTD

54.0M

MOM

13.0%

Total Amount Received

473.1M

MTD

58.1M

MOM

15.8%

Avg Interest Rate

12.0%

MTD

12.4%

MOM

3.5%

Avg DTI

13.3%

MTD

13.7%

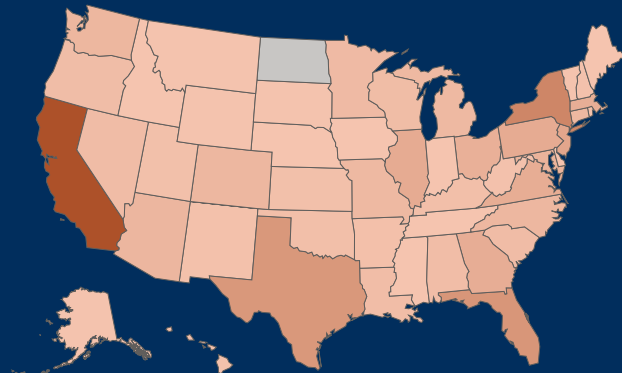
MOM

2.7%

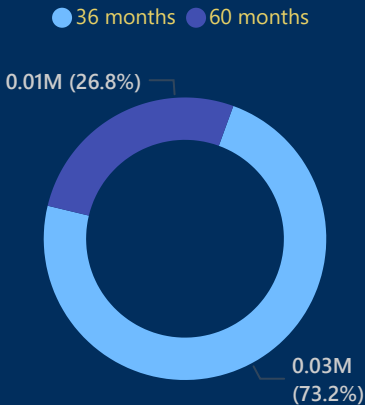
Total Loan Applications by Month



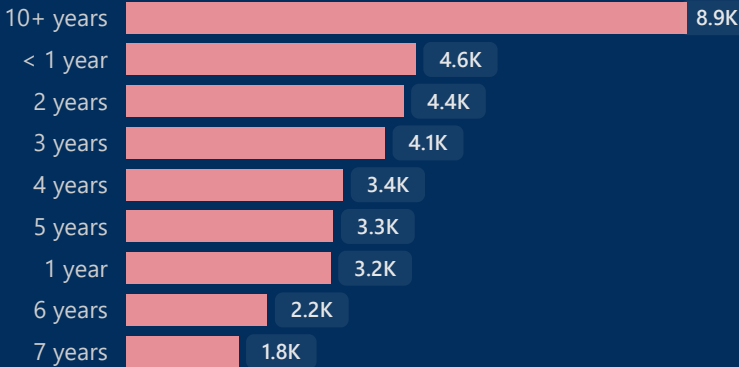
Total Loan Applications by State



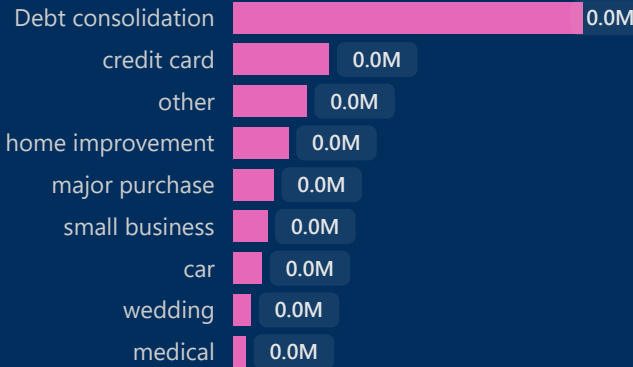
Total Loan Applications by Term



Total Loan Applications by Employee Length



Total Loan Applications by Purpose



Total Loan Applications by Home Ownership



BANK LOAN REPORT | DETAILS



Total Loan Application

38.6K

MTD

4.3K

MOM

6.9%

Total Funded Amount

435.8M

MTD

54.0M

MOM

13.0%

Total Amount Received

473.1M

MTD

58.1M

MOM

15.8%

Avg Interest Rate

12.0%

MTD

12.4%

MOM

3.5%

Avg DTI

13.3%

MTD

13.7%

MOM

2.7%

Summary

Overview

Details

State

All

Grade

All

Good vs Bad Loan

All

Id	Purpose	Home Ownership	Grade	Sub Grade	Issue Date	Funded Amount	Int Rate	Installment	Amount Received
1068350	car	MORTGAGE	A	A1	1 January 2021	\$3,500	0.06	106.53	3835
1072053	car	RENT	E	E1	1 January 2021	\$3,000	0.19	109.43	3939
1069243	car	RENT	C	C5	5 January 2021	\$12,000	0.16	421.65	3522
178977	small business	MORTGAGE	B	B4	8 January 2021	\$25,000	0.10	802.47	7222
190846	home improvement	RENT	E	E2	8 January 2021	\$25,000	0.14	851.41	7662
191730	Debt consolidation	RENT	E	E4	8 January 2021	\$20,000	0.14	687.25	24741
192299	other	RENT	D	D4	8 January 2021	\$16,000	0.13	537.57	19362
192311	Debt consolidation	RENT	B	B4	8 January 2021	\$10,000	0.10	320.99	10995
192616	Debt consolidation	MORTGAGE	B	B5	8 January 2021	\$12,000	0.10	386.99	13865
193452	small business	RENT	A	A5	8 January 2021	\$10,000	0.08	315.12	11344
193586	major purchase	RENT	C	C2	8 January 2021	\$9,000	0.11	292.91	10545
193630	Debt consolidation	RENT	A	A4	8 January 2021	\$4,000	0.08	125.48	4443
194565	Debt consolidation	RENT	B	B3	8 January 2021	\$12,000	0.09	383.45	13801
194762	Debt consolidation	RENT	E	E1	8 January 2021	\$15,450	0.13	523.78	17924
195618	other	MORTGAGE	D	D2	8 January 2021	\$6,000	0.12	199.78	7104
195655	Debt consolidation	OWN	B	B3	8 January 2021	\$18,000	0.09	575.17	20706
196027	Debt consolidation	RENT	B	B2	8 January 2021	\$3,000	0.09	95.42	3433
196148	Debt consolidation	RENT	B	B2	8 January 2021	\$15,000	0.09	477.07	17164
196222	Debt consolidation	RENT	B	B2	8 January 2021	\$11,000	0.09	315.00	10017