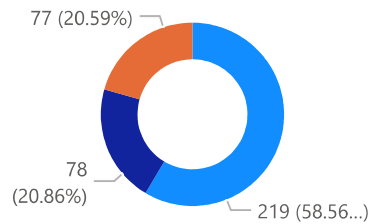


# Sleep Health and Lifestyle Data Analysis

374

Total Respondents

## Sleep Disorder Distribution



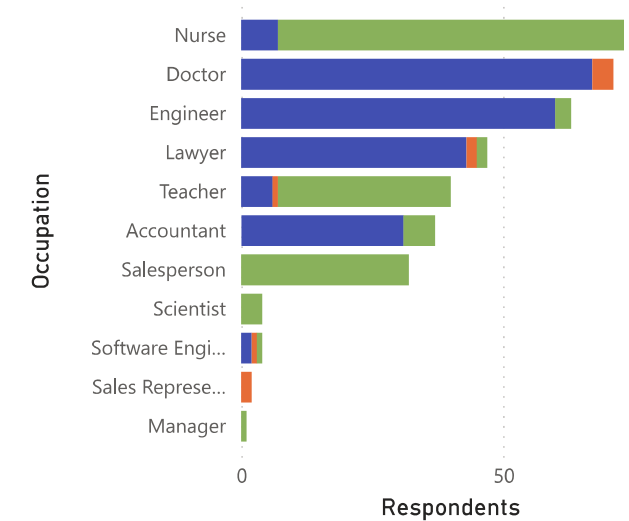
## Distribution based on Occupation

Occupation: Nurse, Doctor, Engineer, Lawyer, Teacher, Accountant, Salesperson

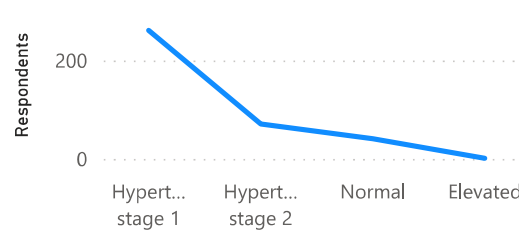


## Distribution based on Occupation & BMI

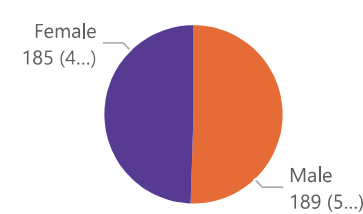
BMI Category: Normal, Obese, Overweight



## Blood Pressure wise Categorization

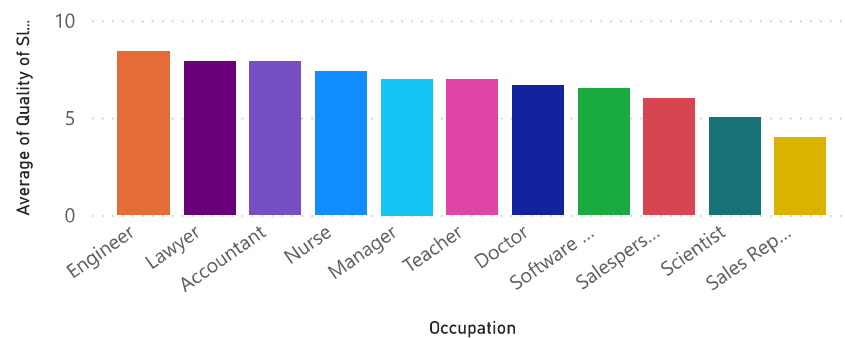


## Distribution of Gender

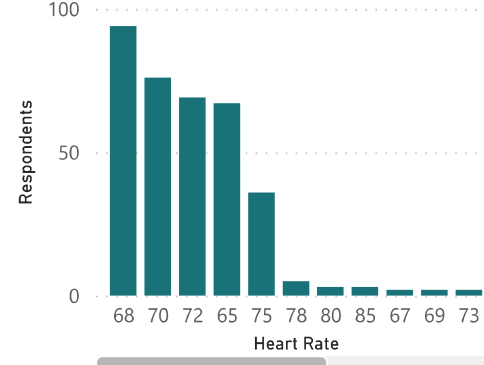


## Average of Quality of Sleep by Occupation and Occupation

Occupation: Engineer, Lawyer, Accountant, Nurse, Manager, Teacher, Doctor, Software Engineer, Salesperson, Scientist, Sales Representative



## Heart Rate Distribution



## Age Group wise BMI Classification

