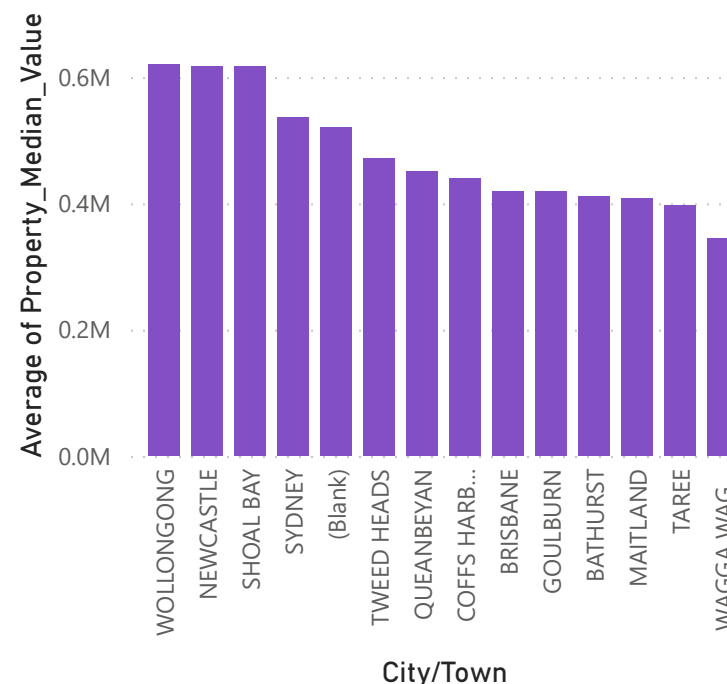


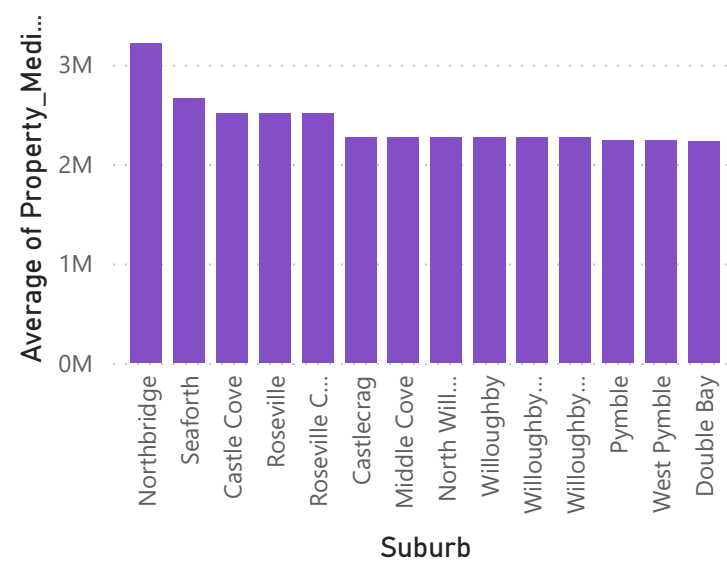
City/Town, Suburb, Po...

- ✓ ☐ (Blank)
- ✓ ☐ ALBURY
- ✓ ☐ BATHURST
- ✓ ☐ BRISBANE
- ✓ ☐ BROKEN HILL
- ✓ ☐ COFFS HARBOUR
- ✓ ☐ DUBBO
- ✓ ☐ GOULBURN
- ✓ ☐ GRAFTON
- ✓ ☐ GRIFFITH
- ✓ ☐ MAITLAND
- ✓ ☐ NEWCASTLE
- ✓ ☐ QUEANBEYAN
- ✓ ☐ SHOAL BAY
- ✓ ☐ SYDNEY
- ✓ ☐ TAMWORTH
- ✓ ☐ TAREE
- ✓ ☐ TWEED HEADS
- ✓ ☐ WAGGA WAGGA
- ✓ ☐ WOLLONGONG

Average of Property Median Value by City/Town



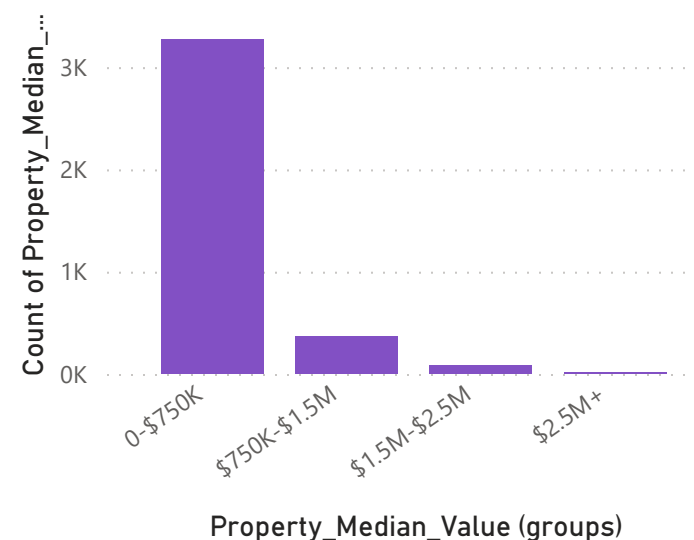
Average of Property Median Value by Suburb



Average Property Median Value by Postcode

postcode	Average of Property_Median_Value
2063	3210000.00
2092	2655700.00
2069	2510000.00
2068	2272500.00
2073	2235000.00
2028	2230000.00
2110	2200000.00
2071	2150000.00
2021	2100000.00
2070	2070040.00
2025	2006000.00
2108	2000000.00
2027	1915000.00
2045	1910000.00
2032	1870000.00
Total	531698.74

Properties in grouped Property Median Value Prices



Properties on Geographic Map

