

HR ANALYTICS DASHBOARD

Associates
Degree

Bachelor's
Degree

Doctoral
Degree

High School

Master's
Degree

Overall Employees

1470

Active Employee

1233

Avg age of Employee

37

Attriton

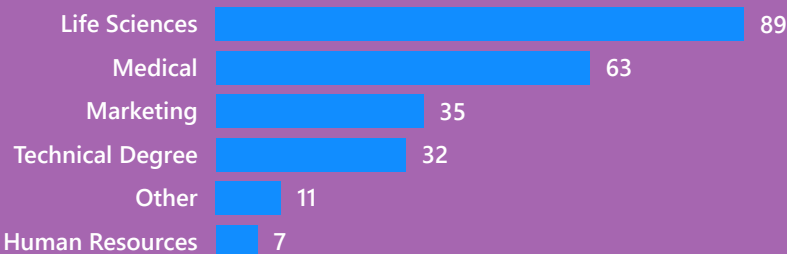
237

Attriton Rate

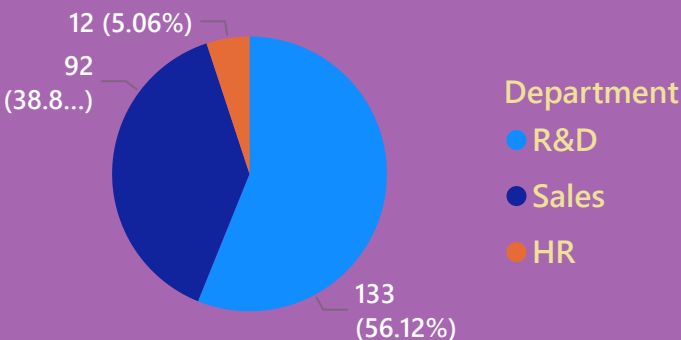
16.12%

Education Field wise Attrition

Education Field

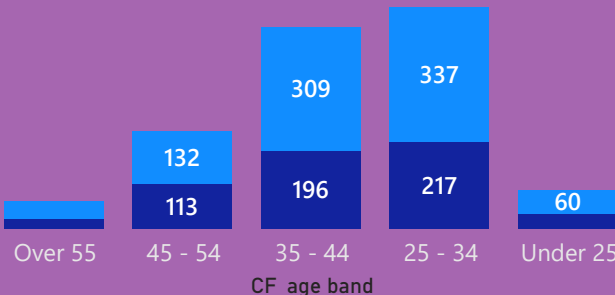


Department wise Attrition



No of Employees by Age Group

Gender ● Female ● Male



Job Satisfaction Rating

Job Role	1	2	3	4	Total
Sales Representative	12	21	27	23	83
Sales Executive	69	54	91	112	326
Research Scientist	54	53	90	95	292
Research Director	15	16	27	22	80
Manufacturing Director	26	32	49	38	145
Manager	21	21	27	33	102
Laboratory Technician	56	48	75	80	259
Human Resources	10	16	13	13	52
Healthcare Representative	26	19	43	43	131
Total	289	280	442	459	1470

Attrition Rate by Gender for Different Age Groups

