

Credit Card Financial Dashboard

Weekly Status Report



Project Objective

To develop a comprehensive credit card weekly dashboard that provides real-time insights into key performance metrics and trends, enabling stakeholders to monitor and analyze credit card operations effectively.



Credit Card Transaction Report

Revenue

57M

Total Interest

8.0M

Amount

45.5M

Count

667.2K

card_category	Sum of Revenue	Sum of total_trans_amt	Sum of interest_earned
Blue	47188612	37840749	66,14,172.62
Gold	2533682	2091362	3,84,755.16
Platinum	1135608	953314	1,61,629.05
Silver	5659109	4647596	8,21,922.98
Total	56517011	45531021	79,82,479.81

Q4

Q3

Q2

Q1

week_start_date

All

F

M

Gold

Silver

Blue

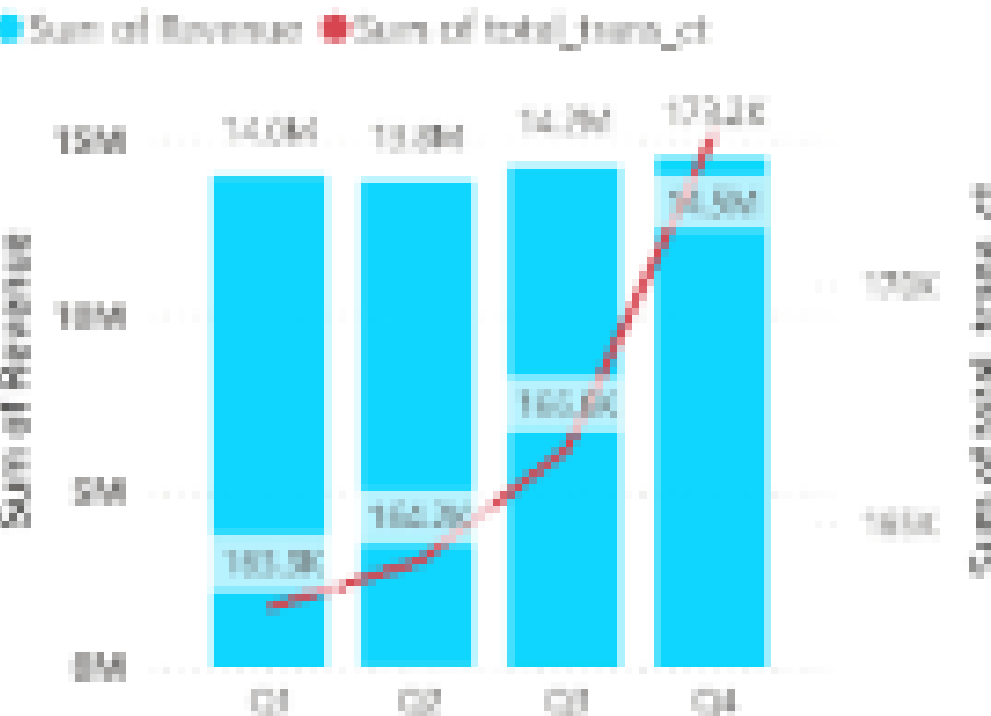
Plati...

low


Med

High

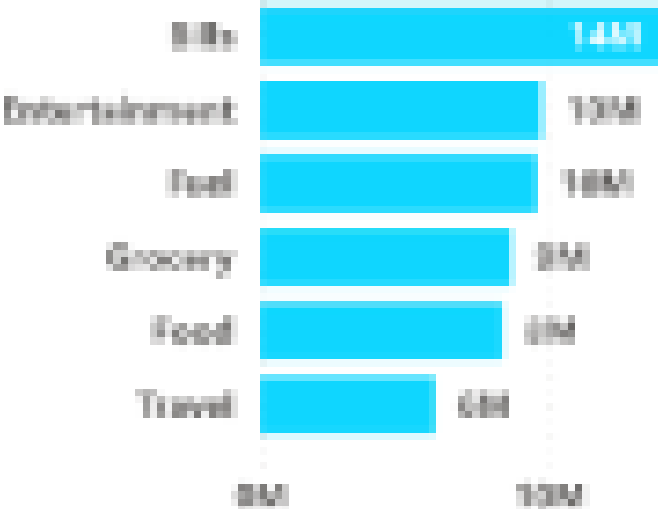
QTR Revenue and Sum of total_trans_ct by qtr



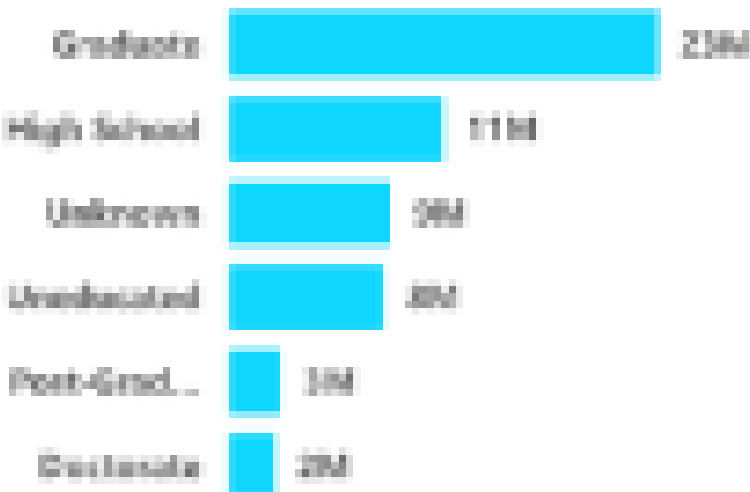
Revenue by exp_type



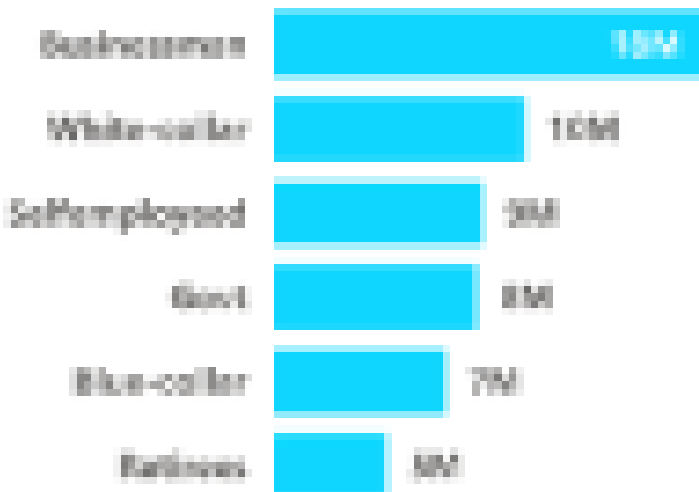
Revenue by exp_type



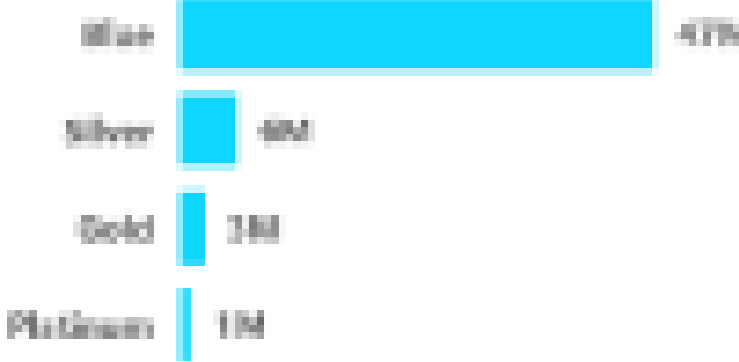
Revenue by exp_type



Revenue by exp_type



Revenue by Card Category





Credit Card Customer Report

Q4

Q3

Q2

Q1

week_start_date

18

Revenue

57M

Total Interest

8M

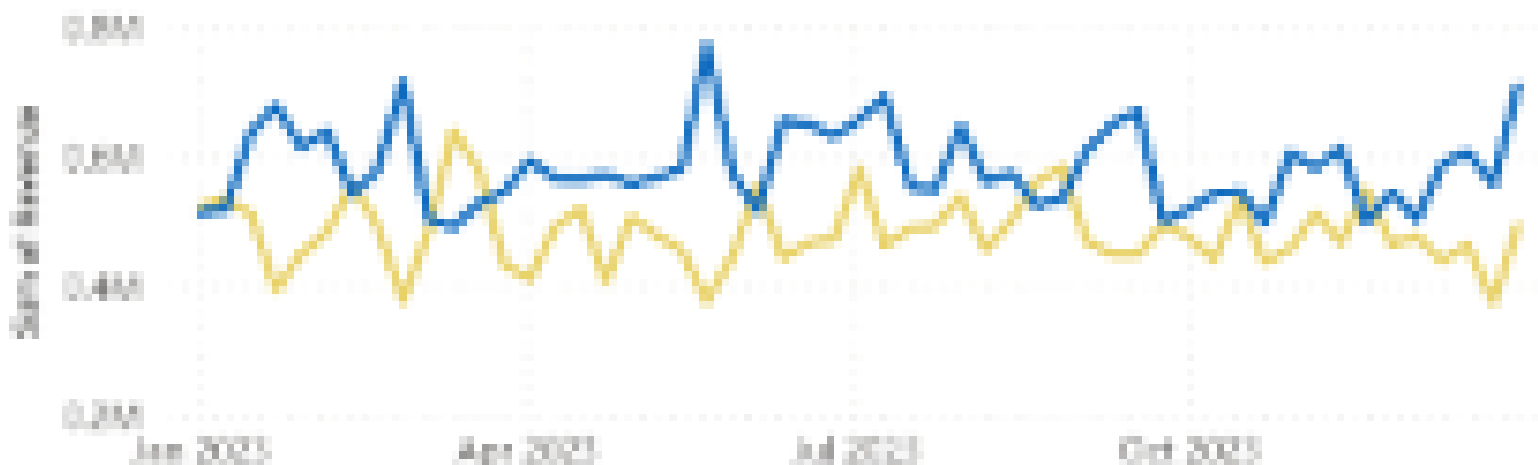
Income

588M

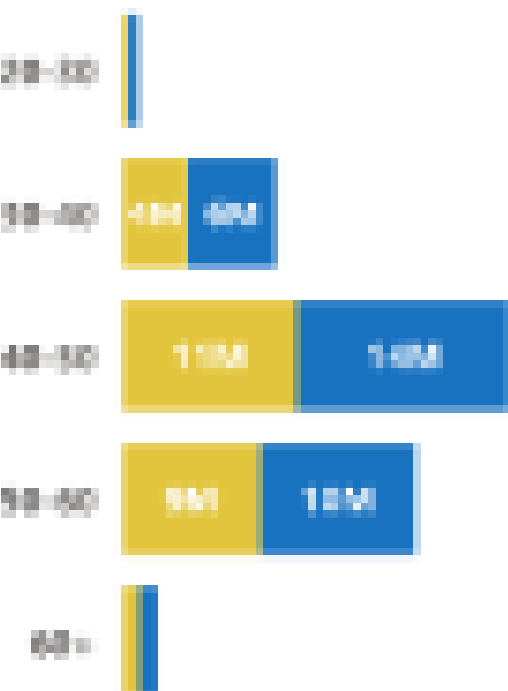
Count

3.19

Revenue by Week



Revenue by Age Group



M

31M

F

26M

Gold

Silver

Blue

Platinum

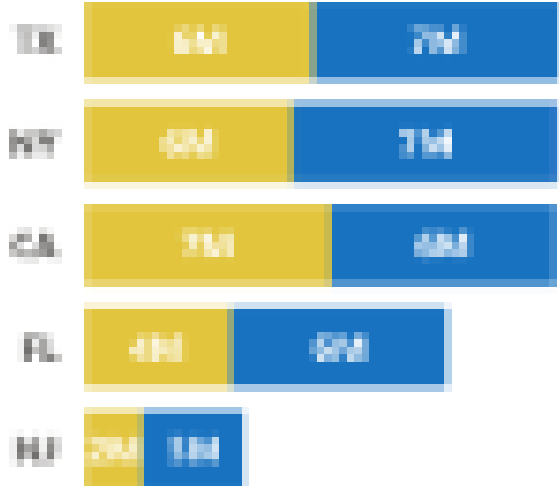
Swipe

Online


Chip

customer_job	Sum of Revenue	Sum of Income	Sum of Interest
Blue-collar	7040506	73516911	9,67,
Businessman	17697472	190350431	25,64,
Govt	8335534	90834727	11,82,
Retirees	4617448	49519308	6,41,
Selfemployed	8542826	77658931	11,41,
Total	54517011	587589783	79,82,

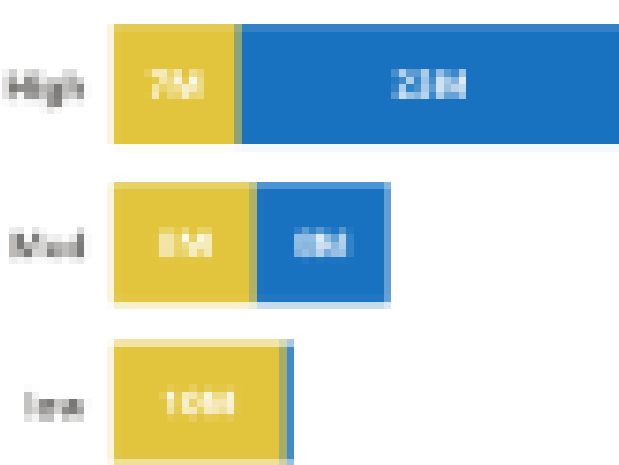
Top 5 States



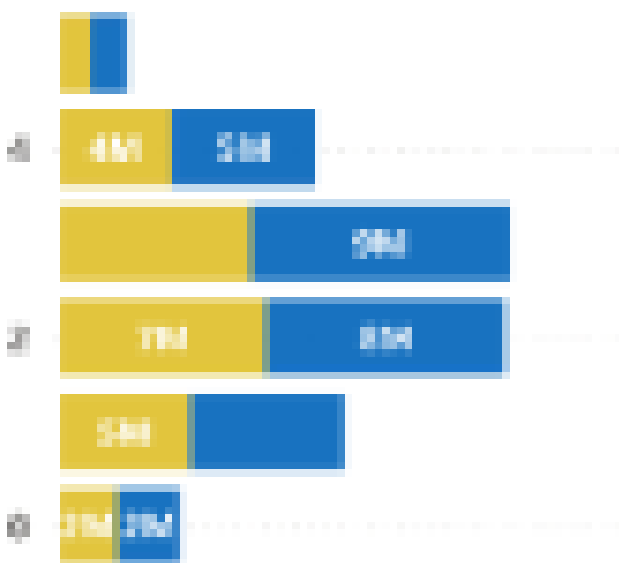
Revenue by Marital Status



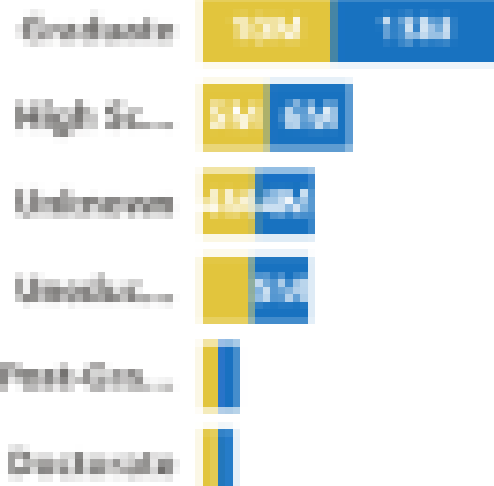
Revenue by Income Group



Revenue by Dependent



Revenue by Education



Project Insights - Week 53 (31st Dec)

WOW (Week Over Week) change:

- Revenue increased by 28.8%
- Total transaction amount and count increased by xx% and xx%
- Customer count increased by xx%

Overview YTD (Year To Date):

- Overall revenue is 57M
- Total interest is 8M
- Total transaction amount is 46M
- Male customers are contributing more in revenue i.e., 31M and female 26M
- Blue and silver credit card are contributing to 93% of overall transactions
- TX, NY and CA is contributing 68%
- Overall Activation rate is 57.5%
- Overall Deliquent rate is 6.06%



Thank You