

Credit Card Transaction Report

56.5M

Revenue

8.0M

Interest_Earned

45.5M

Total_Trans_Amt

667.2K

Total_Trans_Vol

Q4

Q3

Q2

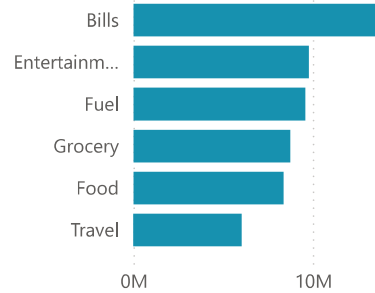
Q1

Week_Start_Date


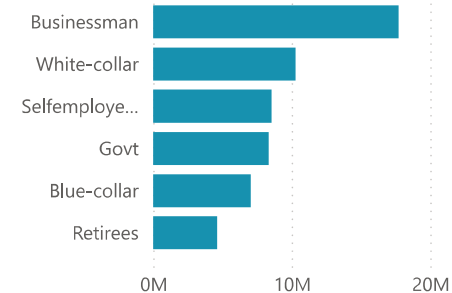
All

Card_Category	Revenue	Total_Trans_Amt	Interest_Earned
Blue	4,71,88,611.62	37840749	66,14,172.62
Silver	56,59,108.98	4647596	8,21,922.98
Gold	25,33,682.16	2091362	3,84,755.16
Platinum	11,35,608.05	953314	1,61,629.05
Total	5,65,17,010.81	45533021	79,82,479.81

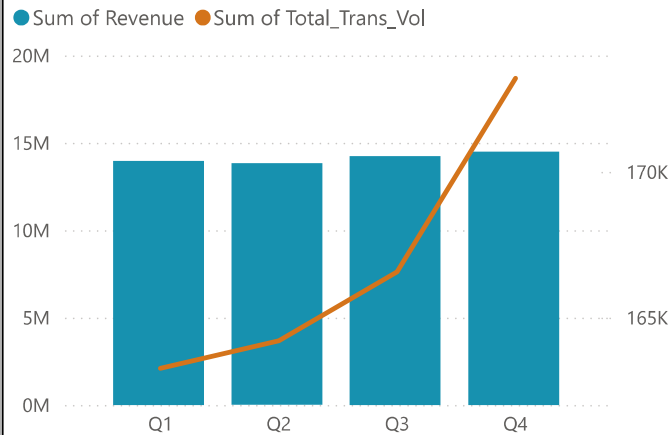
Revenue by Exp_Type



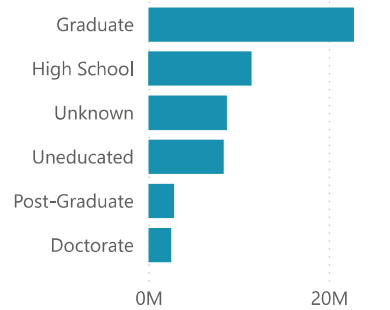
Revenue by Occupation



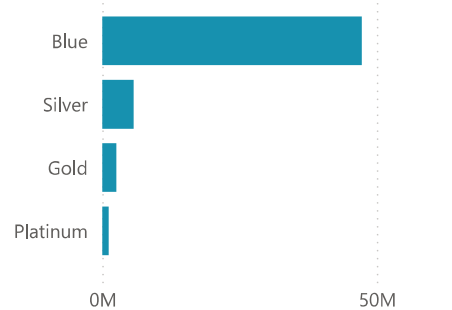
QTR Revenue and Total_Trans_Vol



Revenue by Education



Revenue by Chip_Type



Revenue by Exp_Type

