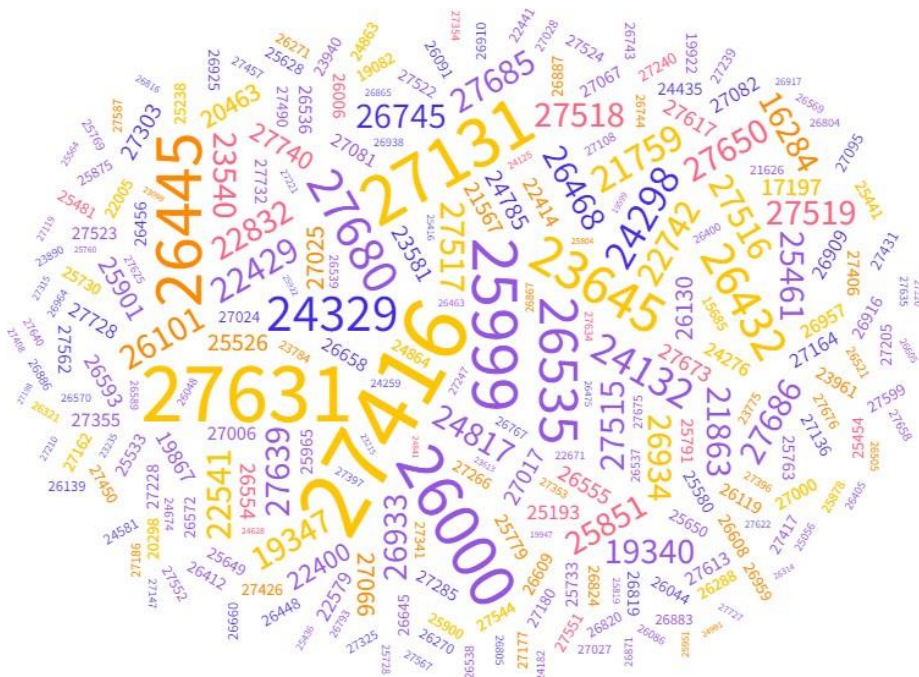
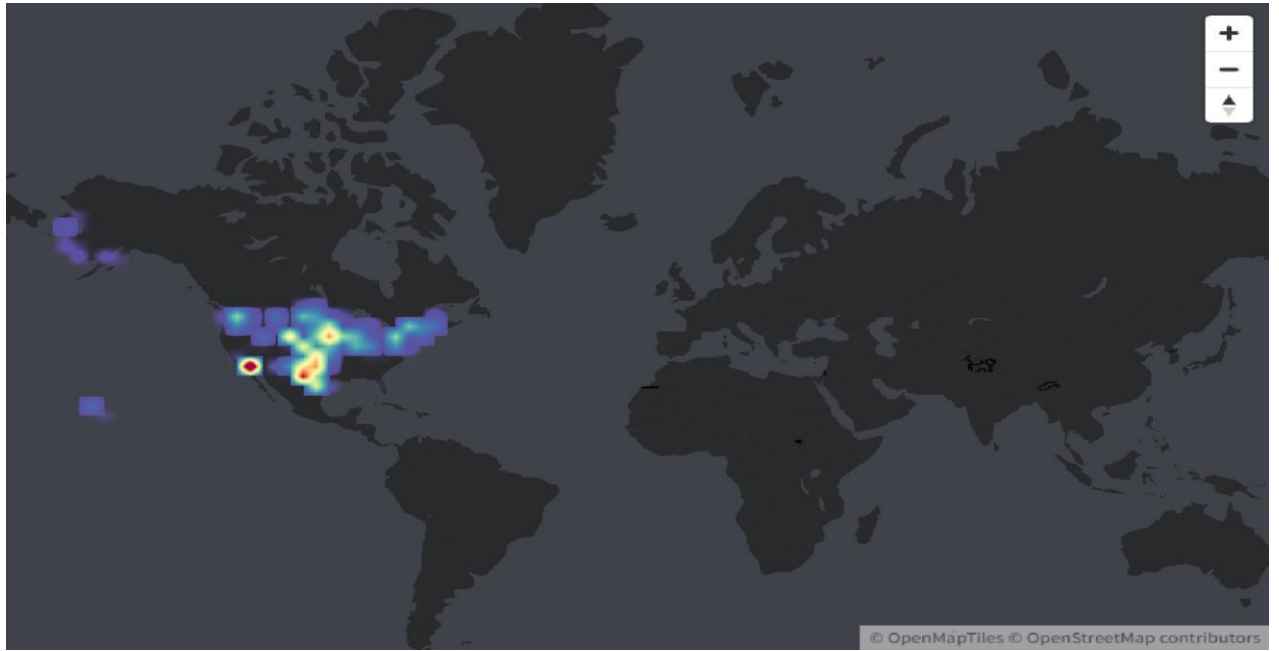
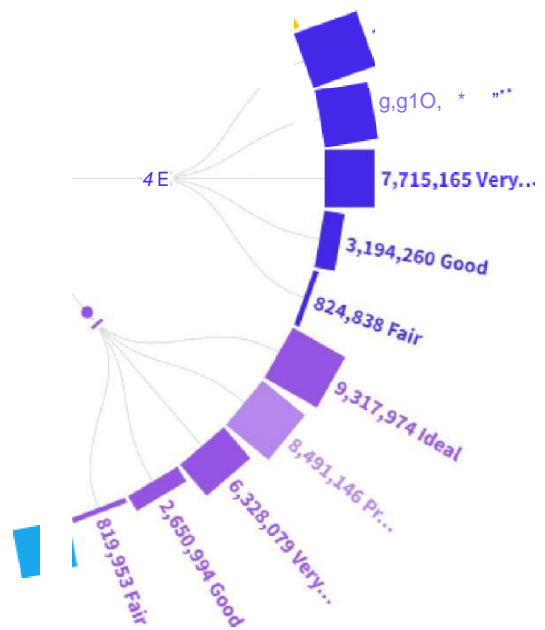


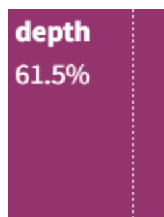
Data Visualisation-Assignment-2:

19BIT029_SHRI DHARSHINI D






Show results for 0.23 Δ *



cut color clari depth table price x

Source: United States Wind Turbine Database



G
11,292

E
Idea Premium 9197

F
9542

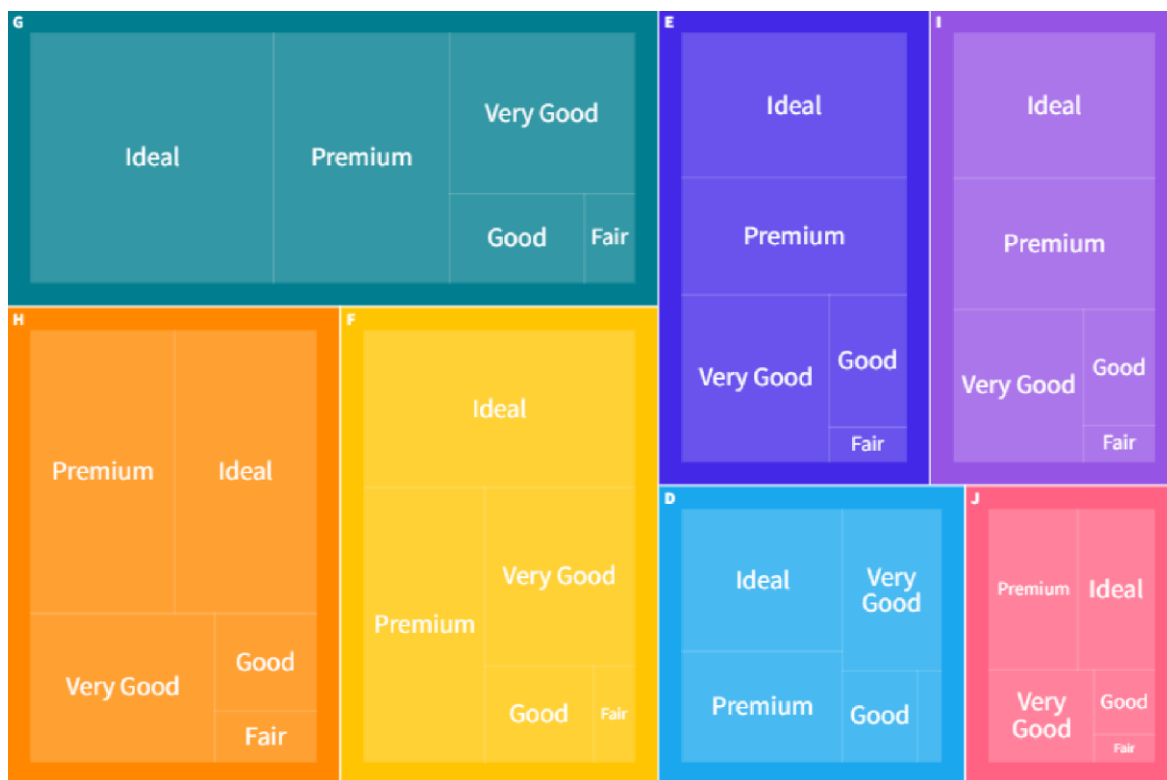
H
8304

D
6775

Idea rem u beby S422

2808





carat	0.2	0.21	0.22	0.23	0.24	0.2S	0.26	0.27	0.28	0.29	0.3	0.3I	0.32	0.33
0.34	0.35	0.36	0.37	0.38	0.39	0.4	0.41	0.42	0.43	0.44	0.45	0.46	0.4T	0.48
0.49	0.5	0.51	0.52	0.53	0.54	0.55	0.56	0.57	0.58	0.59	0.6	0.61	0.62	0.63
0.64	0.65	0.66	0.67	0.68	0.69	0.7	0.71	0.72	0.73	0.74	0.7S	0.76	0.7T	0.78
0.79	0.8	0.81	0.82	0.83	0.84	0.8S	0.86	0.87	0.88	0.89	0.9	0.91	0.92	0.93
0.94	0.95	0.96	0.97	0.98	0.99	1	1.01	1.02	1.03	1.04	1.05	1.06	1.07	1.08
1.09	1.1	1.1i	1.12	1.13	1.14	1.15	1.16	1.17	1.18	1.19	1.2	1.21	1.22	1.23
1.24	1.25	1.26	z•27	z•28	z•29	1.3	1.31	1.32	1.33	z•34	z•35	y36	1.3T	1.38
1.39	1.4	1.41	z•42	z•43	z•44	1.45	1.46	1.47	1.48	z•49	z•5	z•51	1.52	1.53
1.54	1.55	1.56	1.57	1.58	1.59	1.6	1.61	1.62	1.63	1.64	1.65	1.66	1.6T	1.68
1.69	1.7	1.7i	1.72	1.73	1.74	1.75	1.76	1.77	1.78	1.79	1.8	1.81	1.82	1.83
1.84	1.85	1.86	z•87	z•88	z•89	1.9	1.91	1.92	1.93	z•94	z•95	y96	1.9T	1.98
1.99	2	2.01	2.02	2.03	2.04	2.05	2.06	2.07	2.08	2.09	2.1	2.1i	2.12	2.13
2.14	3.15	2.16	2.17	2.18	2.19	3.2	3.21	2.22	2.23	2.24	2.25	2.26	3.2T	2.28
2.29	3.3	3.3i	2.32	2.33	2.34	2.35	3.36	2.37	2.38	2.39	2.4	2.41	3.42	3.43
2.44	2.45	2.46	2.47	2.48	2.49	2.5	2.51	2.52	2.53	2.54	2.55	2.56	2.5T	2.58
2.59	2.6	2.6i	2.63	2.64	2.65	2.66	2.67	2.68	2.7	2.71	2.72	2.74	2.75	2.77
2.8	3	3.01	3.02	3.04	3.05	3.11	3.22	3.34	3.4	3.5	3.51	3.65	3.6/	4
4.13	4.5	5.01												

