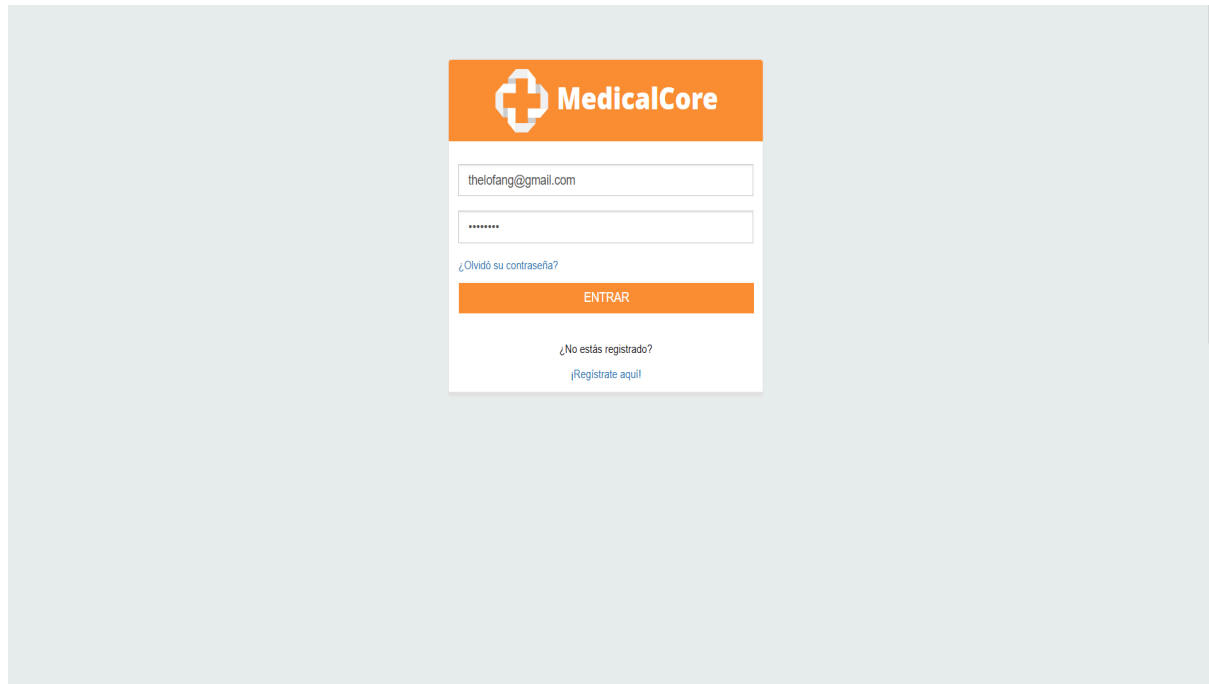


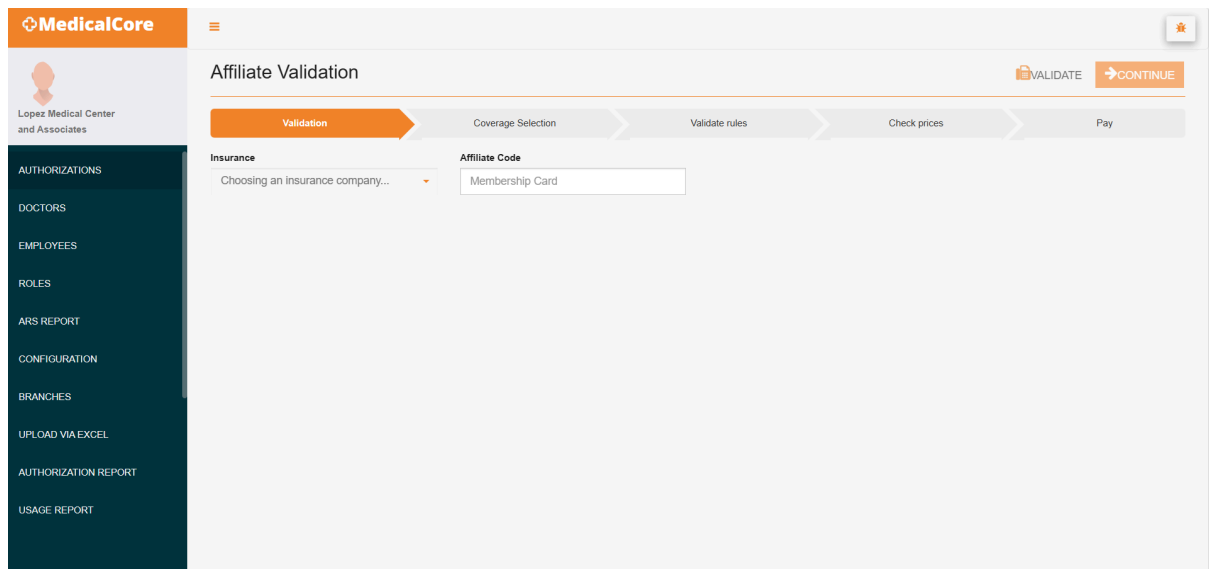
lo

1. Login Page



The login page features a central white box on a light gray background. At the top of the box is the MedicalCore logo, which consists of a white cross on an orange square followed by the text "MedicalCore". Below the logo are two input fields: the first contains the email "thelofang@gmail.com" and the second contains a masked password "*****". A link "¿Olvidó su contraseña?" is positioned below the password field. An orange button labeled "ENTRAR" is centered below the link. At the bottom of the box, there is a link "¿No estás registrado?" followed by a blue link "¡Regístrate aquí!".

2. AUTHORIZATIONS




The authorizations page has a dark teal sidebar on the left with a white "MedicalCore" header. The sidebar contains a user profile for "Lopez Medical Center and Associates" and a list of menu items: "AUTHORIZATIONS", "DOCTORS", "EMPLOYEES", "ROLES", "ARS REPORT", "CONFIGURATION", "BRANCHES", "UPLOAD VIA EXCEL", "AUTHORIZATION REPORT", and "USAGE REPORT". The main content area is titled "Affiliate Validation" and includes a progress bar with five steps: "Validation" (active), "Coverage Selection", "Validate rules", "Check prices", and "Pay". To the right of the progress bar are "VALIDATE" and "CONTINUE" buttons. Below the progress bar, there are two sections: "Insurance" with a dropdown menu labeled "Choosing an insurance company..." and "Affiliate Code" with a text input field containing "Membership Card".

lo

3. Doctor

MedicalCore


Lopez Medical Center
and Associates

AUTHORIZATIONS
DOCTORS
EMPLOYEES
ROLES
ARS REPORT
CONFIGURATION
BRANCHES
UPLOAD VIA EXCEL
AUTHORIZATION REPORT
USAGE REPORT

Doctor Maintenance

NEW DOCTOR

LOOK FOR:


Look for

Q

No existe información para mostrar

4. Employees

MedicalCore


Lopez Medical Center
and Associates

AUTHORIZATIONS
DOCTORS
EMPLOYEES
ROLES
ARS REPORT
CONFIGURATION
BRANCHES
UPLOAD VIA EXCEL
AUTHORIZATION REPORT
USAGE REPORT

List of Employees

NEW EMPLOYEE

LOOK FOR:

Look for

Q

No existe información para mostrar

lo

5.Roles

MedicalCore

Lopez Medical Center and Associates

AUTHORIZATIONS

DOCTORS

EMPLOYEES

ROLES

ARS REPORT

CONFIGURATION

BRANCHES

UPLOAD VIA EXCEL

AUTHORIZATION REPORT

USAGE REPORT

Role Maintenance

Role Creation

REMOVE ROLE

NEW ROLE

KEEP

6.ARS reports

MedicalCore

Lopez Medical Center and Associates

AUTHORIZATIONS

DOCTORS

EMPLOYEES

ROLES

ARS REPORT

CONFIGURATION

BRANCHES

UPLOAD VIA EXCEL

AUTHORIZATION REPORT

USAGE REPORT

ARS Invoice Report

CLEAN

LOOK FOR

EXPORT TO EXCEL

PRINT

From: dd-mm-yyyy

Until: dd-mm-yyyy

ARS

Show All

State

Show All

Show Additional Details

7.1.1Configuration->genral profile

Lopez Medical Center and Associates

AUTHORIZATIONS

DOCTORS

EMPLOYEES

ROLES

ARS REPORT

CONFIGURATION

BRANCHES

UPLOAD VIA EXCEL

AUTHORIZATION REPORT

USAGE REPORT

Medical Center Profile

General Profile

Medical center responsible for billing

Billing independent doctors for procedures

Sharing patients between doctors

Visits in order of arrival

He admits patients

Send vaccination reminder

Send Medical History by mail

Branches

Boles

Personalized Emails

Enable open field of doctors

Use questionnaires from the center

Share Collections

Enable Finance

Enable NCF

Expand Operations

Enable Next

Enable Job Positions

Sharing employees with other centers

Patient states

lo

7.1.2 Configuration->Genral profile

		<input type="checkbox"/> Enable date preferences	
		<input type="checkbox"/> Sharing employees with other centers.	
		<input type="checkbox"/> Patient status	
		<input type="checkbox"/> Manual of queries completed	
		<input type="checkbox"/> A complete information imported from Quest	
		<input type="checkbox"/> Enter HCF manually	

Custom printing

<input type="checkbox"/> Receipts	<input type="checkbox"/> Instructions	<input type="checkbox"/> Invoices
<input type="checkbox"/> Receipts with Signature and Seal	<input type="checkbox"/> Instructions with Signature and Seal	<input type="checkbox"/> Invoices with Signature and Seal
<input type="checkbox"/> Consultations	<input type="checkbox"/> Vaccines	<input type="checkbox"/> Growth curves
<input type="checkbox"/> Medical Certificates	<input type="checkbox"/> Medical Leave	<input type="checkbox"/> Workplace Accident
		<input type="checkbox"/> Letter of Reference

Reminders

<input type="checkbox"/> Send vaccination reminder	<input type="checkbox"/> Send Medical History by mail	<input type="checkbox"/> Visit Reminder	<input type="checkbox"/> Reminder of upcoming visit
--	---	---	---

Cases

<input checked="" type="checkbox"/> General Inquiry	<input type="checkbox"/> Pregnancy	<input type="checkbox"/> Pediatrics	<input type="checkbox"/> Ophthalmology
<input type="checkbox"/> Emergency			

Additional information

<input type="checkbox"/> Recipe	<input type="checkbox"/> Follow-up as a consultation	<input type="checkbox"/> Sort alphabetically (Patient last)	<input type="checkbox"/> Hide procedure amounts
<input type="checkbox"/> Show summary appointment in calendar	<input type="checkbox"/> Independent agency	<input type="checkbox"/> Shift number	<input type="checkbox"/> Request permission for services agenda
CASES (ACTIVE)	MINUTES OF MEETING	<input type="checkbox"/> Follow-up such as Prenatal Planning	<input type="checkbox"/> Productivity Report (Payment Methods)
<input type="text"/>	<input type="text"/>		

Patient History

<input type="checkbox"/> Reduced consultation	<input type="checkbox"/> Hide Recipes	<input type="checkbox"/> Hide Diagnoses	<input type="checkbox"/> Hide Results
<input type="checkbox"/> Hide Follow-up Questionnaires	<input type="checkbox"/> Hide Messaging	<input type="checkbox"/> Hide Procedures	<input type="checkbox"/> Hide Surgical Procedures

Telephones

Type	Telephone	
		+ADD

Directions

County	Province	Neighborhood	Address
			+ADD

7.2 Configuration->programs

MedicalCore

Logan Medical Center and Associates

General Profile

Programs

Job positions

Appointment statuses

Indications Plan

Patient Dashboard

Patient Dashboard Permissions

Operational Flow

Order of Categories

Services

Specialties

Courses

Surgical Services

Institutions

Programs

Look for:

🔍

➕ XSD

Code	Program	Description	Action

7.3 Configuration->job positions

[illegible]

7.4 Configuration->Appointment Statuses

The screenshot shows the 'Status maintenance' page in the MedicalCore system. The left sidebar contains a menu with 'Appointment statuses' highlighted. The main area displays a table of appointment statuses with columns for Description, Type, Color, and an edit icon. The table is divided into two sections: 'Agenda' and 'Operation'.

Description	Type	Color	
Agenda			
Pending confirmation	agenda	Platinum	
Confirmed	agenda	Green	
Waiting room	agenda	Yellow	
Validate	agenda	Light Blue	
Cancelled	agenda	Orchid	
Carried out	agenda	Gum	
Visited	agenda	Sky Blue	
Register	agenda	Light Blue	
Eliminated	agenda	Red Orange	
Operation			
On duty	operation	On duty	
Medical History	operation	Medical History	
Validation	operation	Validation	
Consultation	operation	Consultation	
Bill	operation	Bill	
Pay	operation	Pay	
Checkout	operation	Checkout	
Inpatient care	operation	Gum	
Inpatient care	operation	Gum	
Guarantee	operation	Guarantee	

7.5 Configuration->Indications plan

The screenshot shows the 'List of Indications Plan' page in the MedicalCore system. The left sidebar contains a menu with 'Indications Plan' highlighted. The main area displays a search bar with the text 'LOOK FOR' and a search icon. Below the search bar, there is a 'GO BACK' button and a 'NEW PLAN' button. The page is currently in a 'Loading' state, indicated by a 'Charging' icon.

7.6 Configuration->Patient Dashboard

The screenshot shows the 'Patient Dashboard' page in the MedicalCore system. The left sidebar contains a menu with 'Patient Dashboard' highlighted. The main area displays a list of 'Options to select' and a 'Selected options' section. The 'Options to select' list includes various medical and administrative items, each with a plus icon to add it to the dashboard. The 'Selected options' section is currently empty.

Options to select	Selected options
Patient Profile	
Confidence	
Monitoring Programs	
Record	
Medical History	
Initial Questionnaire	
Dental chart	
Budget	
Pre authorization	
Consultations	
Plan Personal	
Reminders	
Insurance	
Referrals	
Medications	
Results	
Additional statements	
Procedures	
Congestive prescription	
Vaccines	
Cases	
Previous Pregnancies	
Follow-up questionnaires	
Surgical Procedures	
Checklist	
Separator	
Letter of Reference	
Medical License	
Medical Certificate	
Treatment Plan	

lo

7.7 Configuration->Patient Dashboard permissions

The screenshot shows the 'Patient dashboard permissions' configuration page in the MedicalCore system. The left sidebar contains a menu with 'Patient Dashboard Permissions' highlighted. The main content area has a header 'Patient dashboard permissions' with a subtitle 'Configuring permissions for the patient dashboard'. Below this, there are two columns: 'Options to select' and 'Selected options'. The 'Options to select' column is currently empty, and the 'Selected options' column is also empty. A 'KEEP' button is visible in the top right corner.

7.8 Configuration->operational flows

The screenshot shows the 'Medical Center Operations Flow' configuration page in the MedicalCore system. The left sidebar contains a menu with 'Operational Flow' highlighted. The main content area has a header 'Medical Center Operations Flow' with a subtitle 'Configuring operational flows for the medical center'. Below this, there are two columns: 'Options to select' and 'Selected options'. The 'Options to select' column contains a list of options: 'On Duty', 'Medical record', 'Validate', 'Consult', 'Billing', 'Pay', 'Checkout', 'Waiting for Consultation', and 'Billing Wait'. The 'Selected options' column is currently empty, with a '+NEW SECTION' button and a placeholder text 'Create a new section to start your options.'.

7.9 Configuration->order of categories

7.10 Configuration-> Services

The screenshot shows the 'ServicesList of Services' configuration page in the MedicalCore system. The left sidebar contains a menu with 'Services' highlighted. The main content area has a header 'ServicesList of Services' with a subtitle 'Configuring services for the medical center'. Below this, there is a search bar with the text 'LOOK FOR:' and a placeholder 'Look for'. Below the search bar, there is a message 'There is no information to display.'.

lo

7.11 Configuration->Specialities

The screenshot shows the 'Specialities' configuration page in the MedicalCore system. The left sidebar contains a menu with options like AUTHORIZATIONS, DOCTORS, EMPLOYEES, ROLES, ARS REPORT, CONFIGURATION, BRANCHES, UPLOAD VIA EXCEL, AUTHORIZATION REPORT, and USAGE REPORT. The 'CONFIGURATION' section is expanded, showing sub-options: General Profile, Programs, Job positions, Appointment statuses, Indications Plan, Patient Dashboard, Patient Dashboard Permissions, Operational Flow, Order of Categories, Services, Specialities (highlighted), Correos, Surgical Services, and Instructions. The main content area is titled 'Specialities' and includes a search bar with the text 'Look for:'. Below the search bar is a table with columns 'Code' and 'Description'. The table lists several specialities with their codes and descriptions, and each row has edit and delete icons. A '+NEW' button is in the top right corner. At the bottom of the table, there is a pagination control showing '1/5'.

Code	Description
52	ACUPUNTURISTA
4	ALERGISTA
5	ANESTESIOLOGO
27	ANGIOLOGO
6	CARDIOLOGIA
66	CIRUGIA
69	CIRUGIA MAXILOFACIAL
7	CIRUJANO CARDIOVASCULAR
8	CIRUJANO GENERAL
9	CIRUJANO MAXILO FACIAL

7.12 Configuration->correos

The screenshot shows the 'Personal Mail' configuration page in the MedicalCore system. The left sidebar is the same as in the previous screenshot, with 'Personal Mail' highlighted under the 'CONFIGURATION' section. The main content area is titled 'Personal Mail' and includes a search bar with the text 'Look for:'. Below the search bar is a table with columns 'Description' and 'Type'. The table is currently empty. A '+ADD' button is in the top right corner. At the bottom of the table, there is a pagination control showing '1/5'.

Description	Type
-------------	------

7.13 Configuration->Surgical services

The screenshot shows the 'Surgical Procedures' configuration page in the MedicalCore system. The left sidebar is the same as in the previous screenshots, with 'Surgical Services' highlighted under the 'CONFIGURATION' section. The main content area is titled 'Surgical Procedures' and includes a search bar with the text 'Look for:'. Below the search bar is a table with columns 'Description' and 'Type'. The table is currently empty. A '+ADD' button is in the top right corner. At the bottom of the table, there is a pagination control showing '1/5'.

Description	Type
-------------	------

lo

7.14 Configuration->instructions

MedicalCore

Lopez Medical Center and Associates

Maintenance of Indications

Look for:

Description	Type	Result Type
Tomography	STUDIES	
SONOGRAPHY	STUDIES	
Coprological	LABORATORY	
PCR	LABORATORY	
protein electrophoresis	LABORATORY	
Vitamin D	LABORATORY	
HER	LABORATORY	
Erythrocyte sedimentation rate * Webergren	LABORATORY	
25 oh old	LABORATORY	
MRI Left Knee	OTHERS	

< 1/190 >

8. Branches

MedicalCore

Lopez Medical Center and Associates

Branch Maintenance

Look for:

Name	Address	Principal	Status
------	---------	-----------	--------

< 1/0 >

9. Upload via excel

MedicalCore

Lopez Medical Center and Associates

Upload Excel Files

Click to select an Excel file


No file chosen

Send medical history email ☐

lo

10. Authorization report

MedicalCore


Lopez Medical Center
and Associates

AUTHORIZATIONS

DOCTORS

EMPLOYEES

ROLES

ARS REPORT

CONFIGURATION

BRANCHES



UPLOAD VIA EXCEL

AUTHORIZATION REPORT

USAGE REPORT

Authorization report


[LOOK FOR](#) [PRINT](#)

From:  Until:  Provider type: Insurance:

There is no data to display. Please enter new search parameters.

11. Usage Report

MedicalCore


Lopez Medical Center
and Associates

AUTHORIZATIONS

DOCTORS

EMPLOYEES

ROLES

ARS REPORT

CONFIGURATION

BRANCHES



UPLOAD VIA EXCEL

AUTHORIZATION REPORT

USAGE REPORT

Usage reports

[GO TO HOME](#) [EXPORT TO EXCEL](#) [LOOK FOR](#)

From:  Until:  User Type: Center Name:

There is no data to display. Please enter new search parameters.