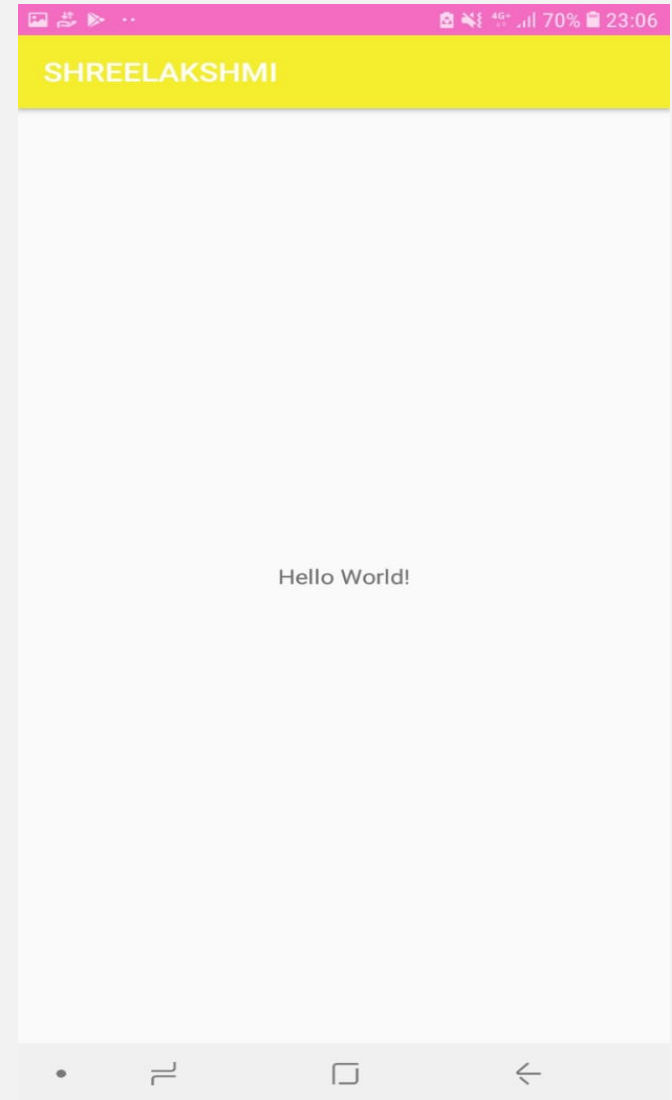


BASICS AND FUNDAMENTALS OF ANDROID

- Installing android studio:
 - Download android studio.
 - Start a new android studio project.
 - Create android project.
 - Target android devices.
 - Add an activity to mobile.
 - Configure activity.
- Setting up the android device.
- Running the app.



CREATING LAYOUTS USING XML

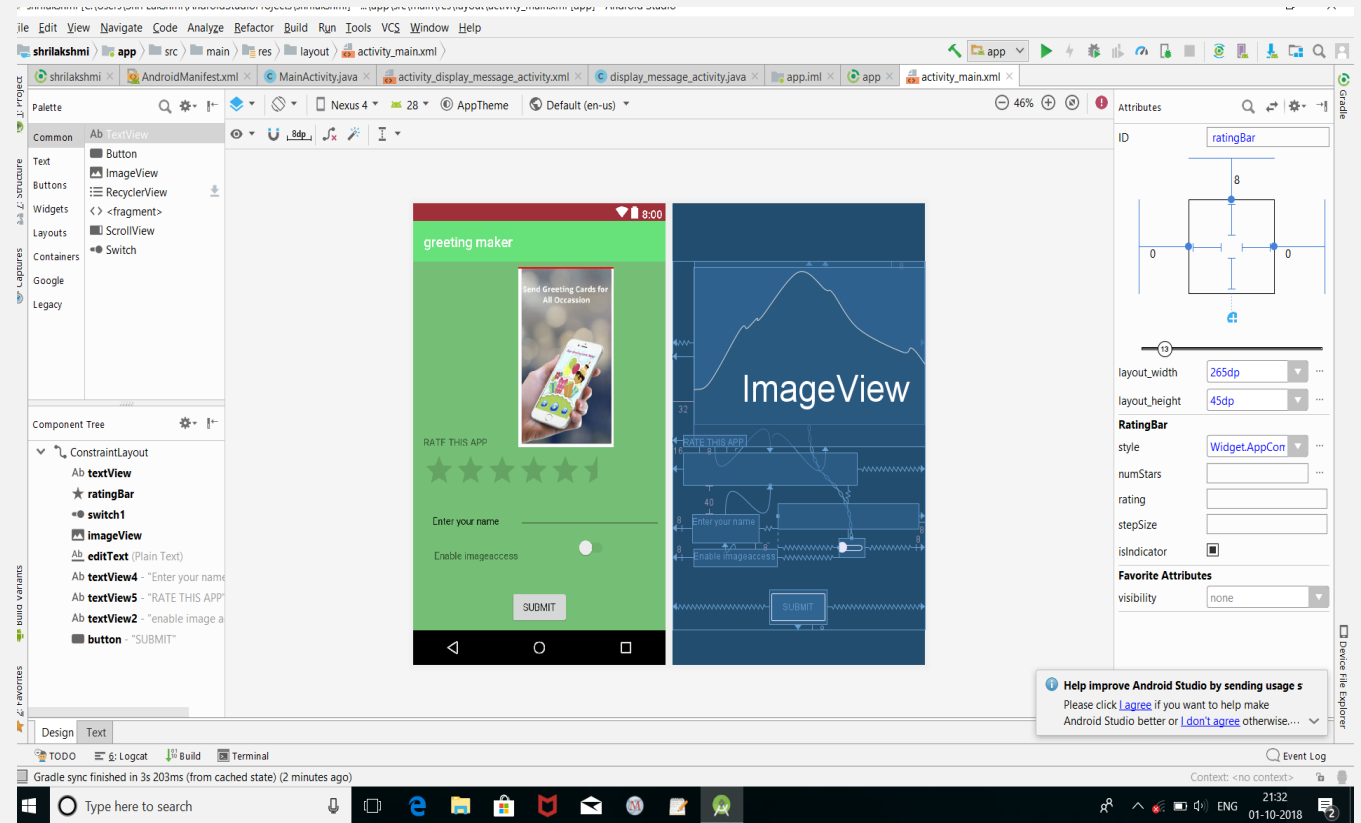
- Basic overview of View and ViewGroups:

- Different views that can be used:

1. TextView
2. EditText
3. ImageView
4. Button and many more..

- ViewGroups in XML

1. LinearLayout
2. RelativeLayout



greeting maker



RATE THIS APP



Enter your name

enable image access



SUBMIT



greeting maker



RATE THIS APP



Enter your name

sara

enable image access



SUBMIT



UNDERSTANDING ACTIVITIES WITH JAVA

START ANOTHER ACTIVITY:

- ☐ Respond to the send button
- ☐ Build an intent
- ☐ Create the second activity
- ☐ Add a text view
- ☐ Display the message
- ☐ Add up navigation
- ☐ Run the app

Greeting maker



WRITE A WISH


RATINGS



NEXT



Greeting maker



WRITE A WISH

Happy birthday!! 🎉🍰🎂

RATINGS



NEXT



Greeting maker

happy bday!!



GOOGLE APIS

- Google APIs: making use of google maps for android API
 - Create a new project.
 - Add a map to this activity using SupportMapFragment view.
 - Place a marker at your home location

