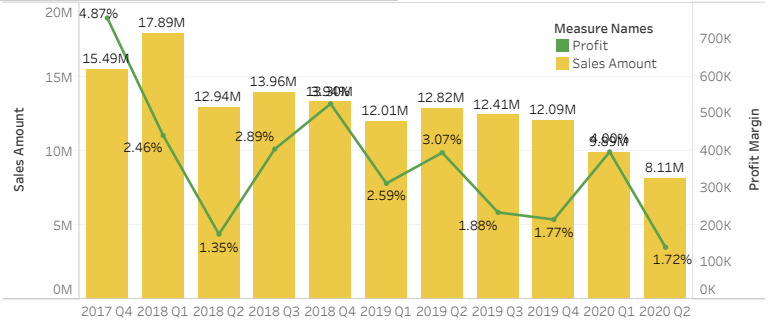
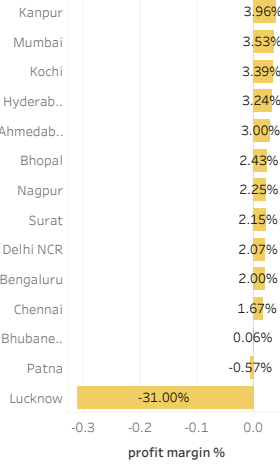
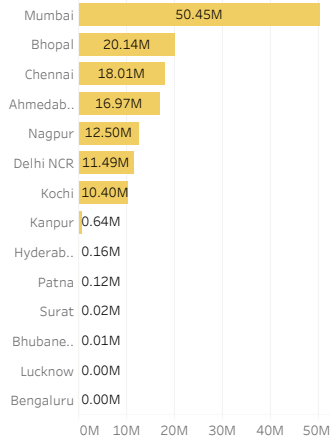


2017 2018 2019 2020

Jan Feb Mar Apr May Jun Jul Aug Sept Oct Nov Dec

Total Revenue  
140.93M

Total Profit  
3,981,399



Custmer Name	Sales Amount	Profit	profit %
Electricalslytical	47,395,576	1,673,364	3.53%
Surge Stores	28,400,649	652,607	2.30%
Info Stores	6,776,127	77,847	1.15%
Excel Stores	5,683,351	162,387	2.86%
Nixon	4,861,438	113,729	2.34%
Nomad Stores	4,475,016	61,768	1.38%
Premium Stores	4,154,383	81,958	1.97%
Propel	4,081,577	137,838	3.38%
Atlas Stores	3,984,021	93,642	2.35%
Relief	3,777,548	111,254	2.95%
Electricalsara Stores	3,488,184	81,415	2.33%
Flawless Stores	3,222,763	191,023	5.93%
Electricalsopedia St.	2,666,896	65,904	2.47%
Integration Stores	2,164,545	51,234	2.37%
Epic Stores	2,096,487	38,639	1.84%
Power	2,067,896	55,040	2.66%
Novus	1,678,737	25,490	1.52%
Control	1,660,559	45,880	2.76%
Logic Stores	1,632,509	62,164	3.81%

