

BANK LOAN REPORT | SUMMARY

Summary

Overview

Details



State

All

Grade

All

Purpose

All

4.3K

MTD

6.9%

MoM

38.6K

Total Loan Applications

\$54.0M

MTD

13.0%

MoM

\$435.8M

Total Funded Amount

\$58.1M

MTD

15.8%

MoM

\$473.1M

Total Amount Received

12.36%

MTD

3.5%

MoM

12.0%

Average Interest Rate

13.7%

MTD

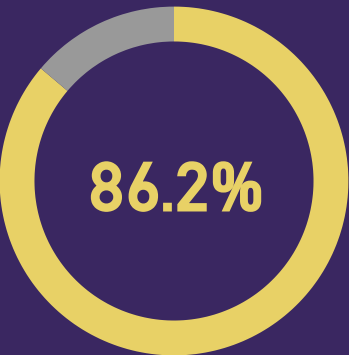
2.7%

MoM

13.3%

Average DTI

GOOD LOAN ISSUED



Good Loan Applications

33.2K

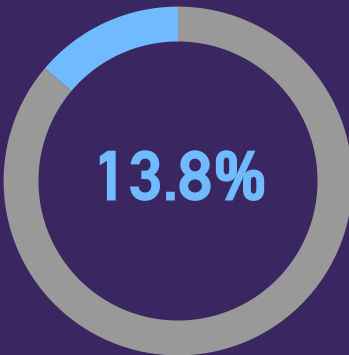
Good Loan Funded Amount

\$370.2M

Good Loan Received Amount

\$435.8M

BAD LOAN ISSUED



Bad Loan Applications

5.3K

Bad Loan Funded Amount

\$65.5M

Bad Loan Received Amount

\$37.3M

LOAN STATUS

Loan Status	Total Loan Applications	Total Funded Amount	Total Amount Received	MTD Funded Amount	MTD Total Amount Received	Avg Interest Rate	Avg DTI
Fully Paid	32145	\$35,13,58,350	\$41,15,86,256	\$4,13,02,025	\$4,78,15,851	11.64%	13.17%
Charged Off	5333	\$6,55,32,225	\$3,72,84,763	\$87,32,775	\$53,24,211	13.88%	14.00%
Current	1098	\$1,88,66,500	\$2,41,99,914	\$39,46,625	\$49,34,318	15.10%	14.72%
Grand Total	38576	\$43,57,57,075	\$47,30,70,933	\$5,39,81,425	\$5,80,74,380	12.05%	13.33%

BANK LOAN REPORT | OVERVIEW

Summary

Overview

Details

Select

Total
Amount
Received

Total
Funded
Amount

Total
Loan
Applica...

State

All

Grade

All

All

4.3K

MTD

6.9%

MoM

38.6K

Total Loan Applications

\$54.0M

MTD

13.0%

MoM

\$435.8M

Total Funded Amount

\$58.1M

MTD

15.8%

MoM

\$473.1M

Total Amount Received

12.36%

MTD

3.5%

MoM

12.0%

Average Interest Rate

13.7%

MTD

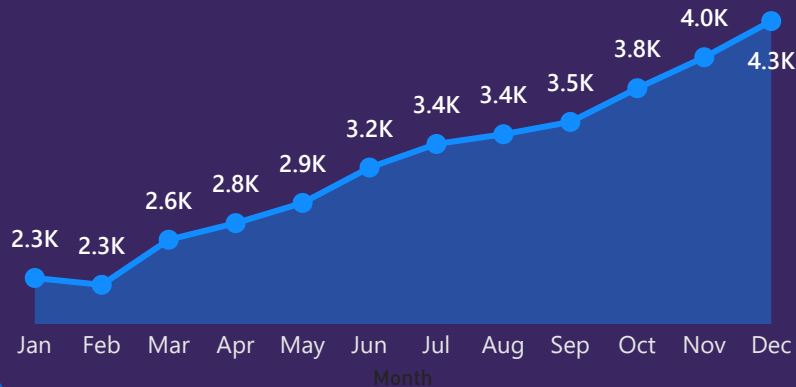
2.7%

MoM

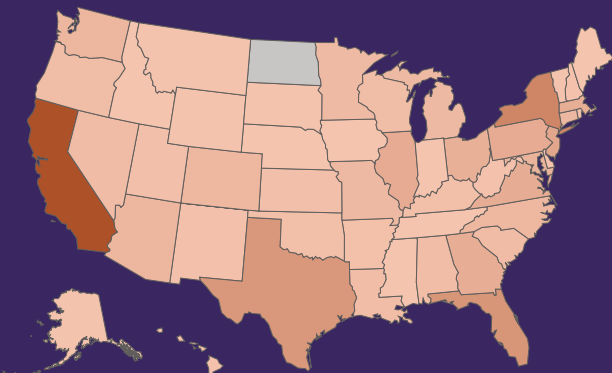
13.3%

Average DTI

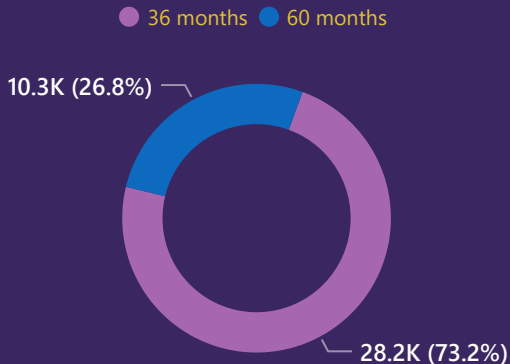
Total Loan Applications by Month



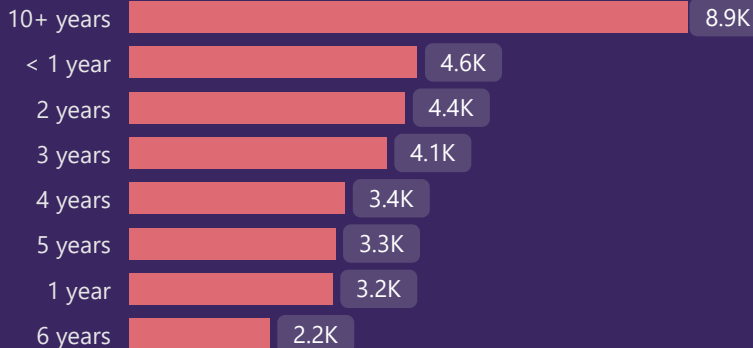
Total Loan Applications by State




Total Loan Applications by Term



Total Loan Applications by Employee Length



Total Loan Applications by Purpose



Total Loan Applications by Home Ownership



BANK LOAN REPORT | OVERVIEW

Summary

Overview

Details

4.3K

MTD

6.9%

MoM

38.6K

Total Loan Applications

\$54.0M

MTD

13.0%

MoM

\$435.8M

Total Funded Amount

\$58.1M

MTD

15.8%

MoM

\$473.1M

Total Amount Received

12.36%

MTD

3.5%

MoM

12.0%

Average Interest Rate

13.7%

MTD

2.7%

MoM

13.3%

Average DTI

Id	Purpose	Home Ownership	Grade	Sub Grade	Issue Date	Funded Amount	Interest Rate	Installment	Amount Received
54734	Debt Consolidation	RENT	B	B4	09 August 2021	\$25,000	0.12	829.10	\$29,330
55742	Credit Card	RENT	B	B5	08 May 2021	\$7,000	0.11	228.22	\$8,216
57245	Debt Consolidation	OWN	C	C2	10 March 2021	\$1,200	0.13	40.50	\$1,458
57416	Debt Consolidation	RENT	C	C3	09 November 2021	\$10,800	0.14	366.86	\$13,208
58915	Debt Consolidation	RENT	B	B3	08 April 2021	\$7,500	0.10	162.34	\$5,844
59006	Credit Card	MORTGAGE	C	C5	09 September 2021	\$3,000	0.14	102.92	\$3,705
61390	Credit Card	MORTGAGE	A	A5	10 February 2021	\$4,000	0.08	125.13	\$4,452
61419	Debt Consolidation	RENT	D	D2	10 February 2021	\$5,600	0.15	194.02	\$6,475
62102	Debt Consolidation	RENT	B	B1	10 April 2021	\$3,200	0.10	103.08	\$3,414
65426	Car	MORTGAGE	B	B1	09 August 2021	\$4,000	0.11	131.22	\$2,755
65640	Home Improvement	MORTGAGE	C	C2	08 May 2021	\$5,000	0.11	87.19	\$3,154
66431	Debt Consolidation	RENT	B	B5	09 February 2021	\$2,525	0.12	84.12	\$3,028
66749	Debt Consolidation	MORTGAGE	C	C4	08 December 2021	\$10,625	0.13	360.43	\$12,975
66943	Debt Consolidation	RENT	B	B4	10 August 2021	\$2,800	0.11	61.57	\$3,144
66964	Debt Consolidation	MORTGAGE	D	D3	08 June 2021	\$7,500	0.13	253.58	\$9,129
67503	Debt Consolidation	MORTGAGE	A	A4	09 October 2021	\$10.000	0.09	316.11	\$11,280

State

All

Grade

All

Purpose

All