

# CREDIT CARD CUSTOMER REPORT

week\_start\_date

All

Gender

M

30.9M

F

25.6M

Income Grp Revenue

High

Med

Low

Income

588M

Revenue

56.5M

CSS

3.19

Total Interest

8M

Revenue by Qtr

Q4

14.5M

Q3

14.2M

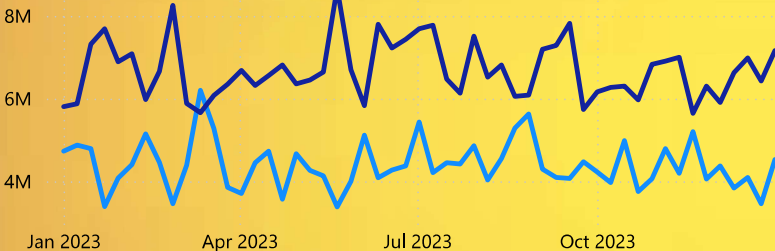
Q1

14.0M

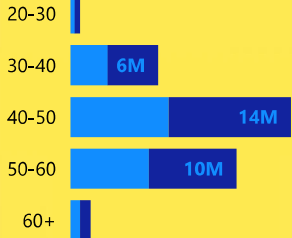
Q2

13.8M

Revenue by Week

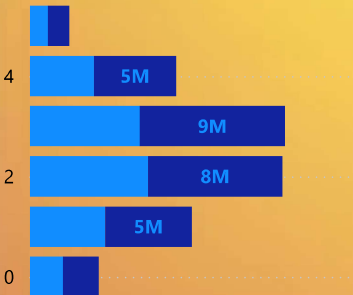


Revenue by Age group

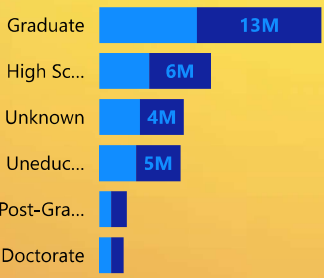


customer_job	Sum of Revenue	Sum of income	Sum of interest_earned
Blue-collar	7040606.4	73516911	967751
Businessman	17697472.0	190350431	2584604
Govt	8335533.8	90834727	1182231
Retirees	4617448.2	49619308	641692
Selfemployeed	8542826.4	77659931	1141510
White-collar	10283123.9	105618475	1464691
Total	56517010.8	587599783	7982480

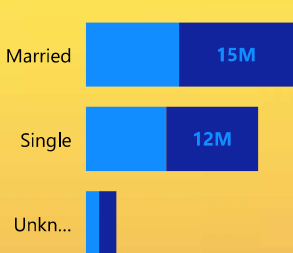
Revenue by Dependent count




Revenue by Education Level



Marital Status



Revenue by Card Categorie



Top 5 State

