

# E-commerce Sales Dashboard

Sum of Amount

438K

Sum of Profit

37K

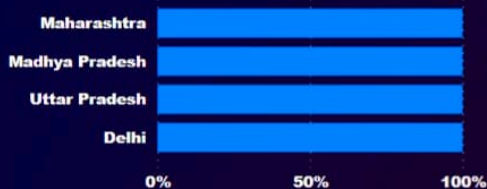
Sum of AOV

121K

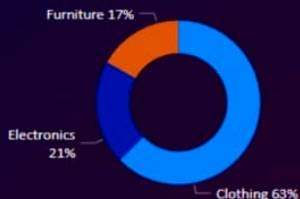
Sum of Quantity

5615

Sum of Amount by State



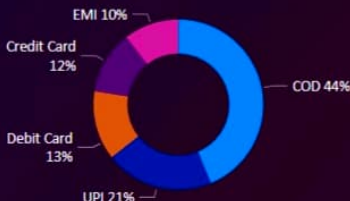
Sum of Quantity by Category



Profit by Month



Sum of Quantity by PaymentMode



Qtr 1

Qtr 2

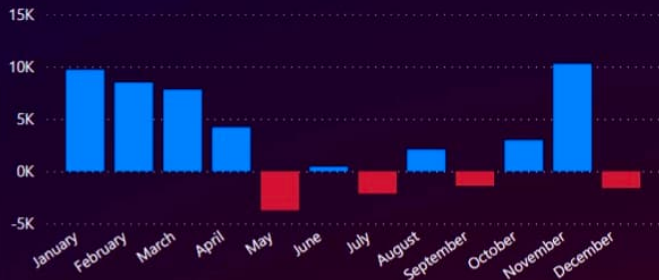
Qtr 3

Qtr 4

State

All

Profit by Month



Sum of Profit by Sub-Category

