

# Product Analysis

01-01-2019

30-03-2019

Time of th...

All

Customer

All

Branch

All

6


Products

5472

Quantity

product_line	Sum of gross_income
Electronic accessories	2,561.11
Fashion accessories	2,586.00
Food and beverages	2,673.56
<b>Total</b>	<b>15,280.30</b>

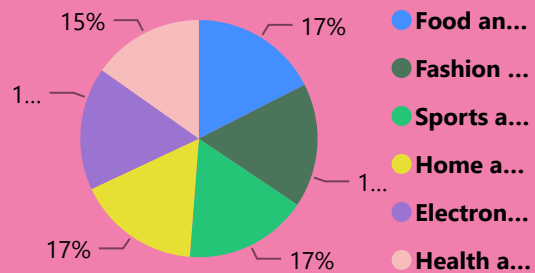
## Total sale by Month




## Gross income by products and customers

Food and beverages	Fashion accessories	Sports and toys
Member 1.49K	Normal 1.33K	Member 1.32K
Normal 1.18K	Member 1.25K	Normal 1.25K
Home and lifestyle		Health and beauty
Member 1.33K	Normal 1.23K	Member 1.2...
Electronic accessories		
Normal 1.39K	Member 1.1...	Normal 1.10K

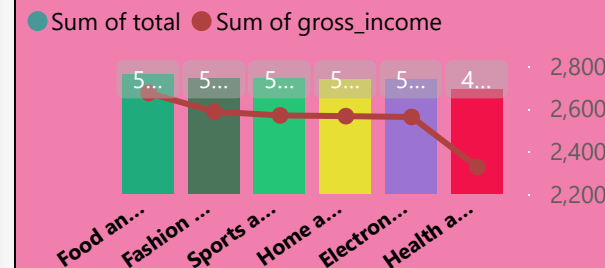
## COGS by Products



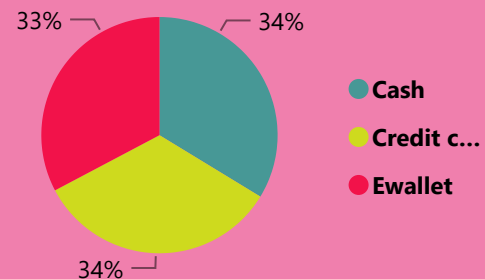
## Gross profit products



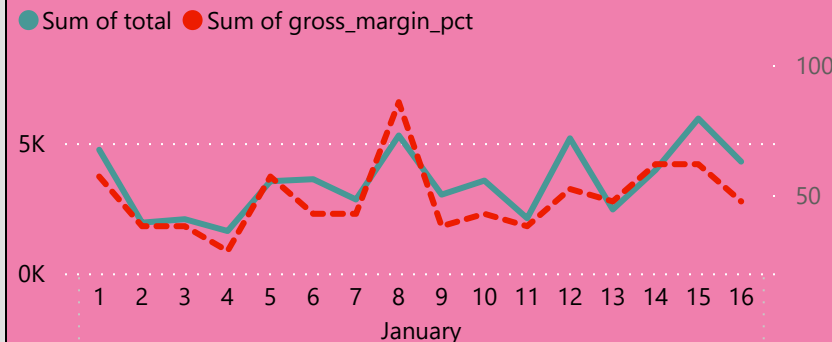
## Total sale and gross income by products



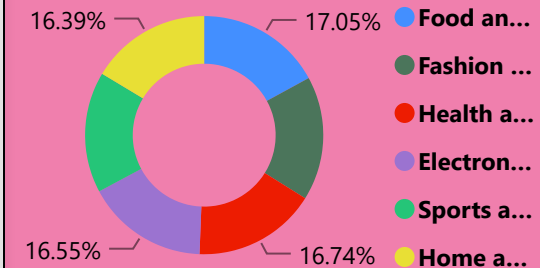
## Total sale by payment




## Total sale and gross profit



## Rating by products



## Quantity by branch



# Sales Analysis

321K

Total sales

15K

Gross income

01-01-2019

30-03-2019

Time of day

All

Branch

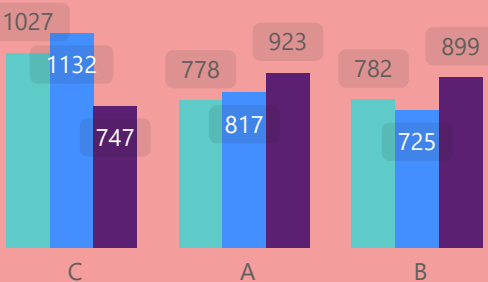
All

Customer\_type

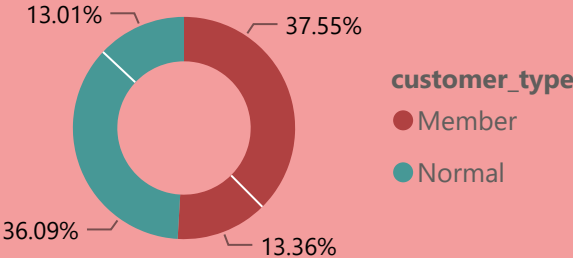
All

## Gross\_income by branch and product

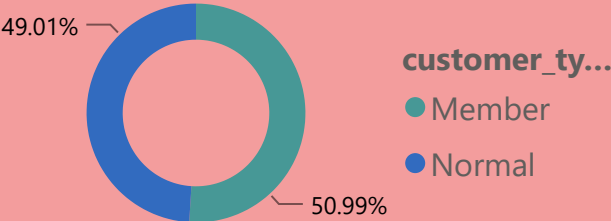
Fashion accesso... Food and bev... Sports and t...



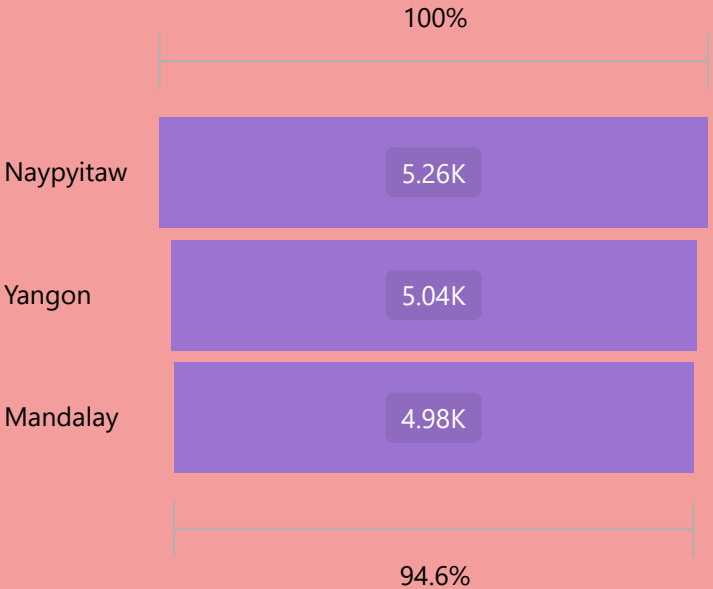
## Gross income and Quantity by customer



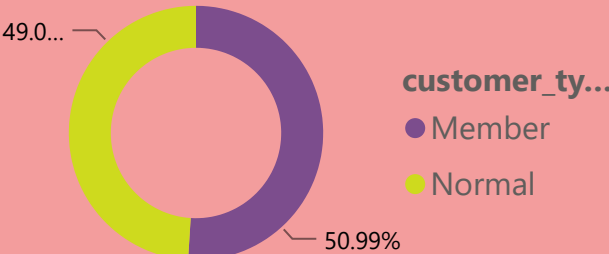
## Total sale by customer\_type



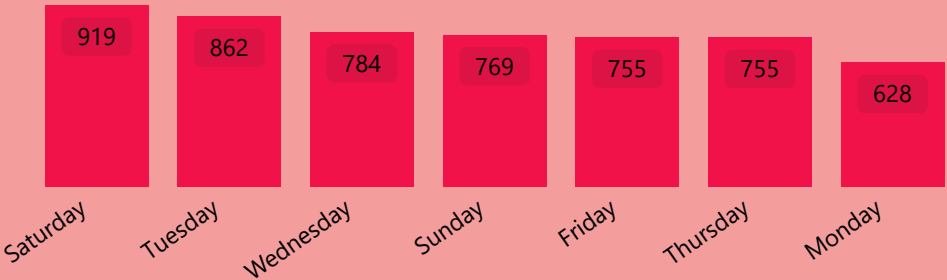
## Gross income by city



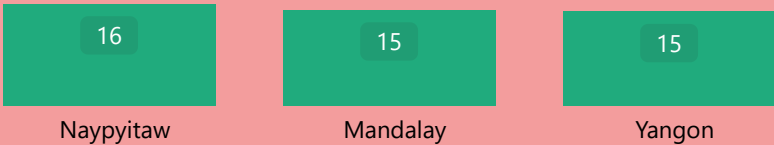
## Tax (%) by customer type



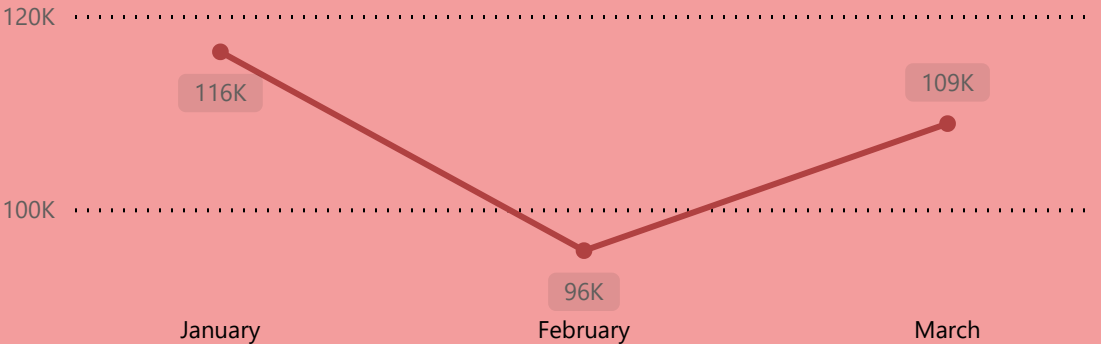
## Quantities by day



## Tax (%) by city



## Total sale by Month



# Customer Analysis

Customer type	Gross income
Member	7,791.67
Normal	7,488.63
<b>Total</b>	<b>15,280.30</b>

3  
Payment methods

995  
Customers

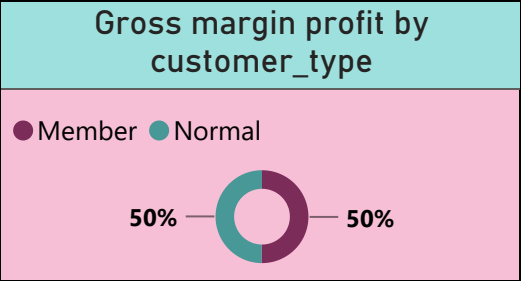
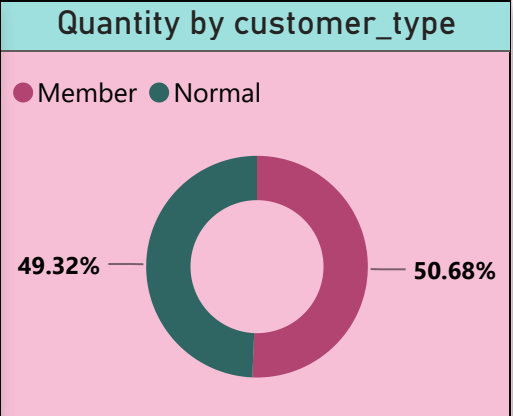
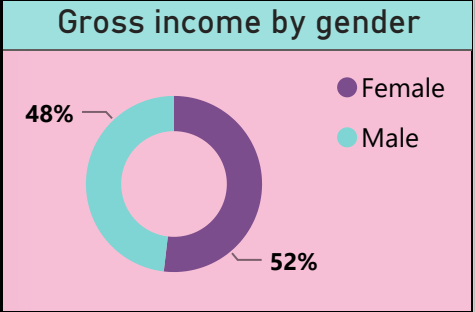
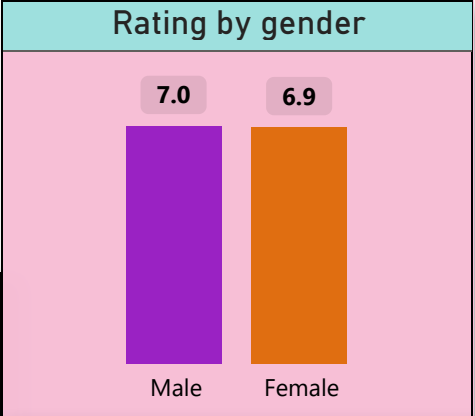
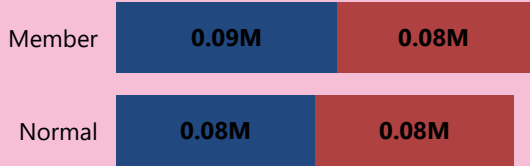
2  
Customer types

Time of day  
All

Branch  
All

## Total sale by customer\_type and gender

Female Male



01-01-2019 30-03-2019

customer\_type  
All

