








## Steps

1. Click the  button below the "What's happening?" text box
2. Type "Pizza" in the "Search Tenor" text box
3. Choose a GIF from the available options
4. Click the  button next to the "Tweet" button, below the selected GIF
5. Click the  button under the "Add Another Post.." text box
6. Type "Do you like pineapple on pizza?" in the "Add Another Post.." text box
7. Click the  button located next to "Choice 2"
8. Type "Yes", "No" and "Other" in the "Choice 1", "Choice 2" and "Choice 3" boxes, respectively
9. Select 0 from dropdown options for "Days"
10. Select 6 from dropdown options for "Hours"
11. Select 30 from dropdown options for "Minutes"
12. Click the  button
13. Click the  button at the top-right corner of the "Tweet Posted!" pop-up window.
14. Click  button on the top right corner to indicate task completion