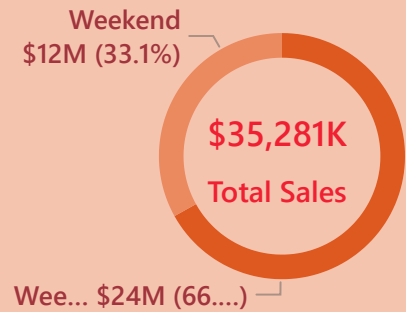


Sales Report

Month Apr 2023



Sales by Weekday / Weekend



Sales by Store Location



Total Sales

\$35,281K

▲ +20.0% | +5873.1K vs LM



Total Orders

25335

▲ +19.3% | +4.1K vs LM




Total Quantity Sold

39818

▲ +19.9% | +6.6K vs LM



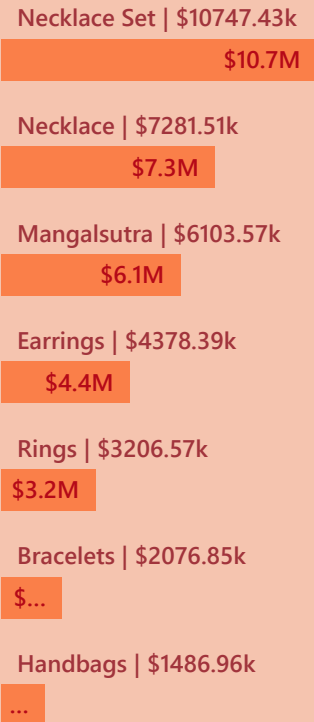
Sales Trend Over the Period



Sales by Product Category



Sales by Product Type



Sales by Day | Hours

