

ROADS ACCIDENT ANALYSIS

Road Surface

All

Weather Conditions

All

Total CY Casualties

196K

-11.9%

Total CY Accidents

144K

-11.7%

CY Fatal Casualties

3K

-32.5%

CY Fatal Serious

27K

-16.2%

CY Fatal Slight

166K

-10.6%



Agricultural

399



Bike

15610



Bus

6573



Car

155804



Other vehicle

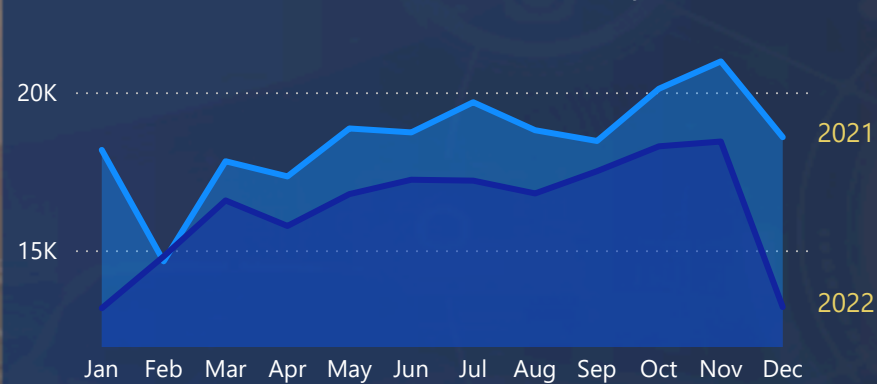
1446



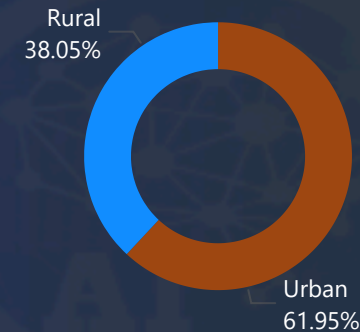
Van

15905

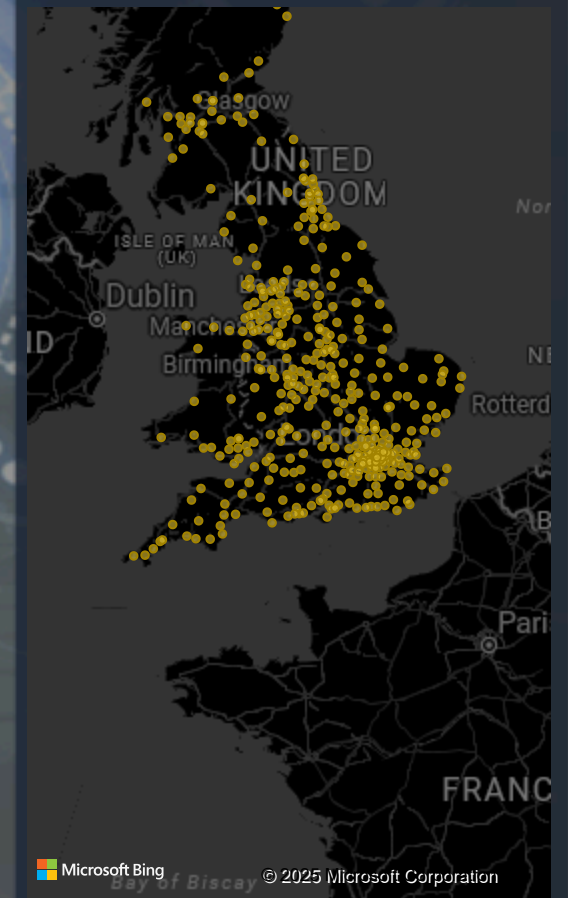
CY Casualties vs PY Casualties Monthly Trend



CY Casualties Urban / Rural



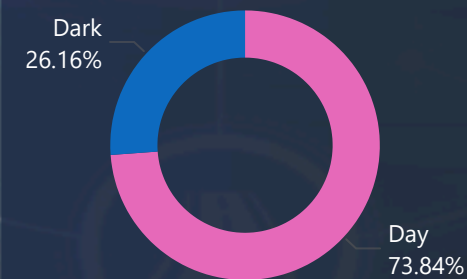
Casualties by Location



Casualties by Road Type



Casualties by Light Conditions



CY Casualties