

Task 1

Overview: Studied the fundamentals of blockchain technology, including peer-to-peer networks, transactions, blocks, consensus mechanisms, and immutability.

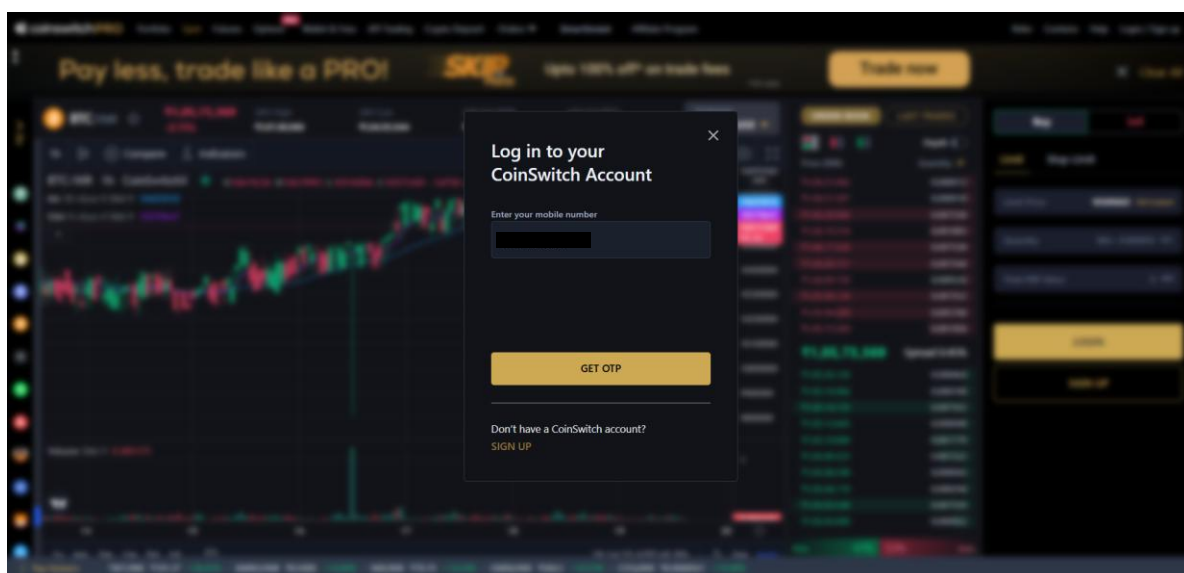
Created a cartoon-style infographic to illustrate each step of the blockchain process — from transaction request, to block creation, validation, and final confirmation.

Steps:

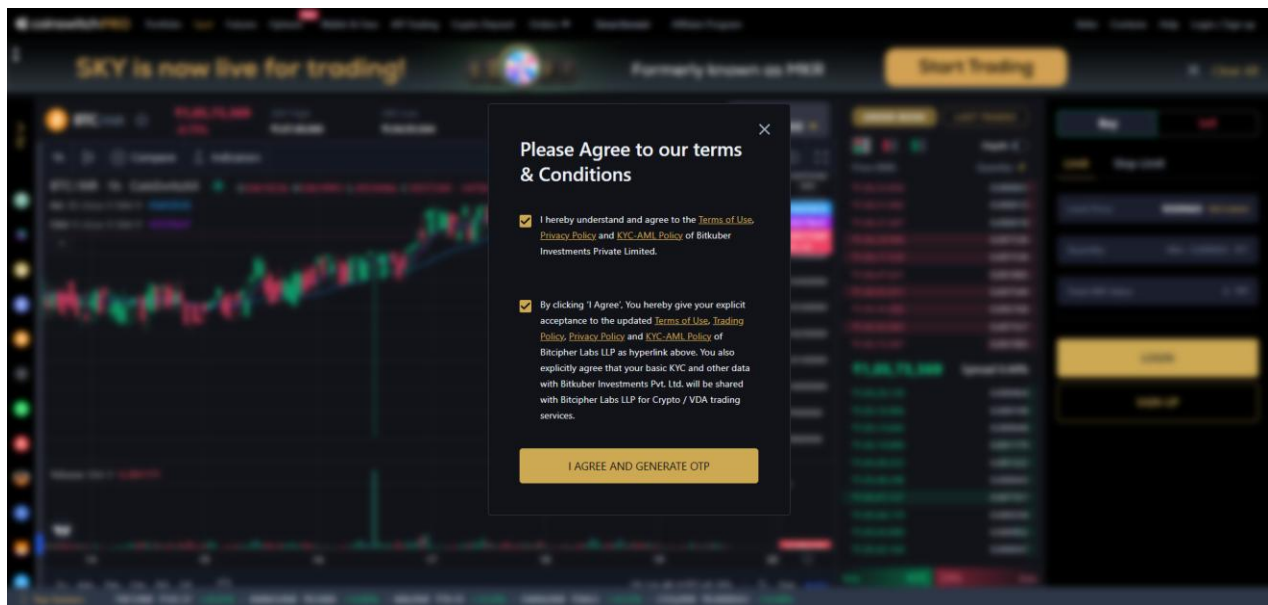
1. Open coinswitchPRO website.



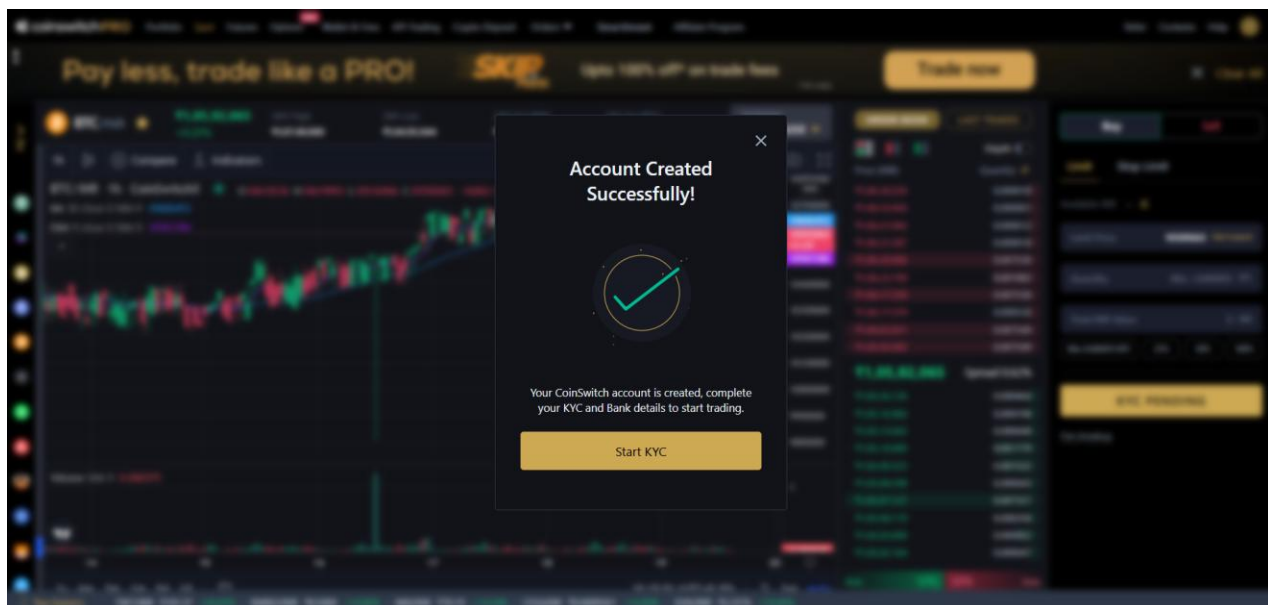
2. If you are visiting for the very first time, signup yourself with coinswitchPRO.
3. Login into CoinswitchPRO account.



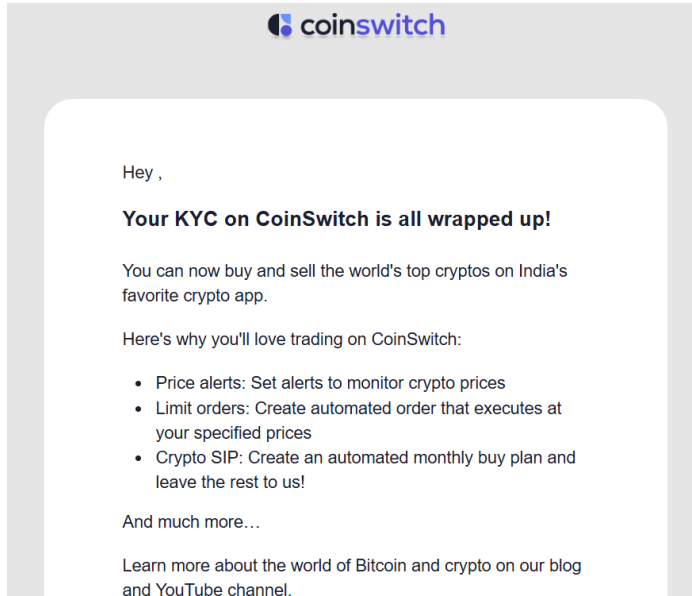
4. Agree to terms and conditions of coinswitchPRO.



5. Successfully created account on coinswitchPRO.



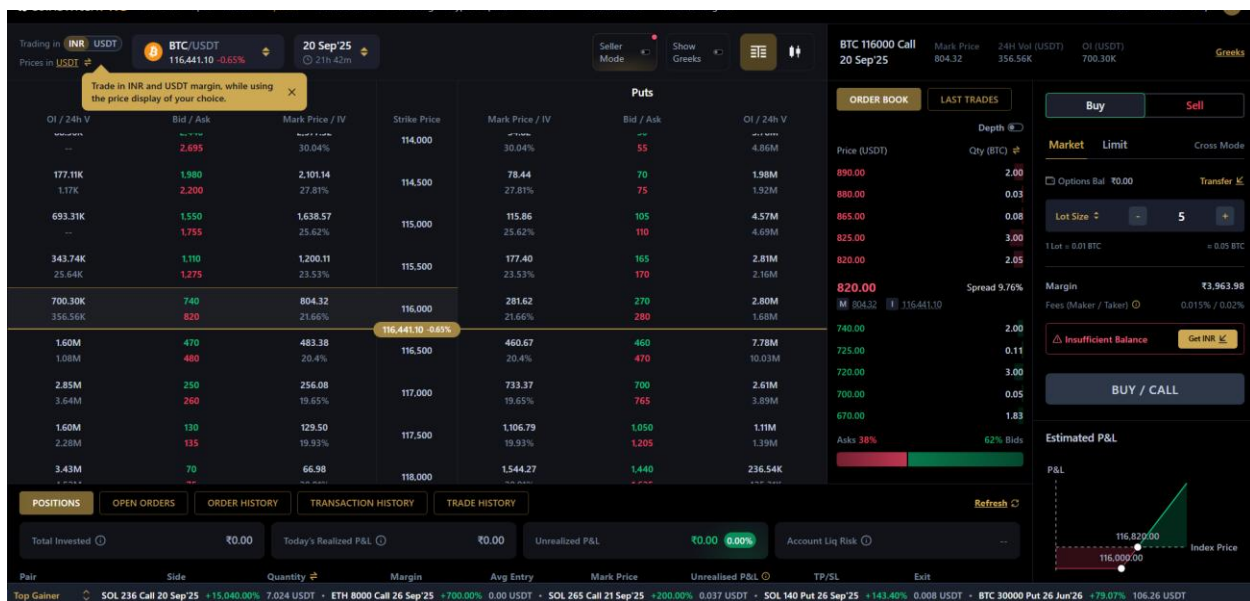
6. Complete your KYC and start trading.



7. Explore wallets tab.

| Spot Wallet | | Spot Fees | Futures Fees | Options Fees |
|--|--|----------------------|--------------------------|-----------------|
| Current Level | | Last 30 Day Volume ② | Total Completed Orders ② | Next Level in ② |
| 1 | | ₹0.00 | 0 | ₹5,00,000.00 |
| Please note: Discounts are refreshed everyday between 12:30 AM and 1:00AM. These discounts will be applicable on all orders made the following day, and not previous orders. The fee is only locked when your order is placed. | | | | |
| Rolling 30 Day Trade Volume | | CoinSwitchX Fees (%) | | |
| | | Maker | Taker | |
| 0 - 5 L | | 0.4 | 0.4 | |
| 5 L - 20 L | | 0.26 | 0.26 | |
| 20 L - 50 L | | 0.24 | 0.24 | |
| 50 L - 5 Cr | | 0.2 | 0.2 | |
| 5 Cr - 20 Cr | | 0.14 | 0.14 | |
| 20 Cr - 50 Cr | | 0.12 | 0.12 | |
| 50 Cr - 100 Cr | | 0.08 | 0.08 | |
| 100 Cr - 300 Cr | | 0.06 | 0.06 | |

8. Explore market chart.



9. Explore trading dashboard for trading.

