



Overall



Vehicle Type



Revenue



Cancellation



Ratings

DATE

01-07-2024



31-07-2024



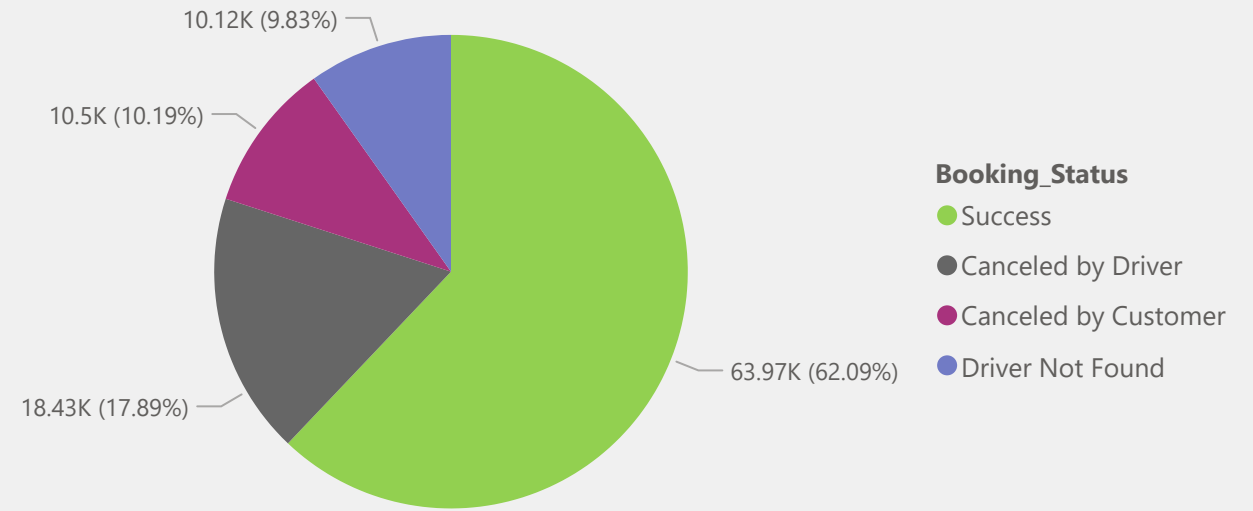
TOTAL BOOKINGS

103024

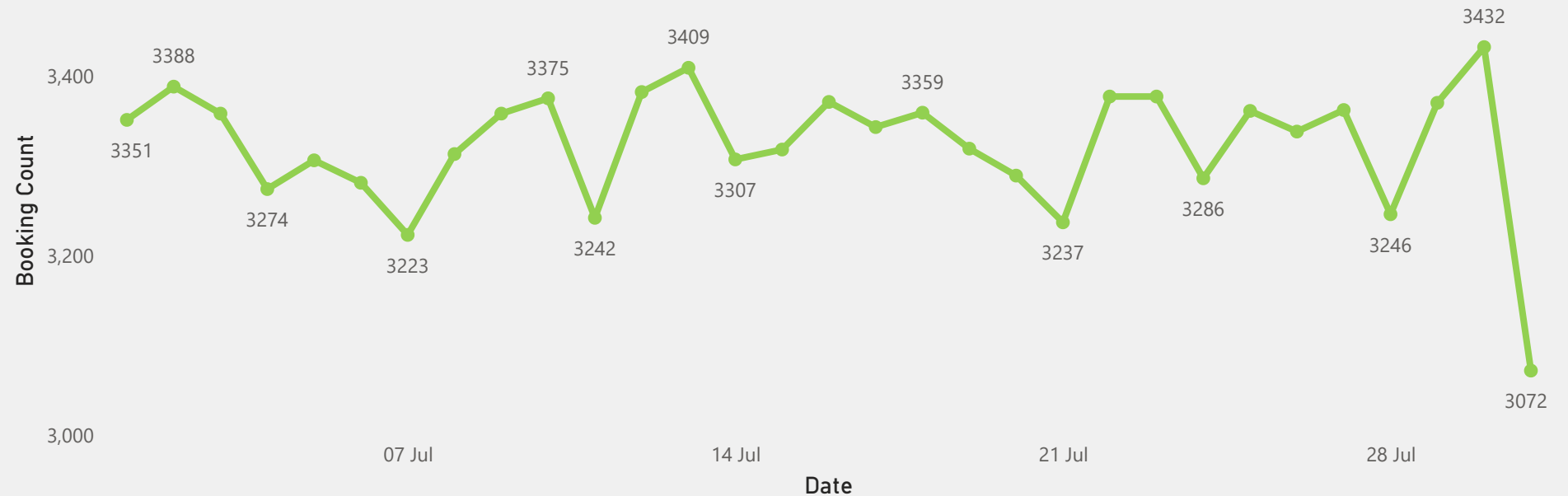
TOTAL BOOKING VALUE

35080467

Booking Status Breakdown



Ride Volume Over Time





OLA



Overall



Vehicle Type



Revenue



Cancellation



Ratings

01-07-2024



31-07-2024



Vehicle Type	Total Booking Value	Success Booking Value	Avg. Distance Travelled	Total Distance Travelled
 Prime Sedan	8.30M	5.22M	25.01	235K
 Prime SUV	7.93M	4.88M	24.88	224K
 Prime Plus	8.05M	5.02M	25.03	1M
 Mini	7.99M	4.89M	24.98	226K
 Auto	8.09M	5.05M	10.04	92K
 Bike	7.99M	10.20M	24.93	228K
 E-Bike	8.18M	5.05M	25.15	231K



Overall



Vehicle Type



Revenue

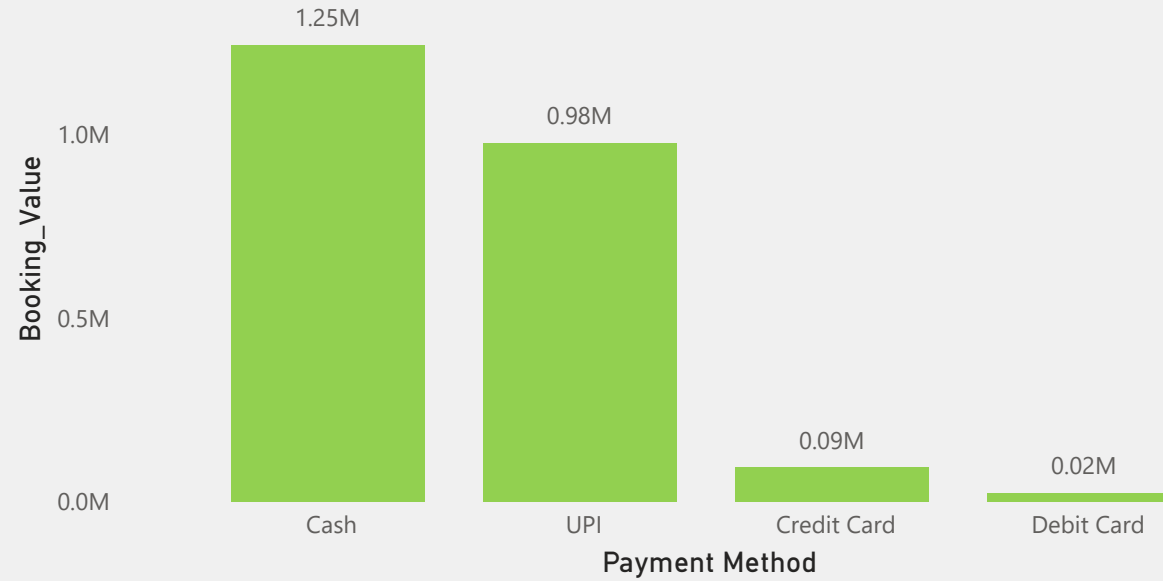


Cancellation



Ratings

Revenue by Payment Method



DATE

01-07-2024



02-07-2024



Top 5 Customers

Customer_ID	Sum of Booking_Value
CID150442	2993
CID206822	2984
CID219102	3537
CID350951	2985
CID408446	2983
Total	15482

Revenue by Payment Method





Overall



Vehicle Type



Revenue



Cancellation



Ratings

DATE

01-07-2024



31-07-2024



TOTAL BOOKINGS

56534614

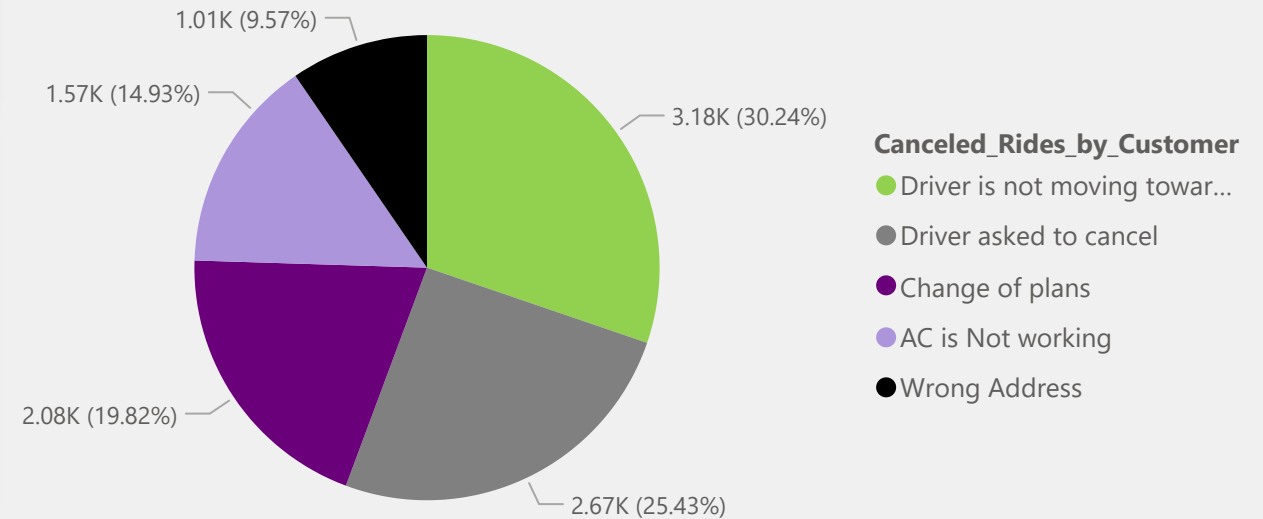
SUCCEEDED BOOKINGS

63967

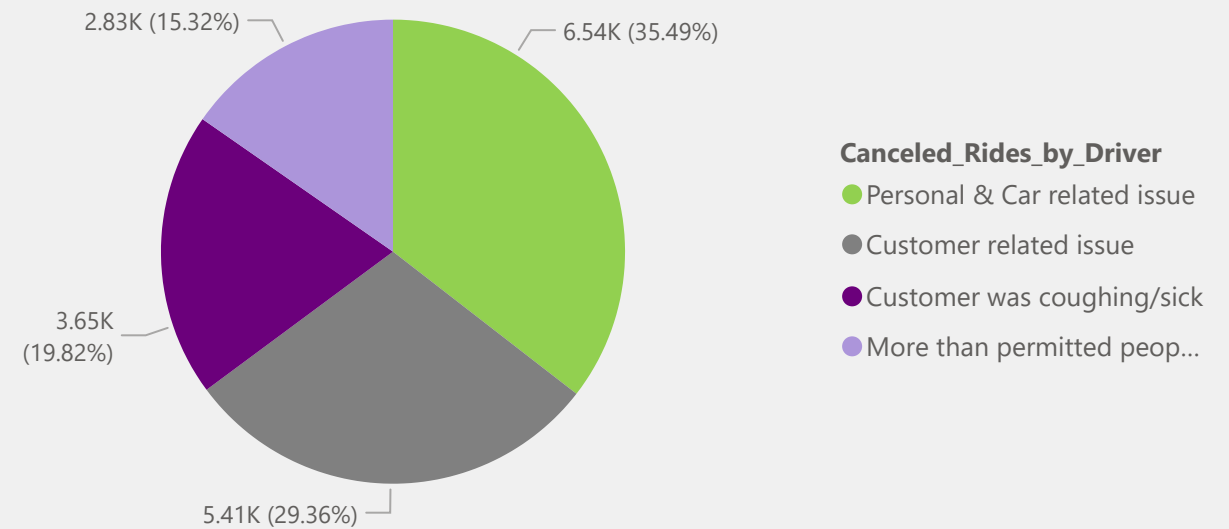
CANCELLED BOOKINGS

28933

Cancelled Rides by Customers



Cancelled Rides by Drivers





Overall



Vehicle Type



Revenue



Cancellation



Ratings

Prime Sedan	Prime SUV	Prime Plus	Mini	Auto	Bike	E-Bike
4.00	4.00	4.01	4.00	4.00	3.99	3.99

Prime Sedan	Prime SUV	Prime Plus	Mini	Auto	Bike	E-Bike
3.99	4.01	4.00	3.99	4.00	3.98	4.01