

BANK LOAN REPORT | SUMMARY



SUMMARY

OVERVIEW

DETAILS

Purpose
All

Grade
All

Verification Status
All

Total Loan Applications

38.6K

MTD
4.3K

MoM
6.9%

Total Funded Amount

\$435.8M

MTD
\$54.0M

MoM
13.0%

Total Amount Received

\$473.1M

MTD
\$58.1M

MoM
15.8%

Avg Interest Rate

12.0%

MTD
12.4%

MoM
3.5%

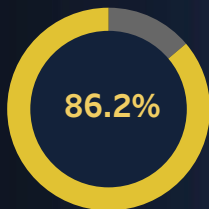
Avg DTI

13.3%

MTD
13.7%

MoM
2.7%

GOOD LOAN ISSUED



Good Loan Applications

33.2K

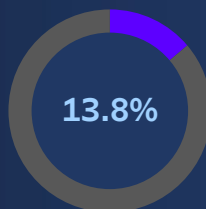
Good Loan Funded Amount

\$370.2M

Good Loan Amount Received

\$435.8M

BAD LOAN ISSUED



Bad Loan Applications

5.3K

Bad Loan Funded Amount

\$65.5M

Bad Loan Amount Received

\$37.3M

LOAN STATUS

Loan Status	Total Amount Received	Total Funded Amount	Total Loan Applications	MTD Total Funded Amount	MTD Total Amount Received	Avg Interest Rate	Avg DTI
Charged Off	\$37.3M	\$65.5M	5,333	\$8.7M	\$5.3M	13.88%	14.00%
Current	\$24.2M	\$18.9M	1,098	\$3.9M	\$4.9M	15.10%	14.72%
Fully Paid	\$411.6M	\$351.4M	32,145	\$41.3M	\$47.8M	11.64%	13.17%
Grand Total	\$473.1M	\$435.8M	38,576	\$54.0M	\$58.1M	12.05%	13.33%

BANK LOAN REPORT | OVERVIEW



Total Loan Applications

38.6K

MTD
4.3K

MoM
6.9%

Total Funded Amount

\$435.8M

MTD
\$54.0M

MoM
13.0%

Total Amount Received

\$473.1M

MTD
\$58.1M

MoM
15.8%

Avg Interest Rate

12.0%

MTD
12.4%

MoM
3.5%

Avg DTI

13.3%

MTD
13.7%

MoM
2.7%

SUMMARY

OVERVIEW

DETAILS

Select Measure
Total Amount Received

Purpose
All

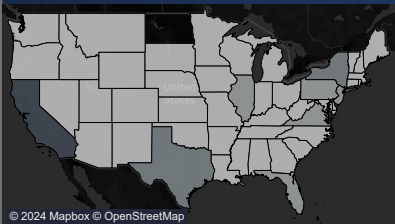
Grade
All

Verification Status
All

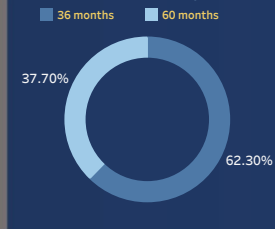
Total Amount Received by Month



Total Amount Received by State




Total Amount Received by Term



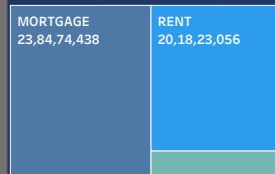
Total Amount Received by Employee Length



Total Amount Received by Purpose



Total Amount Received by Home Ownership



BANK LOAN REPORT | DETAILS



Total Loan Applications

38.6K

MTD

4.3K

MoM

6.9%

Total Funded Amount

\$435.8M

MTD

\$54.0M

MoM

13.0%

Total Amount Received

\$473.1M

MTD

\$58.1M

MoM

15.8%

Avg Interest Rate

12.0%

MTD

12.4%

MoM

3.5%

Avg DTI

13.3%

MTD

13.7%

MoM

2.7%

SUMMARY

OVERVIEW

DETAILS

Select Measure

Total Amount Received

Purpose

All

Grade

All

Verification Status

All

Id	Purpose	Home Ownership	Grade	Sub Grade	Issue Date	Loan Amount	Int Rate	Installment	Total Payment
1077501	credit card	RENT	B	B2	11-12-2021	5,000	0	163	5,863
1077430	car	RENT	C	C4	11-02-2021	2,500	0	60	1,009
1077175	small business	RENT	C	C5	11-12-2021	2,400	0	84	3,006
1076863	other	RENT	C	C1	11-12-2021	10,000	0	339	12,232
1075358	other	RENT	B	B5	11-12-2021	3,000	0	68	3,513
1075269	wedding	RENT	A	A4	11-12-2021	5,000	0	156	5,632
1072053	car	RENT	E	E1	01-01-2021	3,000	0	109	3,939
1071795	small business	OWN	F	F2	11-12-2021	5,600	0	152	646
1071570	other	RENT	B	B5	11-12-2021	5,375	0	121	1,476
1070078	Debt consolidation	OWN	C	C3	11-12-2021	6,500	0	153	7,678
1069971	major purchase	MORTGAGE	A	A1	11-12-2021	3,600	0	110	3,785
1069908	Debt consolidation	OWN	B	B5	11-12-2021	12,000	0	403	13,948
1069866	credit card	RENT	B	B1	11-12-2021	3,000	0	97	3,480
1069799	Debt consolidation	MORTGAGE	B	B3	11-12-2021	4,000	0	132	4,486
1069759	Debt consolidation	RENT	D	D1	11-12-2021	1,000	0	35	1,271
1069742	Debt consolidation	RENT	A	A1	11-12-2021	9,200	0	280	9,460
1069740	Debt consolidation	RENT	C	C4	11-12-2021	20,250	0	485	27,679
1069710	credit card	OWN	B	B3	11-12-2021	10,000	0	331	11,907
1069700	Debt consolidation	RENT	B	B3	11-12-2021	10,000	0	331	11,541
1069697	credit card	MORTGAGE	B	B1	11-12-2021	15,000	0	483	15,824
1069657	other	RENT	D	D2	11-12-2021	5,000	0	124	1,609