

credit card transaction report

Revenue
57M

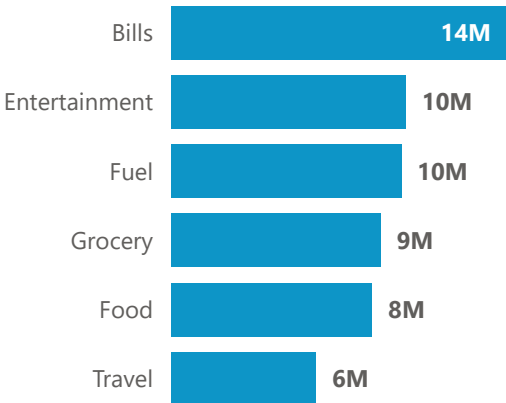
Amount
45.5M

total interest
7.98M

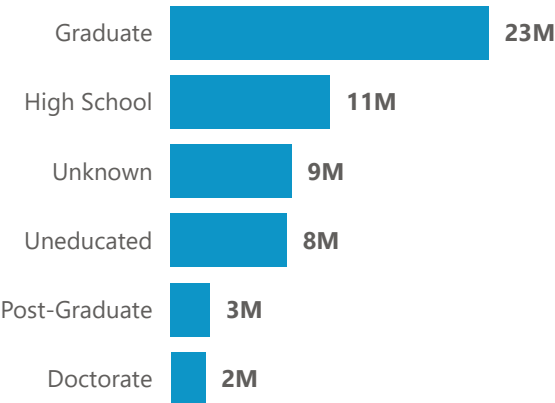
count
667.2K

card_category	Sum of Revenue	Sum of total_trans_amt	Sum of interest_earned
Blue	47188612	37840749	6614173
Silver	5659109	4647596	821923
Gold	2533682	2091362	384755
Platinum	1135608	953314	161629
Total	56517011	45533021	7982480

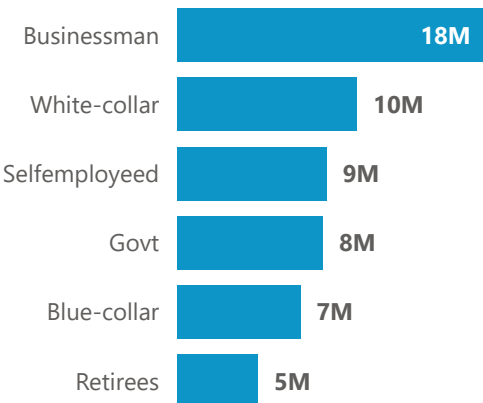
Revenue by expenditure type



Revenue by education level



Revenue by customer job



Q4

Q3

Q2

Q1

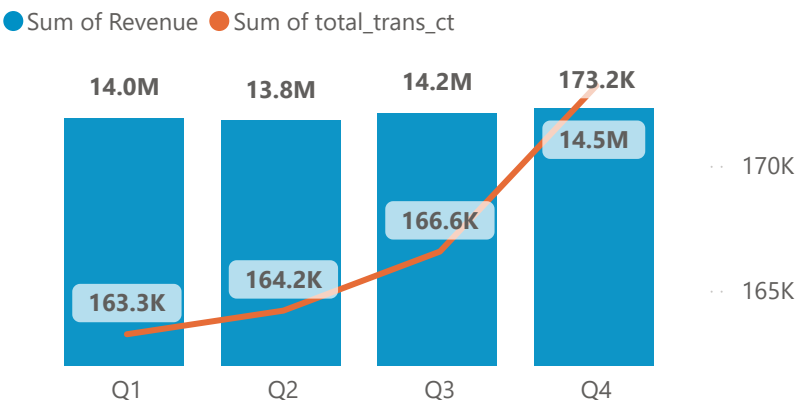
Gold

Silver

Blue

Platinum

Qtr Revenue and total trans count



week_start_date

All

Low

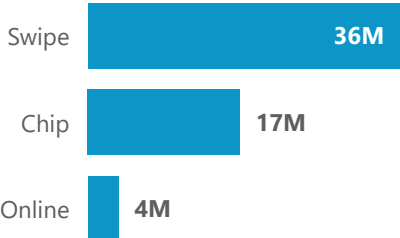
Med

High

F

M

Revenue by chip



Revenue by card category

