

Flight Reservation System Dashboard

500
Count of airline_id

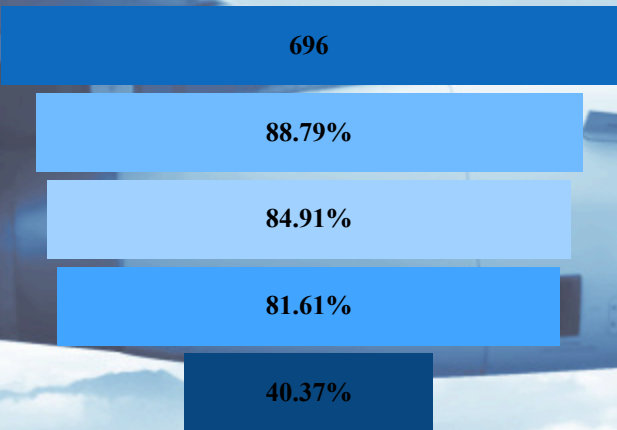
Sum of amount by airport_id_dest
529K



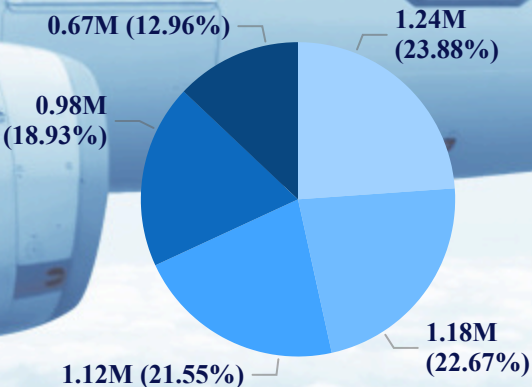
5.20M

Sum of amount

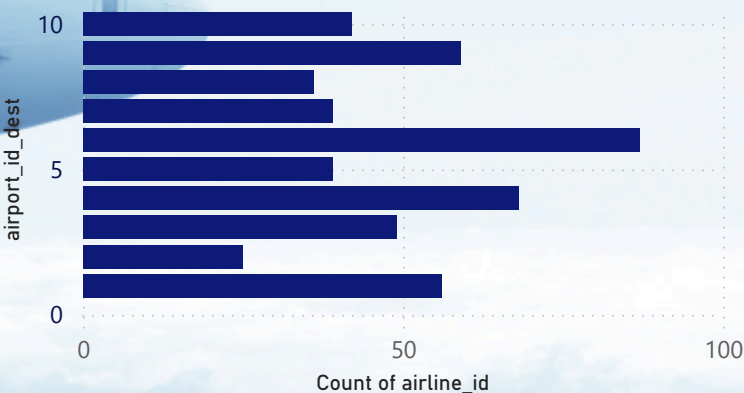
Sum of airport_id_dest by country



Sum of amount by country



Count of airline_id by airport_id_dest



2754

Sum of airport_id_dest

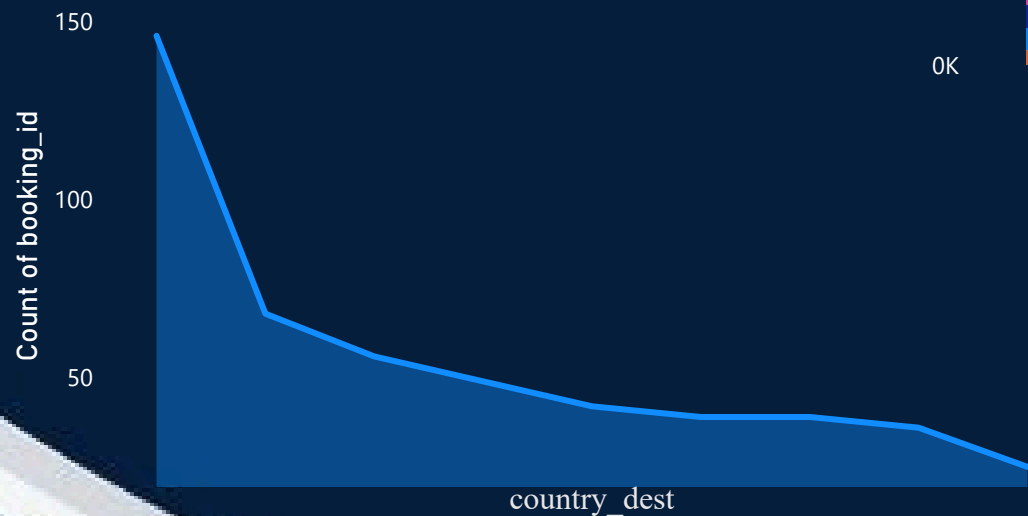
Country

- ☐ Ethiopia
- ☐ French Southern Territ...
- ☐ Montserrat
- ☐ South Georgia and the...
- ☐ Svalbard & Jan Maye...

airport_id_source	Ethiopia	French Southern Territories	Montserrat	South Georgia and the South Sandwich Islands	Svalbard & Jan Mayen Islands	Total
1	56,606.34	3,21,528.24	99,569.93		84,758.27	5,62,462.78
2	1,26,846.13	41,773.32	81,141.16	71,174.90	1,49,077.54	4,70,013.05
3		46,758.96	3,13,044.46	2,60,429.32	78,083.69	6,98,316.43
4	36,460.62	93,814.64	72,917.65	61,519.81	55,176.76	3,19,889.48
5	36,942.02	1,19,789.73	74,992.05	83,596.80		3,15,320.60
6	69,910.45	91,906.69	2,36,071.30	2,14,151.89		6,12,040.33
7	30,723.36	1,06,171.51	1,11,552.54	1,03,041.06		3,51,488.47
8	2,98,989.28	21,262.05	69,721.61	27,788.88	83,998.92	5,01,760.74
9	35,316.45	1,40,556.54	49,874.42	2,60,658.91	2,22,600.37	7,09,006.69
10	2,92,014.24	1,36,636.69	1,32,382.37	95,706.53		6,56,739.83
Total	9,83,808.89	11,20,198.37	12,41,267.49	11,78,068.10	6,73,695.55	51,97,038.40



Count of booking_id by country_dest



Flight Booking Analysis



76K

Sum of passenger_id

27K

Sum of flight_id


125K

Sum of booking_id

Sum of passenger_id by name_dest and name



Sum of booking_id and Average of amount by flight_id and gender





Status

☐ Cancelled

☐ Confirmed

Count of payment_id by name



Sum of price and Sum of total_seats by seat_no

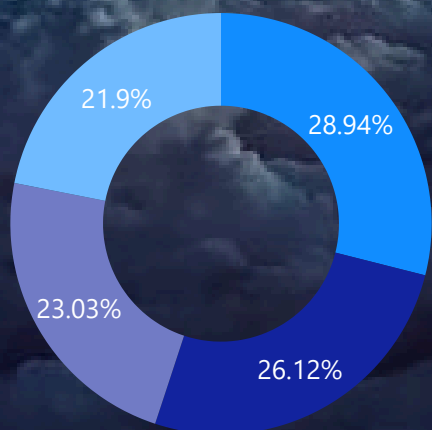
11.5K✓
(+3696.09%)

Sum of total_seats by airport_id and status

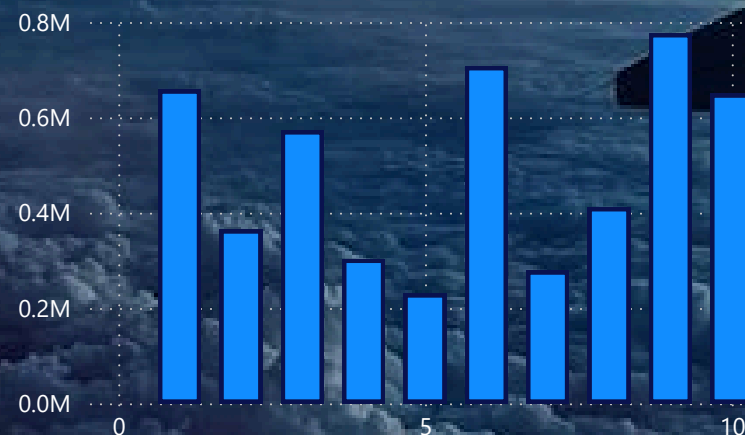


Flight Ticket: Price and Payment Analysis

Sum of total_seats by payment_method



Sum of price by source_airport_id



Status



500

Count of ticket_id

4.9M

Sum of price

94K

Sum of total_seats

2.8K

Sum of source_airport_id