

# Super Store Sales Dashboard

Select all

Central

East

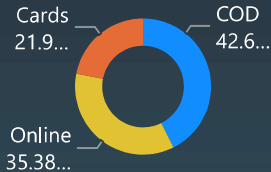
South

West

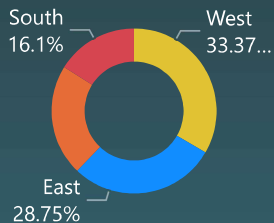
## Sales by Segment



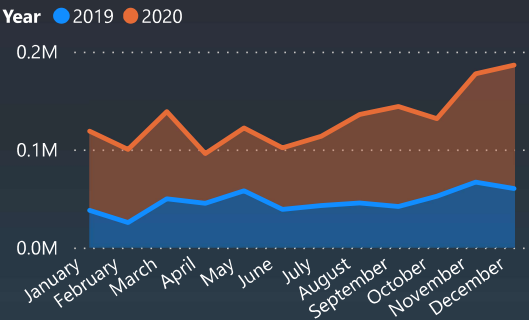
## Sales by Payment Mode



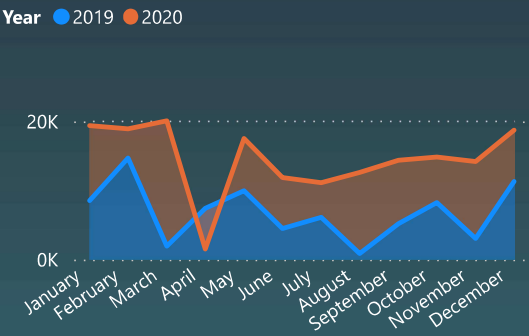
## Sales by Region



## Mnthly Sales By Year 2019-20



## Mnthly Profit By Year 2019-20



## Orders

5.9K

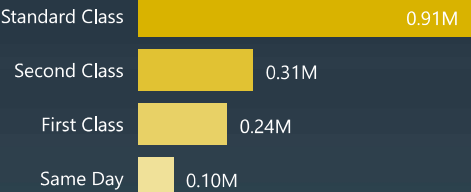
## Sales

1.6M

## Profit

175.3K

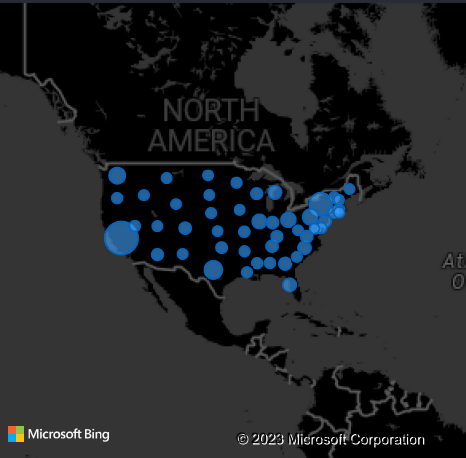
## Sales by Ship Mode



## Sales by Category



## Sales and Profit by State



## Sales by Sub-Category

